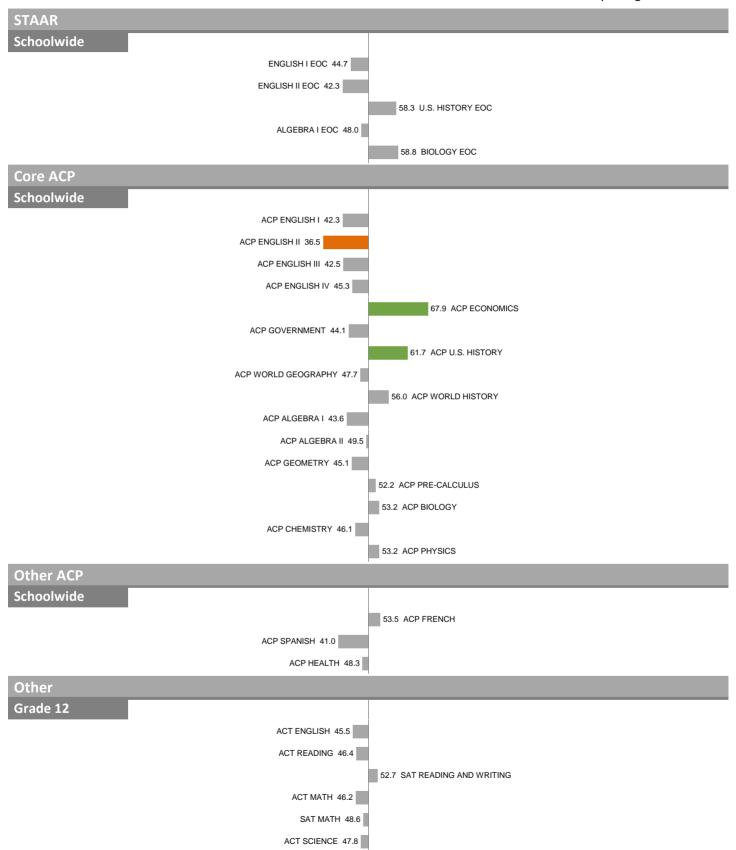
1-BRYAN ADAMS HIGH SCHOOL

Overall SEI: 48.8

State accountability rating: Met Standard



1-BRYAN ADAMS HIGH SCHOOL

Overall SEI: 48.8

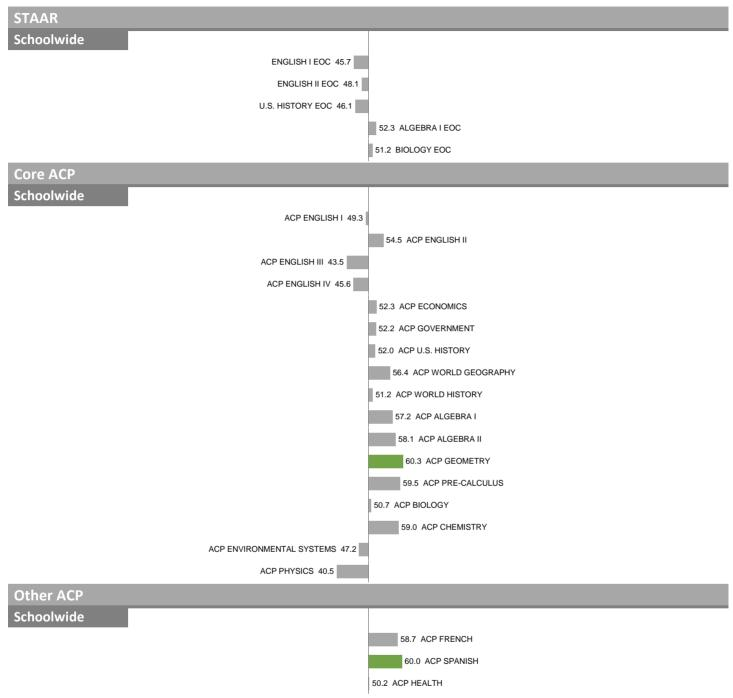
State accountability rating: Met Standard

| Other | | |
|------------|----------------------------|------------------------|
| Schoolwide | | |
| | PSAT CRITICAL READING 46.8 | |
| | PSAT WRITING 47.2 | |
| | PSAT MATH 45.0 | |
| | | 54.9 PRE-AP ENROLLMENT |
| | AP ENROLLMENT 43.3 | |
| | | 58.1 AP AVERAGE SCORE |

2-W.H. ADAMSON HIGH SCHOOL

Overall SEI: 50.8

State accountability rating: Met Standard



2-W.H. ADAMSON HIGH SCHOOL


Overall SEI: 50.8

State accountability rating: Met Standard

| Other | | |
|------------|------------------------------|------------------------|
| Grade 12 | | |
| | ACT ENGLISH 46.4 | |
| | | 51.4 ACT READING |
| | SAT READING AND WRITING 45.6 | |
| | ACT MATH 49.7 | |
| | SAT MATH 45.8 | |
| | | 51.3 ACT SCIENCE |
| Schoolwide | | |
| | PSAT CRITICAL READING 44.8 | |
| | PSAT WRITING 41.6 | |
| | PSAT MATH 49.1 | |
| | | 50.2 PRE-AP ENROLLMENT |
| | | 50.6 AP ENROLLMENT |
| | | 72.2 AP AVERAGE SCORE |

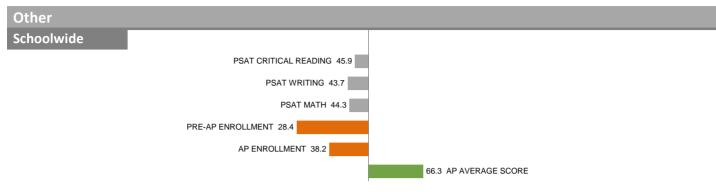
3-A. MACEO SMITH NEW TECH HIGH SCHOOL AT B.F. DARRELL

Overall SEI: 46.4 State accountability rating: Met Standard



3–A. MACEO SMITH NEW TECH HIGH SCHOOL AT B.F. DARRELL

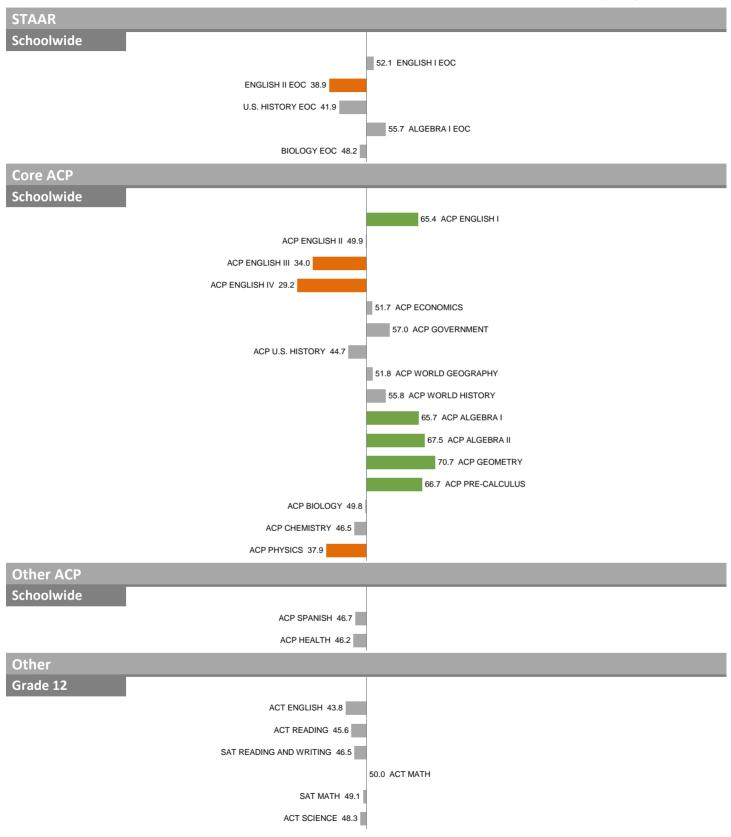
Overall SEI: 46.4 State accountability rating: Met Standard



5-MOISES E. MOLINA HIGH SCHOOL

Overall SEI: 49.9

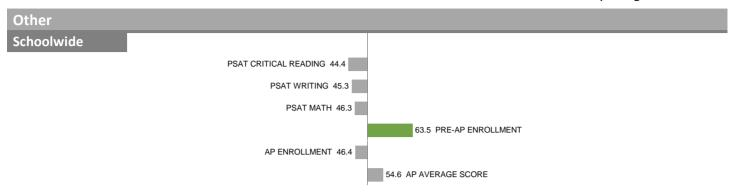
State accountability rating: Met Standard



5-MOISES E. MOLINA HIGH SCHOOL

Overall SEI: 49.9

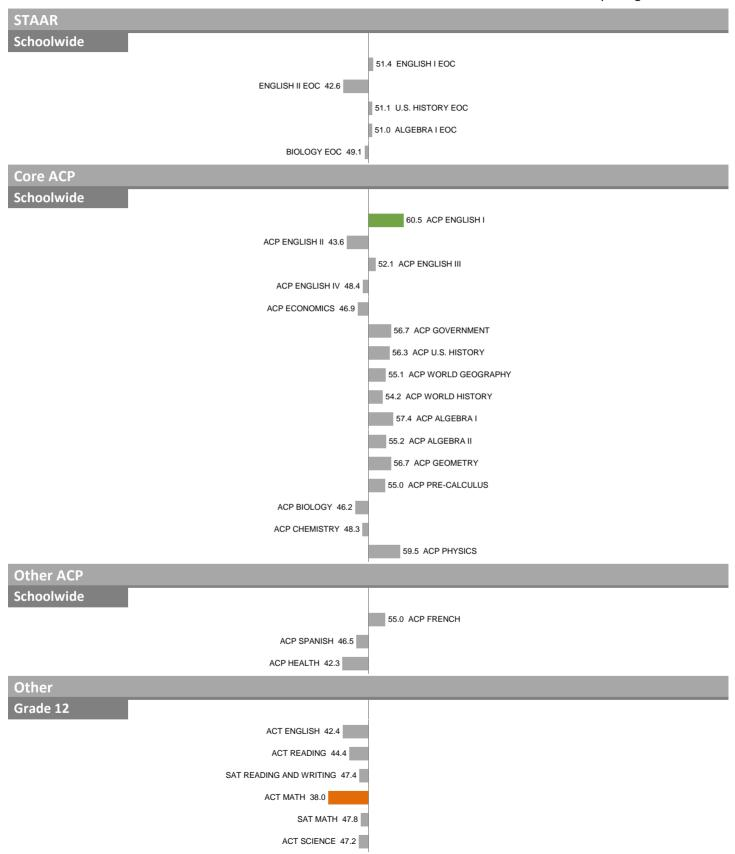
State accountability rating: Met Standard



6-HILLCREST HIGH SCHOOL

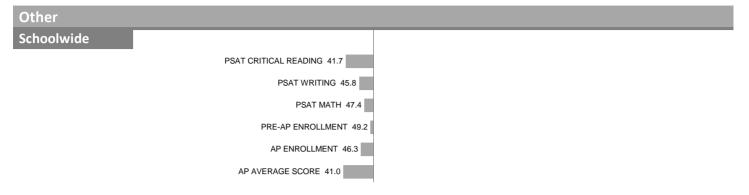
Overall SEI: 49.7

State accountability rating: Met Standard



Overall SEI: 49.7 State accountability rating: Met Standard

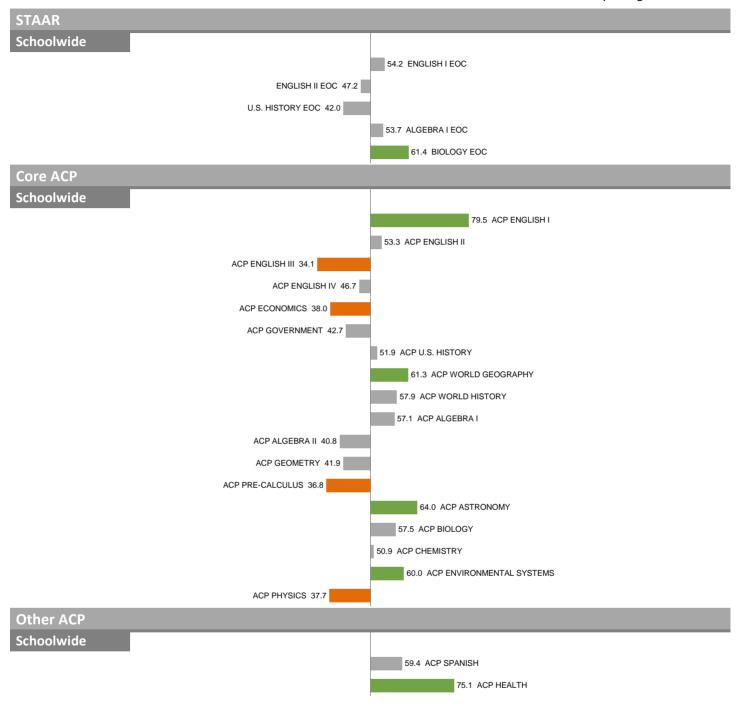
6-HILLCREST HIGH SCHOOL



7-THOMAS JEFFERSON HIGH SCHOOL

Overall SEI: 51.4

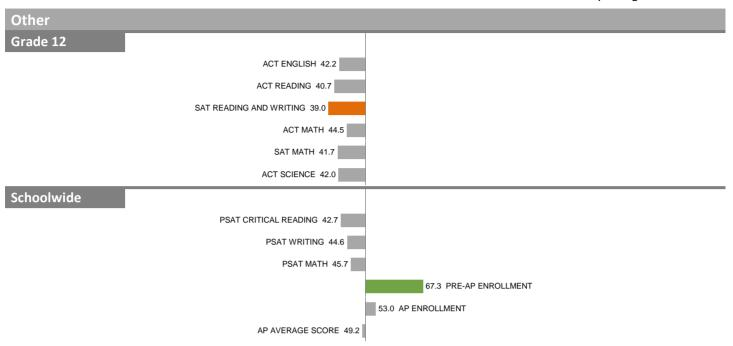
State accountability rating: Met Standard



7–THOMAS JEFFERSON HIGH SCHOOL

Overall SEI: 51.4

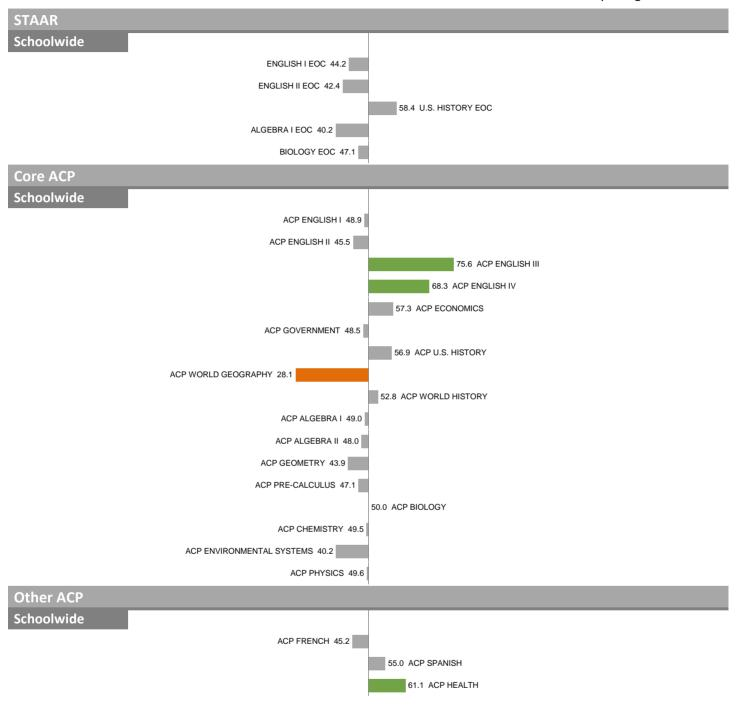
State accountability rating: Met Standard



8–JUSTIN F. KIMBALL HIGH SCHOOL

Overall SEI: 48.0

State accountability rating: Met Standard



8–JUSTIN F. KIMBALL HIGH SCHOOL

Overall SEI: 48.0

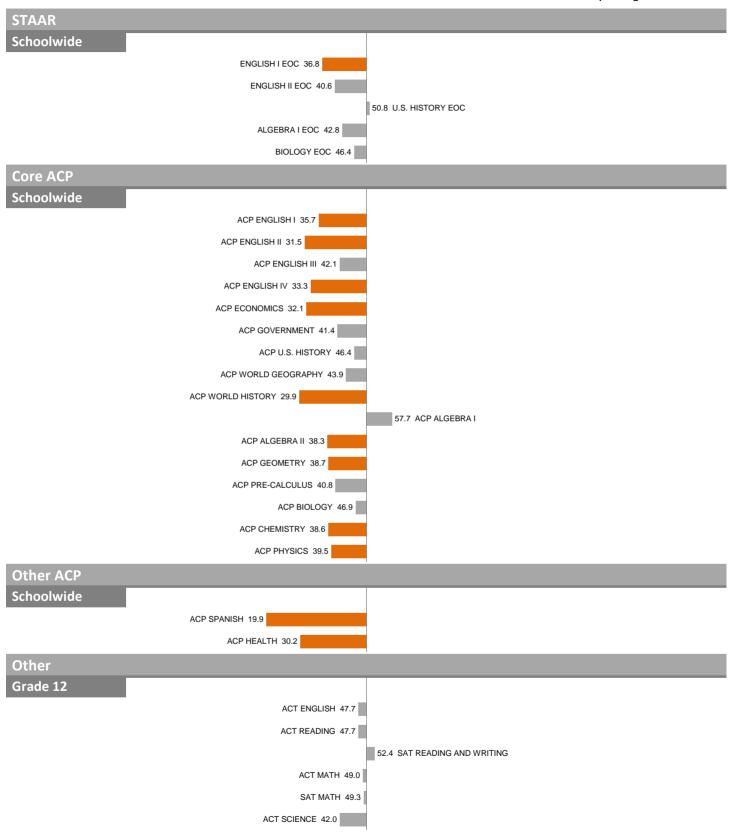
State accountability rating: Met Standard

| Other | | |
|------------|------------------------------|--|
| Grade 12 | | |
| | ACT ENGLISH 42.9 | |
| | ACT READING 40.3 | |
| | SAT READING AND WRITING 44.9 | |
| | ACT MATH 44.3 | |
| | SAT MATH 44.7 | |
| | ACT SCIENCE 46.0 | |
| Schoolwide | | |
| | PSAT CRITICAL READING 47.0 | |
| | PSAT WRITING 45.8 | |
| | PSAT MATH 42.8 | |
| | PRE-AP ENROLLMENT 39.2 | |
| | AP ENROLLMENT 45.3 | |
| | AP AVERAGE SCORE 41.5 | |

9-LINCOLN HIGH SCHOOL

Overall SEI: 40.9

State accountability rating: Met Standard

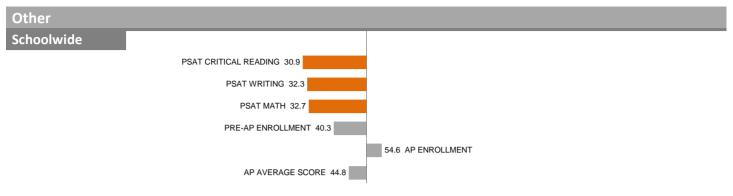




9-LINCOLN HIGH SCHOOL

Overall SEI: 40.9

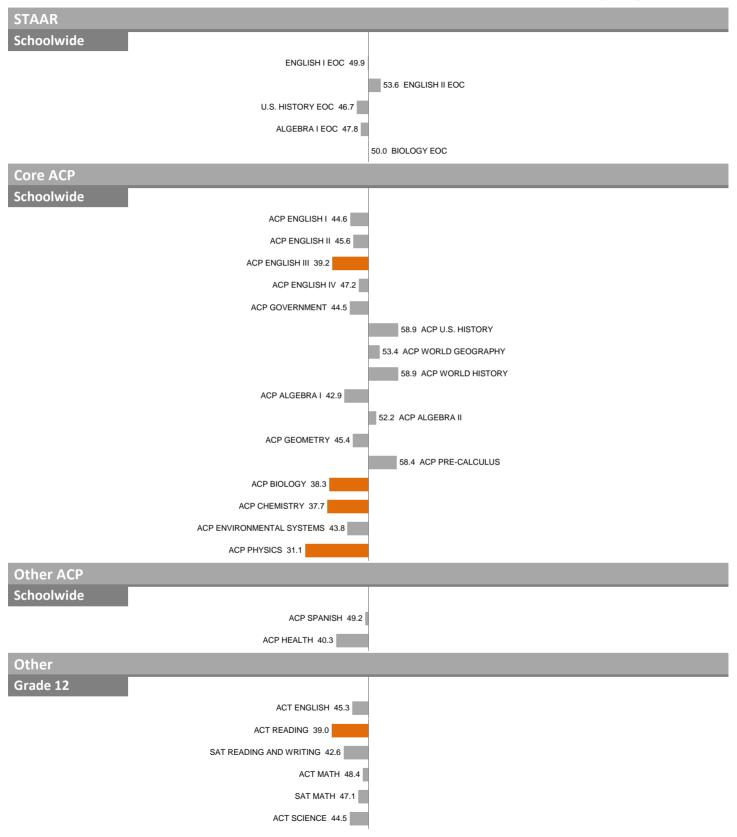
State accountability rating: Met Standard



12–L.G. PINKSTON HIGH SCHOOL

Overall SEI: 47.9

State accountability rating: Met Standard



12–L.G. PINKSTON HIGH SCHOOL

Overall SEI: 47.9

State accountability rating: Met Standard

| Other | | |
|------------|----------------------------|------------------------|
| Schoolwide | | |
| | PSAT CRITICAL READING 41.5 | |
| | PSAT WRITING 42.3 | |
| | PSAT MATH 47.1 | |
| | | 52.6 PRE-AP ENROLLMENT |
| | | 56.9 AP ENROLLMENT |
| | AP AVERAGE SCORE 47.5 | |

13–FRANKLIN D. ROOSEVELT HIGH SCHOOL

Overall SEI: 41.9

State accountability rating: Met Standard

| STAAR | | |
|------------|--------------------------------|------------------------------|
| Schoolwide | | |
| | ENGLISH EOC 35.7 | |
| | ENGLISH II EOC 44.6 | |
| | U.S. HISTORY EOC 32.8 | |
| | ALGEBRA I EOC 40.3 | |
| | BIOLOGY EOC 31.2 | |
| Core ACP | | |
| Schoolwide | | |
| | ACP ENGLISH I 38.4 | |
| | ACP ENGLISH II 42.9 | |
| | ACP ENGLISH III 46.3 | |
| | ACP ENGLISH IV 45.7 | |
| | ACP ECONOMICS 41.9 | |
| | ACP GOVERNMENT 43.9 | |
| | ACP U.S. HISTORY 37.1 | |
| | ACP WORLD GEOGRAPHY 19.0 | |
| | ACP WORLD HISTORY 41.8 | |
| | ACP ALGEBRA I 40.6 | |
| | ACP ALGEBRA II 42.5 | |
| | ACP GEOMETRY 39.4 | |
| | ACP PRE-CALCULUS 43.3 | |
| | ACP BIOLOGY 22.7 | |
| | ACP CHEMISTRY 43.5 | |
| | ACP ENVIRONMENTAL SYSTEMS 46.8 | |
| | ACP PHYSICS 40.0 | |
| Other ACP | | |
| Schoolwide | | |
| | | 55.0 ACP SPANISH |
| | ACP HEALTH 48.3 | |
| Other | | |
| Grade 12 | | |
| | | 51.0 ACT ENGLISH |
| | | 55.7 ACT READING |
| | | 55.0 SAT READING AND WRITING |
| | | 50.9 ACT MATH |
| | | 50.7 SAT MATH |
| | | 52.7 ACT SCIENCE |

13-FRANKLIN D. ROOSEVELT HIGH SCHOOL

Overall SEI: 41.9

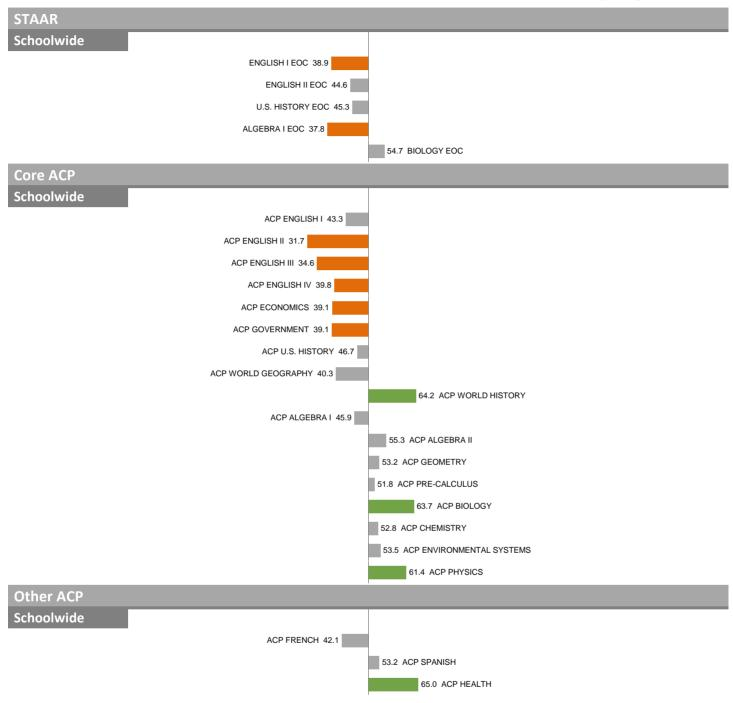
State accountability rating: Met Standard

| Other | | |
|------------|----------------------------|------------------------|
| Schoolwide | | |
| | PSAT CRITICAL READING 44.5 | |
| | PSAT WRITING 44.0 | |
| | PSAT MATH 44.2 | |
| | | 53.1 PRE-AP ENROLLMENT |
| | | 75.3 AP ENROLLMENT |
| | AP AVERAGE SCORE 38.9 | |

14-W.W. SAMUELL HIGH SCHOOL

Overall SEI: 45.7

State accountability rating: Met Standard



Overall SEI: 45.7

State accountability rating: Met Standard

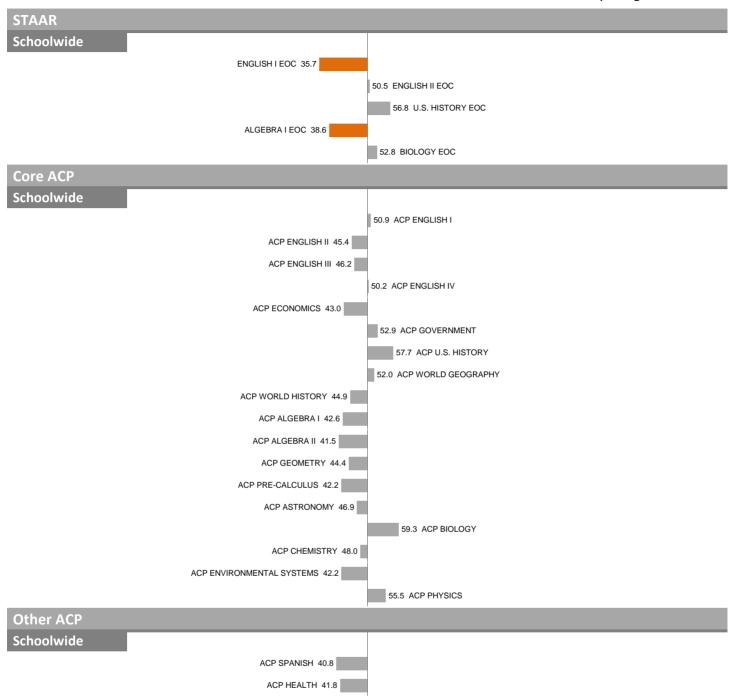
14-W.W. SAMUELL HIGH SCHOOL

| Other | | |
|------------|------------------------------|--|
| Grade 12 | | |
| | ACT ENGLISH 44.0 | |
| | ACT READING 39.8 | |
| | SAT READING AND WRITING 40.1 | |
| | ACT MATH 45.8 | |
| | SAT MATH 44.3 | |
| | ACT SCIENCE 44.3 | |
| Schoolwide | | |
| | PSAT CRITICAL READING 40.5 | |
| | PSAT WRITING 40.5 | |
| | PSAT MATH 45.5 | |
| | PRE-AP ENROLLMENT 48.7 | |
| | AP ENROLLMENT 40.5 | |
| | AP AVERAGE SCORE 45.3 | |

15–SEAGOVILLE HIGH SCHOOL

Overall SEI: 46.7

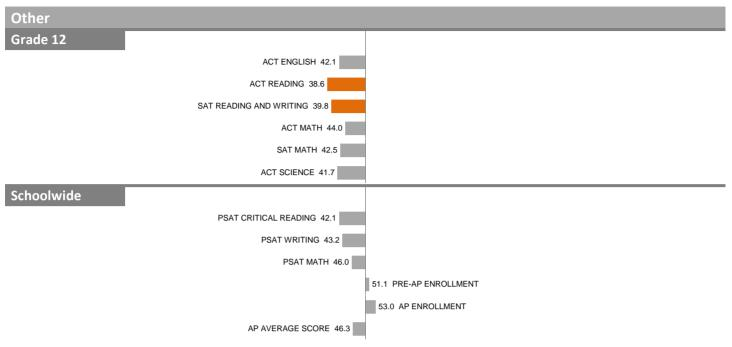
State accountability rating: Met Standard



15–SEAGOVILLE HIGH SCHOOL

Overall SEI: 46.7

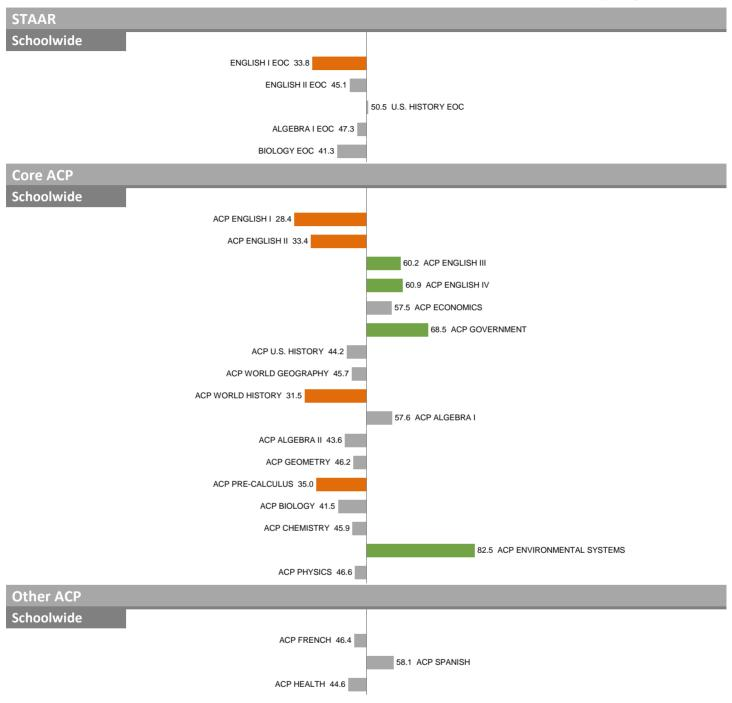
State accountability rating: Met Standard



16–SOUTH OAK CLIFF HIGH SCHOOL

Overall SEI: 44.0

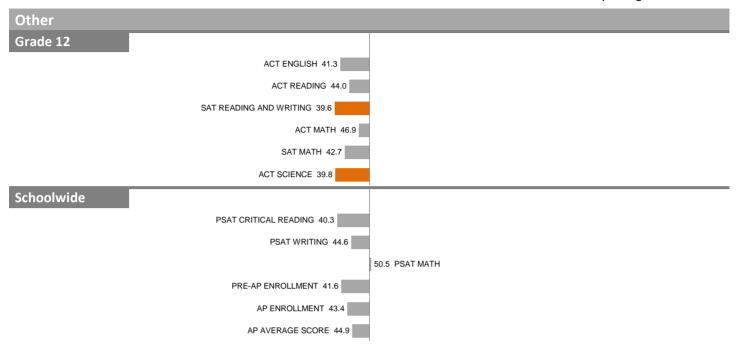
State accountability rating: Met Standard



Overall SEI: 44.0

State accountability rating: Met Standard


16–SOUTH OAK CLIFF HIGH SCHOOL



17–H. GRADY SPRUCE HIGH SCHOOL

Overall SEI: 47.1

State accountability rating: Met Standard



17–H. GRADY SPRUCE HIGH SCHOOL

Overall SEI: 47.1

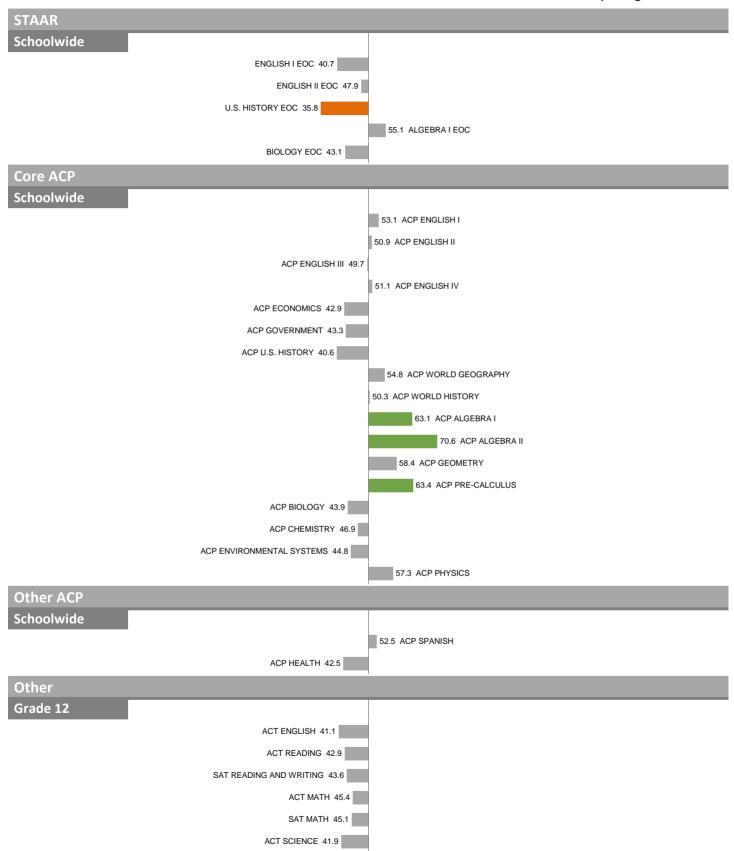
State accountability rating: Met Standard

| Other | | |
|------------|------------------------------|--|
| Grade 12 | | |
| | ACT ENGLISH 45.3 | |
| | ACT READING 48.6 | |
| | SAT READING AND WRITING 46.0 | |
| | ACT MATH 49.1 | |
| | SAT MATH 46.3 | |
| | ACT SCIENCE 49.0 | |
| Schoolwide | | |
| | PSAT CRITICAL READING 45.1 | |
| | PSAT WRITING 42.7 | |
| | PSAT MATH 46.2 | |
| | PRE-AP ENROLLMENT 37.6 | |
| | AP ENROLLMENT 44.7 | |
| | AP AVERAGE SCORE 41.9 | |

18–SUNSET HIGH SCHOOL

Overall SEI: 48.4


State accountability rating: Met Standard



Overall SEI: 48.4

State accountability rating: Met Standard


18–SUNSET HIGH SCHOOL



21–W.T. WHITE HIGH SCHOOL

Overall SEI: 46.0

State accountability rating: Met Standard



21–W.T. WHITE HIGH SCHOOL

Overall SEI: 46.0

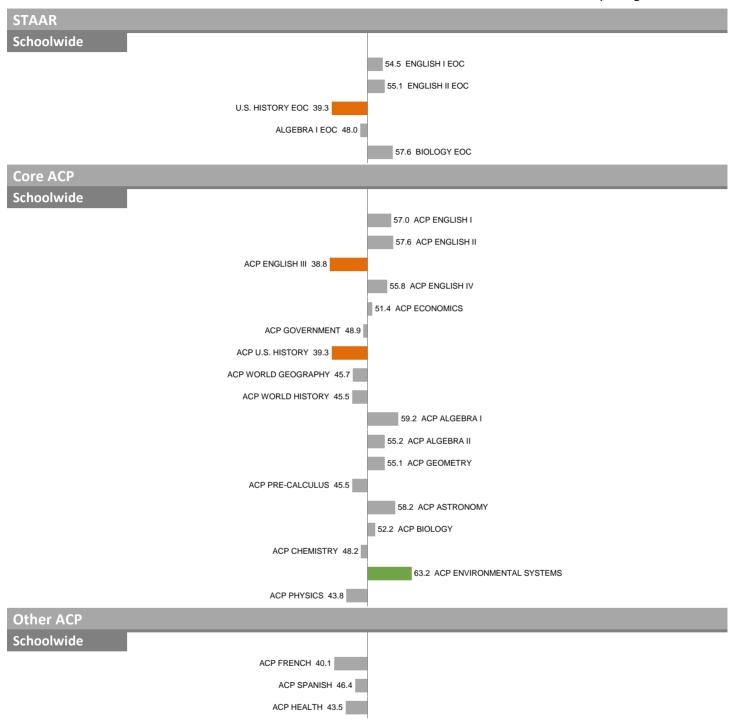
State accountability rating: Met Standard

| Other | | |
|------------|------------------------------|------------------------|
| Grade 12 | | |
| | ACT ENGLISH 43.9 | |
| | ACT READING 43.5 | |
| | SAT READING AND WRITING 47.5 | |
| | ACT MATH 44.6 | |
| | SAT MATH 48.3 | |
| | ACT SCIENCE 42.6 | |
| Schoolwide | | |
| | PSAT CRITICAL READING 47.3 | |
| | PSAT WRITING 44.7 | |
| | PSAT MATH 42.5 | |
| | | 53.0 PRE-AP ENROLLMENT |
| | AP ENROLLMENT 43.4 | |
| | AP AVERAGE SCORE 49.6 | |

22–WOODROW WILSON HIGH SCHOOL

Overall SEI: 50.5

State accountability rating: Met Standard



22–WOODROW WILSON HIGH SCHOOL

Overall SEI: 50.5

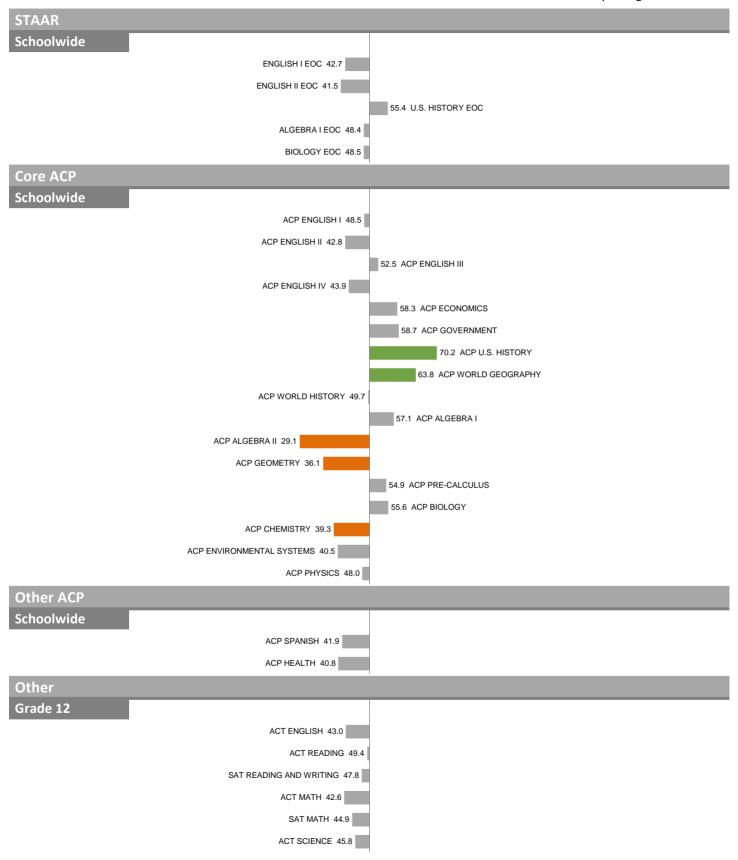
State accountability rating: Met Standard

| Other | | |
|------------|------------------------------|----------------------------|
| Grade 12 | | |
| | | 50.0 ACT ENGLISH |
| | ACT READING 46.5 | |
| | SAT READING AND WRITING 49.6 | |
| | ACT MATH 44.7 | |
| | | 51.2 SAT MATH |
| | | 50.1 ACT SCIENCE |
| Schoolwide | | |
| | | 52.0 PSAT CRITICAL READING |
| | | 53.7 PSAT WRITING |
| | | 50.9 PSAT MATH |
| | PRE-AP ENROLLMENT 47.8 | |
| | AP ENROLLMENT 47.1 | |
| | | 70.7 AP AVERAGE SCORE |

23-DAVID W. CARTER HIGH SCHOOL

Overall SEI: 46.4

State accountability rating: Met Standard



23-DAVID W. CARTER HIGH SCHOOL

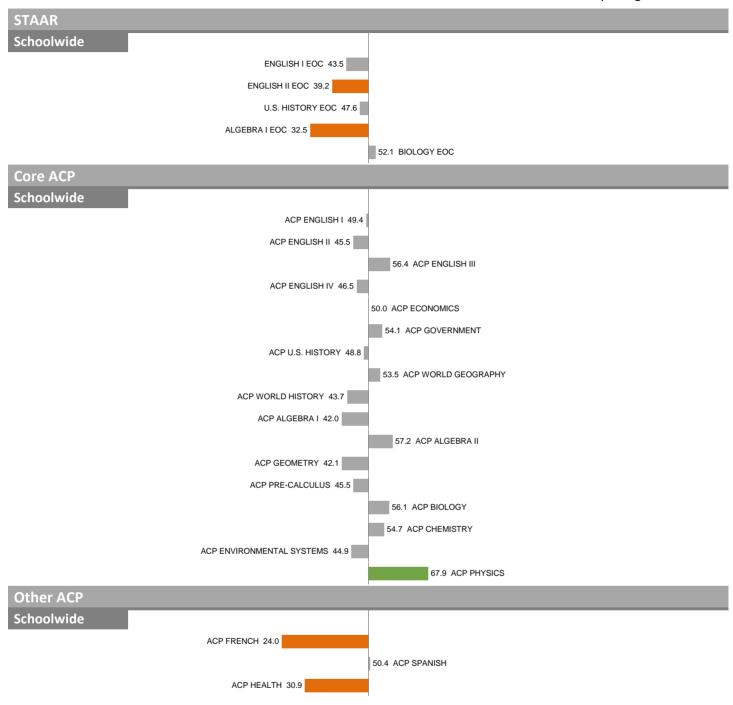
Overall SEI: 46.4 State accountability rating: Met Standard

Other Schoolwide PSAT CRITICAL READING 41.0 PSAT WRITING 43.5 PSAT MATH 40.8 PRE-AP ENROLLMENT 48.5 AP ENROLLMENT 40.0 AP AVERAGE SCORE 46.7

24-NORTH DALLAS HIGH SCHOOL

Overall SEI: 46.2

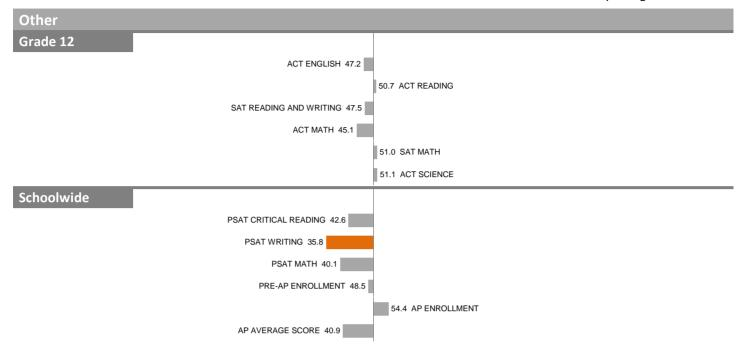
State accountability rating: Met Standard



24-NORTH DALLAS HIGH SCHOOL

Overall SEI: 46.2

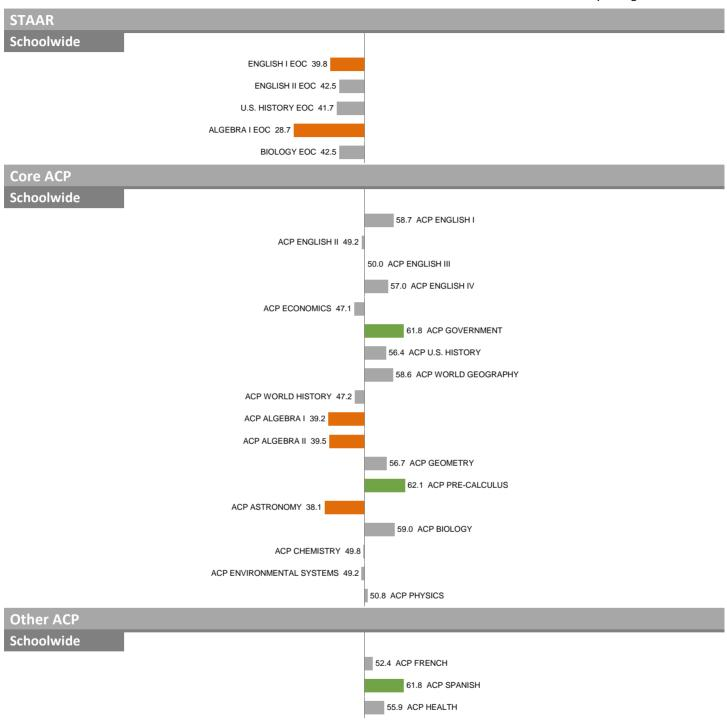
State accountability rating: Met Standard



25–SKYLINE HIGH SCHOOL

Overall SEI: 46.2

State accountability rating: Met Standard



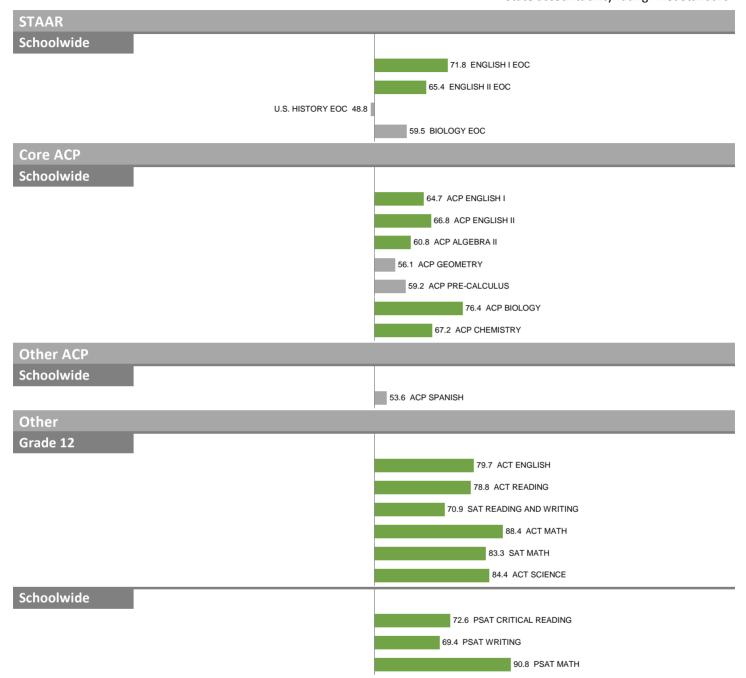
25–SKYLINE HIGH SCHOOL

Overall SEI: 46.2

State accountability rating: Met Standard

| Other | | |
|------------|------------------------------|-----------------------|
| Grade 12 | | |
| | ACT ENGLISH 46.7 | |
| | ACT READING 47.0 | |
| | SAT READING AND WRITING 49.2 | |
| | ACT MATH 48.8 | |
| | | 50.1 SAT MATH |
| | ACT SCIENCE 49.3 | |
| Schoolwide | | |
| | PSAT CRITICAL READING 47.9 | |
| | PSAT WRITING 47.2 | |
| | PSAT MATH 48.6 | |
| | PRE-AP ENROLLMENT 45.5 | |
| | AP ENROLLMENT 42.4 | |
| | | 60.3 AP AVERAGE SCORE |

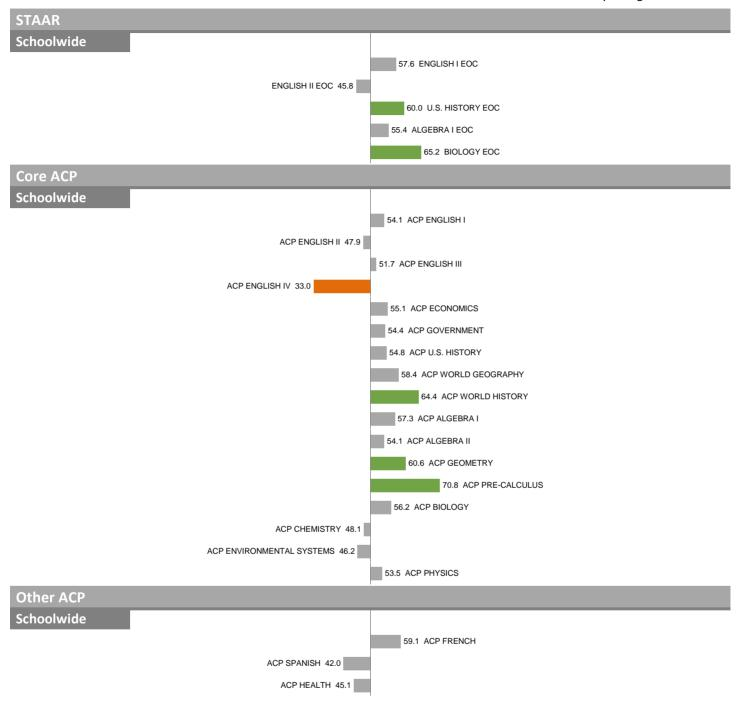
26–SCHOOL OF SCIENCE & ENGINEERING AT TOWNVIEW



28–EMMETT J. CONRAD HIGH SCHOOL

Overall SEI: 53.2

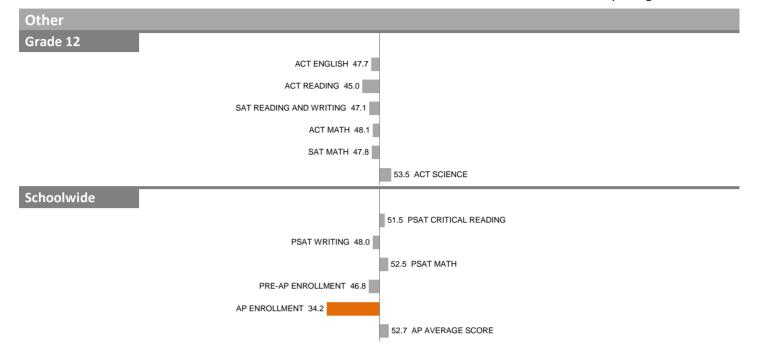
State accountability rating: Met Standard



28–EMMETT J. CONRAD HIGH SCHOOL

Overall SEI: 53.2

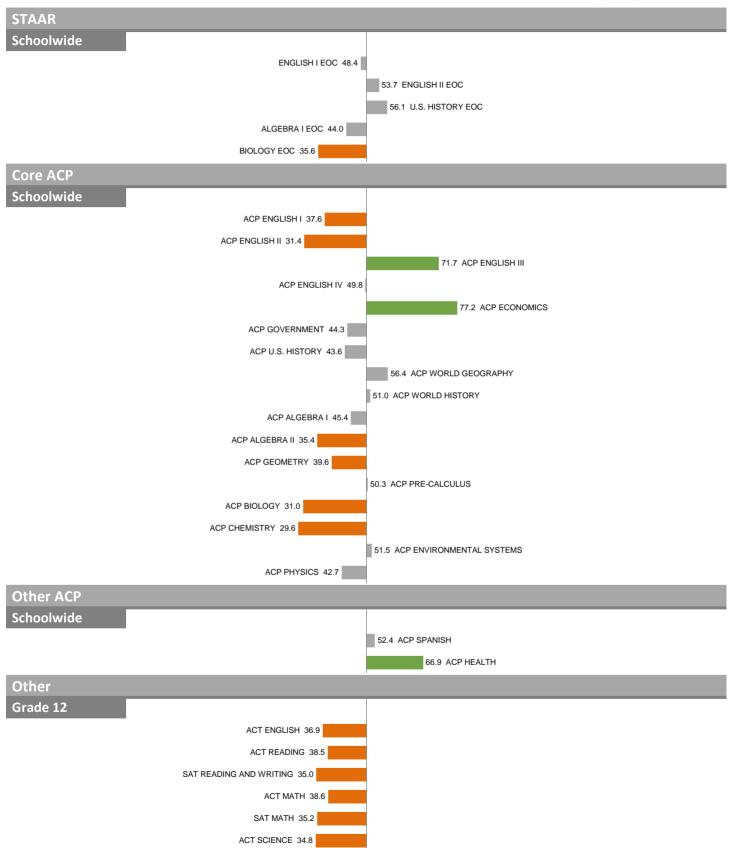
State accountability rating: Met Standard



32–JAMES MADISON HIGH SCHOOL

Overall SEI: 45.4

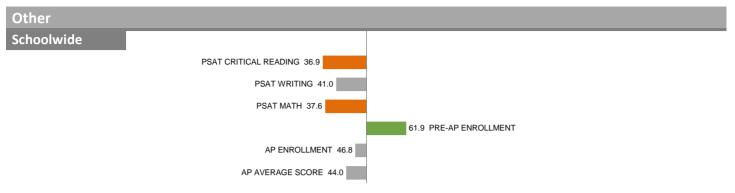
State accountability rating: Met Standard



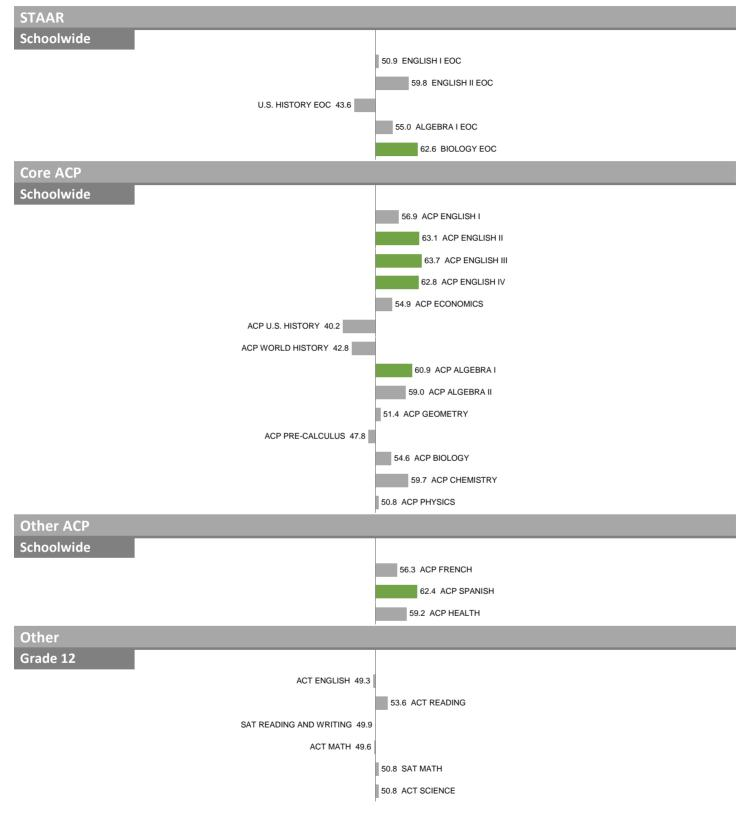
32–JAMES MADISON HIGH SCHOOL

Overall SEI: 45.4

State accountability rating: Met Standard

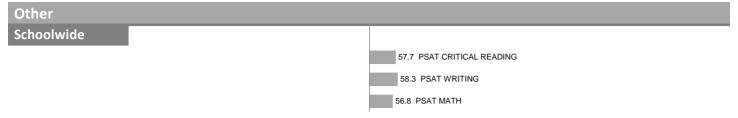


33–SCHOOL OF BUSINESS & MANAGEMENT AT TOWNVIEW



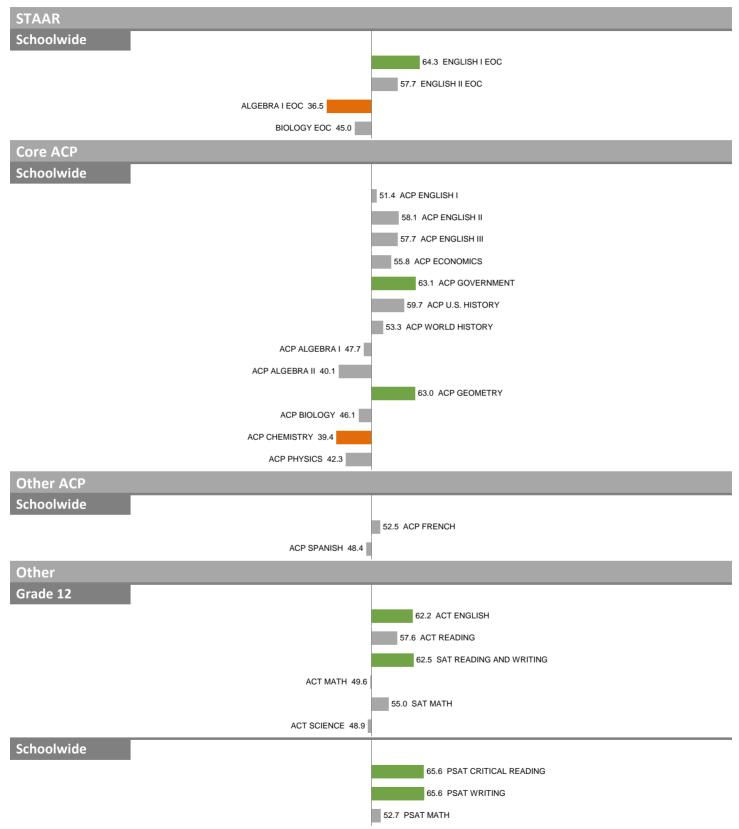
33–SCHOOL OF BUSINESS & MANAGEMENT AT TOWNVIEW

Overall SEI: 54.7 State accountability rating: Met Standard



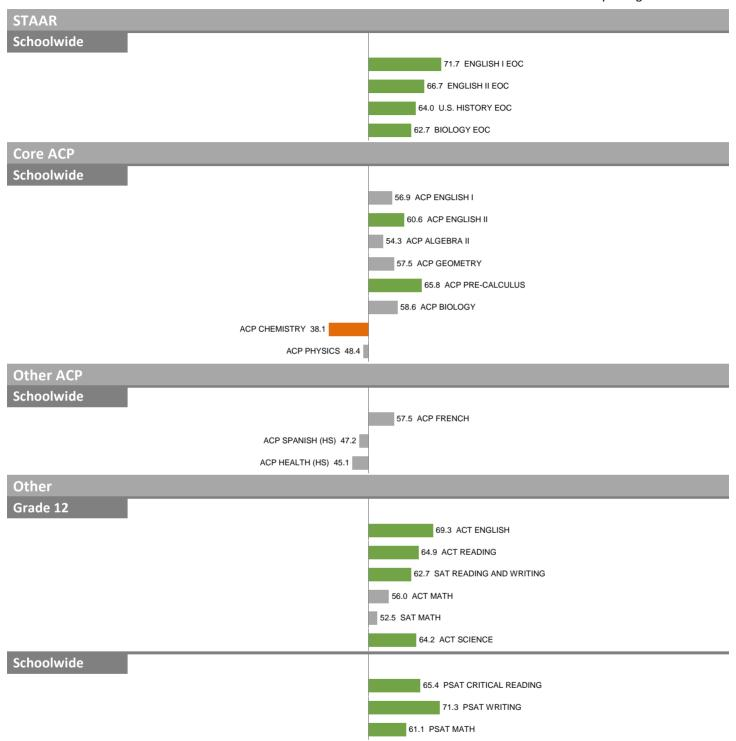
34–BOOKER T. WASHINGTON HIGH SCHOOL FOR THE ARTS

Overall SEI: 52.4 State accountability rating: Met Standard



35-IRMA L. RANGEL YOUNG WOMENS LEADERSHIP SCHOOL

Overall SEI: 60.9 State accountability rating: Met Standard




36–SCHOOL OF HEALTH PROFESSIONS AT TOWNVIEW

| STAAR | | |
|------------|------------------------|------------------------------|
| Schoolwide | | |
| | | 56.5 ENGLISH I EOC |
| | | 58.5 ENGLISH II EOC |
| | U.S. HISTORY EOC 43.0 | |
| | | 51.0 ALGEBRA I EOC |
| | | 65.4 BIOLOGY EOC |
| Core ACP | | |
| Schoolwide | | |
| | | 53.7 ACP ENGLISH I |
| | | 53.5 ACP ENGLISH II |
| | | 58.3 ACP ENGLISH IV |
| | | 55.3 ACP ECONOMICS |
| | ACP U.S. HISTORY 32.8 | |
| | ACP WORLD HISTORY 38.5 | |
| | | 63.1 ACP ALGEBRA I |
| | | 56.3 ACP ALGEBRA II |
| | | 54.2 ACP GEOMETRY |
| | | 51.5 ACP PRE-CALCULUS |
| | | 55.3 ACP BIOLOGY |
| | | 59.1 ACP CHEMISTRY |
| | | 55.3 ACP PHYSICS |
| Other ACP | | |
| Schoolwide | | |
| | | 60.7 ACP FRENCH |
| | | 53.0 ACP SPANISH |
| | | 58.9 ACP HEALTH |
| Other | | |
| Grade 12 | | |
| | | 53.3 ACT ENGLISH |
| | | 54.9 ACT READING |
| | | 55.3 SAT READING AND WRITING |
| | | 51.1 ACT MATH |
| | | 53.4 SAT MATH |
| | | 54.5 ACT SCIENCE |
| | | |

36–SCHOOL OF HEALTH PROFESSIONS AT TOWNVIEW

Overall SEI: 53.6 State accountability rating: Met Standard




37-ROSIE M. COLLINS SORRELLS SCHOOL OF EDUCATION & SOCIAL SERVICES

Overall SEI: 52.3 State accountability rating: Met Standard

| STAAR | |
|------------------------|------------------------------|
| Schoolwide | |
| | 57.8 ENGLISH I EOC |
| | 56.1 ENGLISH II EOC |
| U.S. HISTORY EOC 41.2 | |
| ALGEBRA I EOC 44.6 | - |
| | 69.1 BIOLOGY EOC |
| Core ACP | |
| Schoolwide | |
| | 52.7 ACP ENGLISH I |
| | 52.3 ACP ENGLISH II |
| | 53.6 ACP ENGLISH III |
| | 54.7 ACP ENGLISH IV |
| ACP ECONOMICS 46. | 7 |
| ACP WORLD HISTORY 39.0 | |
| ACP ALGEBRA I 4 | 8.4 |
| | 54.9 ACP ALGEBRA II |
| | 53.2 ACP GEOMETRY |
| ACP PRE-CALCULUS 43.4 | |
| | 54.2 ACP BIOLOGY |
| | 57.8 ACP CHEMISTRY |
| Other ACP | |
| Schoolwide | |
| | 59.3 ACP FRENCH |
| | 55.4 ACP SPANISH |
| | 61.1 ACP HEALTH |
| Other | |
| Grade 12 | |
| | 51.8 ACT ENGLISH |
| ACT READING 41.2 | |
| | 57.1 SAT READING AND WRITING |
| ACT MATH 41.2 | |
| SAT MATH 4 | 9.0 |
| ACT SCIENCE 43.6 | |
| Schoolwide | |
| | 53.6 PSAT CRITICAL READING |
| | 55.6 PSAT WRITING |
| | 51.5 PSAT MATH |

38–JUDGE BAREFOOT SANDERS LAW MAGNET

Overall SEI: 58.1 State accountability rating: Met Standard




39–SCHOOL FOR THE TALENTED & GIFTED AT TOWNVIEW

| STAAR | |
|--------------------|------------------------------|
| Schoolwide | |
| | 55.2 ENGLISH I EOC |
| | 73.5 ENGLISH II EOC |
| | 56.2 U.S. HISTORY EOC |
| BIOLOGY EOC 48. | |
| Core ACP | |
| Schoolwide | |
| ACP ENGLISH 1 45.0 | |
| | 58.3 ACP ENGLISH II |
| | 53.6 ACP ALGEBRA II |
| | 54.5 ACP GEOMETRY |
| | 54.9 ACP PRE-CALCULUS |
| | 56.4 ACP BIOLOGY |
| | 60.3 ACP CHEMISTRY |
| Other ACP | |
| Schoolwide | |
| | 54.1 ACP FRENCH |
| ACP SPANISH 45.5 | |
| Other | |
| Grade 12 | |
| | 75.9 ACT ENGLISH |
| | 78.9 ACT READING |
| | 69.1 SAT READING AND WRITING |
| | 76.0 ACT MATH |
| | 71.8 SAT MATH |
| | 76.9 ACT SCIENCE |
| Schoolwide | |
| | 79.3 PSAT CRITICAL READING |
| | 78.8 PSAT WRITING |
| | 74.0 PSAT MATH |

85–KATHLYN J. GILLIAM COLLEGIATE ACADEMY

Overall SEI: 51.6 State accountability rating: Met Standard



85-KATHLYN J. GILLIAM COLLEGIATE ACADEMY


Overall SEI: 51.6 State accountability rating: Met Standard

| Other | | |
|------------|----------------------------|------------------------|
| Schoolwide | | |
| | PSAT CRITICAL READING 49.4 | |
| | | 50.7 PSAT WRITING |
| | | 56.1 PSAT MATH |
| | | 75.5 PRE-AP ENROLLMENT |
| | | 54.1 AP ENROLLMENT |
| | | 67.4 AP AVERAGE SCORE |

88-TRINIDAD GARZA EARLY COLLEGE HIGH SCHOOL

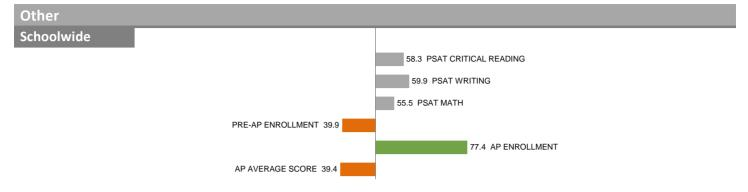
Overall SEI: 55.4

State accountability rating: Met Standard



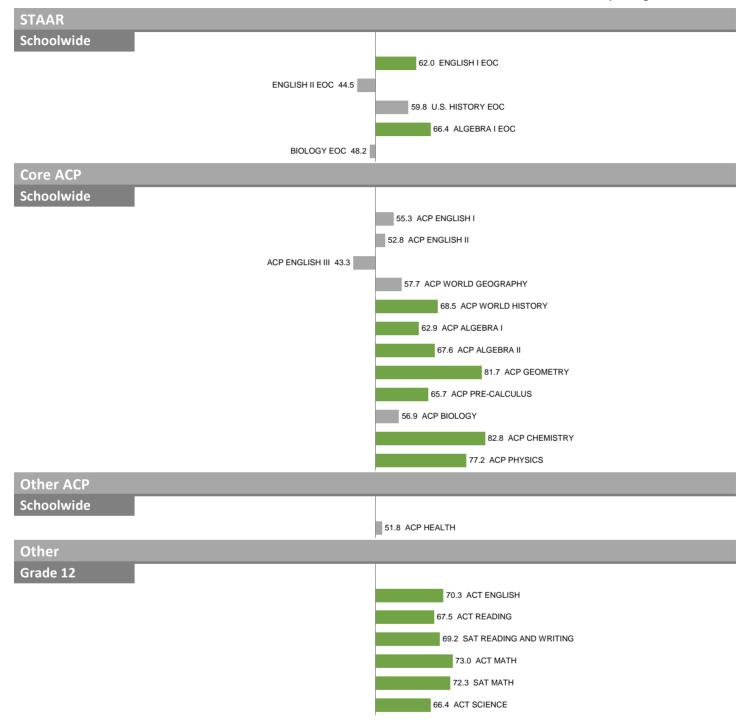
88-TRINIDAD GARZA EARLY COLLEGE HIGH SCHOOL

Overall SEI: 55.4 State accountability rating: Met Standard



90–W.L. LASSITER, JR. EARLY COLLEGE HIGH SCHOOL

Overall SEI: 60.3 State accountability rating: Met Standard



90–W.L. LASSITER, JR. EARLY COLLEGE HIGH SCHOOL

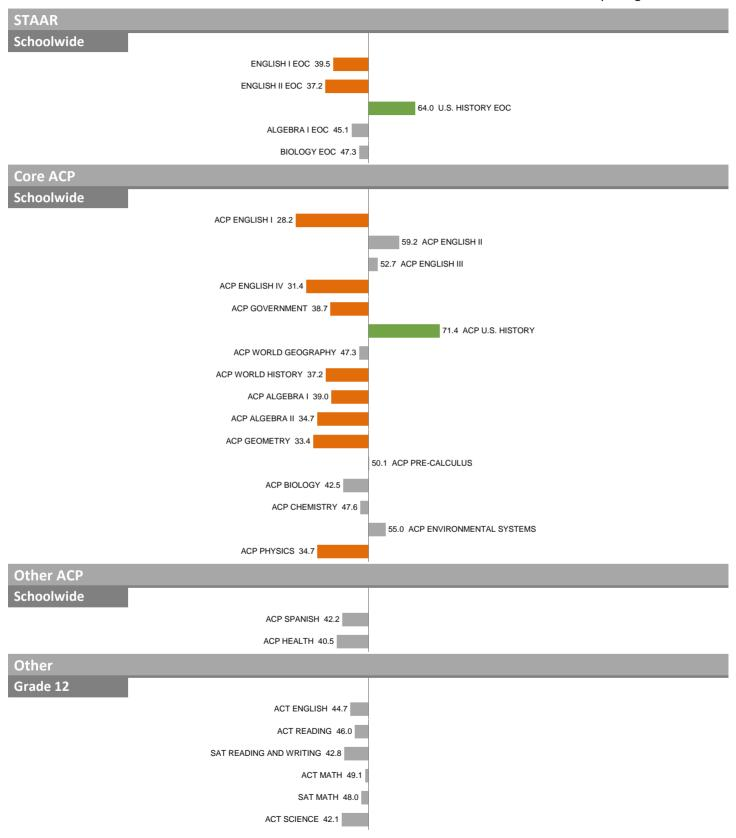
Overall SEI: 60.3 State accountability rating: Met Standard

| Other | |
|-----------------------|----------------------------|
| Schoolwide | |
| | 50.1 PSAT CRITICAL READING |
| PSAT WRITING 49.1 | |
| | 56.6 PSAT MATH |
| | 60.3 PRE-AP ENROLLMENT |
| | 58.7 AP ENROLLMENT |
| AP AVERAGE SCORE 39.9 | |

380–WILMER-HUTCHINS HIGH SCHOOL

Overall SEI: 44.7

State accountability rating: Met Standard



380–WILMER-HUTCHINS HIGH SCHOOL

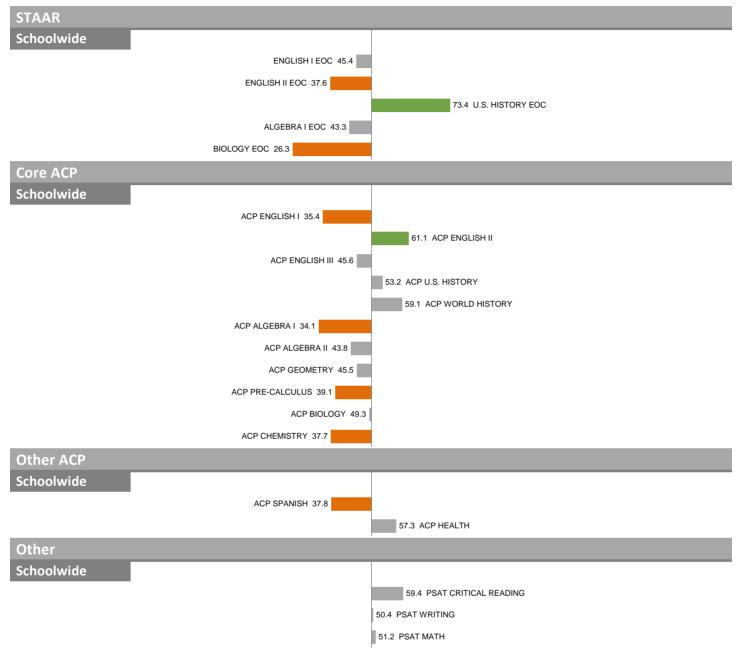
Overall SEI: 44.7

State accountability rating: Met Standard

| Other | |
|-----------------------|--------------------|
| Schoolwide | |
| PSAT CRITICAL READING | 45.3 |
| PSAT WRITING | 44.2 |
| PSAT MATH 4 | 43.3 |
| PRE-AP ENROLLMENT | 44.9 |
| | 52.5 AP ENROLLMENT |
| AP AVERAGE SCC | DRE 49.6 |

382-INNOVATION, DESIGN, ENTREPRENEURSHIP ACADEMY AT J.W. FANNIN

Overall SEI: 46.1 State accountability rating: Met Standard



389–JOHN L. PATTON, JR. ACADEMIC CENTER

Overall SEI: 40.3

State accountability rating: Improvement Required

