
Overall SEI: 56.0

101–JOHN Q. ADAMS ELEMENTARY SCHOOL

2014-15 DIVISION 2	AEIS Rating: Met Standard
STAAR	
Grade 3	
	56.6 STAAR READING
	66.0 STAAR MATH
Grade 4	
	58.4 STAAR READING
	63.4 STAAR WRITING
	63.6 STAAR MATH
Grade 5	
	56.8 STAAR READING
	55.6 STAAR MATH
	71.8 STAAR SCIENCE
Core ACP	
Grade 1	
ACP READING/LA 48.4	
	52.6 ACP MATH
Grade 2	
	56.3 ACP READING/LA
	54.2 ACP MATH
Grade 3	
	50.8 ACP READING/LA
ACP SOCIAL STUDIES 42.9	
	61.9 ACP MATH
ACP SCIENCE 46.4	
Grade 4	
	61.7 ACP READING/LA
	53.3 ACP SOCIAL STUDIES
	66.1 ACP MATH
	64.5 ACP SCIENCE
Grade 5	
	54.1 ACP READING/LA
	52.8 ACP SOCIAL STUDIES
	53.0 ACP MATH
	69.1 ACP SCIENCE
Other	
Grade 1	
NORM-REFERENCED READING 46.6	
NORM-REFERENCED MATH 48.0	
Grade 2	
	53.0 NORM-REFERENCED READING
NORM-REFERENCED MATH 49	.7

103–GABE P. ALLEN CHARTER SCHOOL

Overall SEI: 49.4 AEIS Rating: Met Standard



104–WILLIAM M. ANDERSON ELEMENTARY SCHOOL

Overall SEI: 47.6 AEIS Rating: Met Standard

2014-15 DIVISION 5

STAAR		
Grade 3		
	STAAR READING 44.7	
		56.6 STAAR MATH
Grade 4		
	STAAR READING 46.1	
	STAAR WRITING 45.9	
	STAAR MATH 46.3	
Grade 5		
	STAAR READING 42.2	
	STAAR MATH 42.8	
		57.9 STAAR SCIENCE
Core ACP		
Grade 1		
	ACP READING/LA 32.3	
		50.3 ACP MATH
Grade 2		
	ACP READING/LA 40.4	
	ACP MATH 41.8	
Grade 3		
	ACP READING/LA 42.4	
		52.1 ACP SOCIAL STUDIES
		59.7 ACP MATH
	ACP SCIENCE 38.8	
Grade 4		
	ACP READING/LA 40.9	
		53.4 ACP SOCIAL STUDIES
	ACP MATH 46.7	
	ACP SCIENCE 47.1	
Grade 5		
	ACP READING/LA 41.0	
	ACP SOCIAL STUDIES 43.8	
		50.8 ACP MATH
		58.8 ACP SCIENCE
Other		
Grade 1		
	NORM-REFERENCED READING 37.2	
		56.9 NORM-REFERENCED MATH
Grade 2		
	NORM-REFERENCED READING 36.0	
		58.0 NORM-REFERENCED MATH

105–ARCADIA PARK ELEMENTARY SCHOOL

Overall SEI: 52.9 AEIS Rating: Met Standard

2014-15 DIVISION 3

STAAR		
Grade 3		
	STAAR READING 49.9	
		52.5 STAAR MATH
Grade 4		
	STAAR READING 47.3	
	STAAR WRITING 49.3	
	STAAR MATH 40.1	
Grade 5		
		55.4 STAAR READING
		62.8 STAAR MATH
		64.3 STAAR SCIENCE
Core ACP		
Grade 1		
		61.3 ACP READING/LA
		57.3 ACP MATH
Grade 2		
		55.6 ACP READING/LA
		56.2 ACP MATH
Grade 3		
		56.9 ACP READING/LA
		53.4 ACP SOCIAL STUDIES
	ACP MATH 49.4	
		51.2 ACP SCIENCE
Grade 4		
	ACP READING/LA 42.0	
ACP SOC	CIAL STUDIES 36.8	
	ACP MATH 41.0	
	ACP SCIENCE 43.1	
Grade 5		
		55.4 ACP READING/LA
		76.9 ACP SOCIAL STUDIES
		63.5 ACP MATH
		68.5 ACP SCIENCE
Other		
Grade 1		
		58.4 NORM-REFERENCED READING
		53.1 NORM-REFERENCED MATH
Grade 2		·
		51.0 NORM-REFERENCED READING
		54.1 NORM-REFERENCED MATH

2013-14 School Effectiveness Index (SEI) Detail **108–BAYLES ELEMENTARY SCHOOL** Overall SEI: 43.2 2014-15 DIVISION 5 **AEIS Rating: Improvement Required STAAR** Grade 3 STAAR READING 32.6 STAAR MATH 46.3 Grade 4 STAAR READING 46.9 STAAR WRITING 48.2 STAAR MATH 45.9 Grade 5 STAAR READING 35.4 STAAR MATH 39.4 STAAR SCIENCE 40.9 Core ACP Grade 1 ACP READING/LA 36.4 ACP MATH 30.0 Grade 2 ACP READING/LA 38.8 ACP MATH 42.0 Grade 3 ACP READING/LA 33.1 ACP SOCIAL STUDIES 29.5 ACP MATH 41.0 ACP SCIENCE 40.5 Grade 4 ACP READING/LA 48.8 ACP SOCIAL STUDIES 43.7 ACP MATH 44.0 52.5 ACP SCIENCE Grade 5 ACP READING/LA 41.2 ACP SOCIAL STUDIES 39.0 ACP MATH 37.8 ACP SCIENCE 37.5 Other Grade 1

NORM-REFERENCED READING 40.8 NORM-REFERENCED MATH 43.6 Grade 2 53.3 NORM-REFERENCED READING NORM-REFERENCED MATH 43.5

109–WILLIAM A. BLAIR ELEMENTARY SCHOOL

2014-15 DIVISION 5

Overall SEI: 49.2 AEIS Rating: Met Standard

STAAR Grade 3 51.1 STAAR READING STAAR MATH 48.2 Grade 4 STAAR READING 49.0 STAAR WRITING 49.7 STAAR MATH 47.3 Grade 5 STAAR READING 46.4 51.7 STAAR MATH 53.7 STAAR SCIENCE Core ACP Grade 1 ACP READING/LA 47.2 ACP MATH 42.4 Grade 2 ACP READING/LA 44.4 ACP MATH 47.8 Grade 3 62.7 ACP READING/LA 63.8 ACP SOCIAL STUDIES ACP MATH 49.7 58.8 ACP SCIENCE Grade 4 53.4 ACP READING/LA ACP SOCIAL STUDIES 49.8 ACP MATH 46.5 55.2 ACP SCIENCE Grade 5 52.4 ACP READING/LA ACP SOCIAL STUDIES 46.1 51.0 ACP MATH 53.7 ACP SCIENCE Other Grade 1 NORM-REFERENCED READING 48.4 NORM-REFERENCED MATH 49.6 Grade 2 NORM-REFERENCED READING 38.8 NORM-REFERENCED MATH 44.9

110–ANNIE WEBB BLANTON ELEMENTARY SCHOOL

Overall SEI: 41.7

2014-15 DIVISION 2 **AEIS Rating: Improvement Required STAAR** Grade 3 STAAR READING 34.7 STAAR MATH 35.1 Grade 4 STAAR READING 41.8 STAAR WRITING 30.1 STAAR MATH 38.3 Grade 5 STAAR READING 42.8 51.1 STAAR MATH STAAR SCIENCE 45.6 Core ACP Grade 1 ACP READING/LA 45.8 ACP MATH 44.8 Grade 2 ACP READING/LA 42.3 ACP MATH 35.6 Grade 3 ACP READING/LA 25.3 ACP SOCIAL STUDIES 32.4 ACP MATH 38.3 ACP SCIENCE 37.7 Grade 4 ACP READING/LA 23.9 ACP SOCIAL STUDIES 38.9 ACP MATH 46.5 ACP SCIENCE 40.7 Grade 5 ACP READING/LA 28.0 ACP SOCIAL STUDIES 36.3 53.1 ACP MATH ACP SCIENCE 32.2 Other Grade 1 NORM-REFERENCED READING 48.8 NORM-REFERENCED MATH 48.1 Grade 2 NORM-REFERENCED READING 40.8 NORM-REFERENCED MATH 39.9

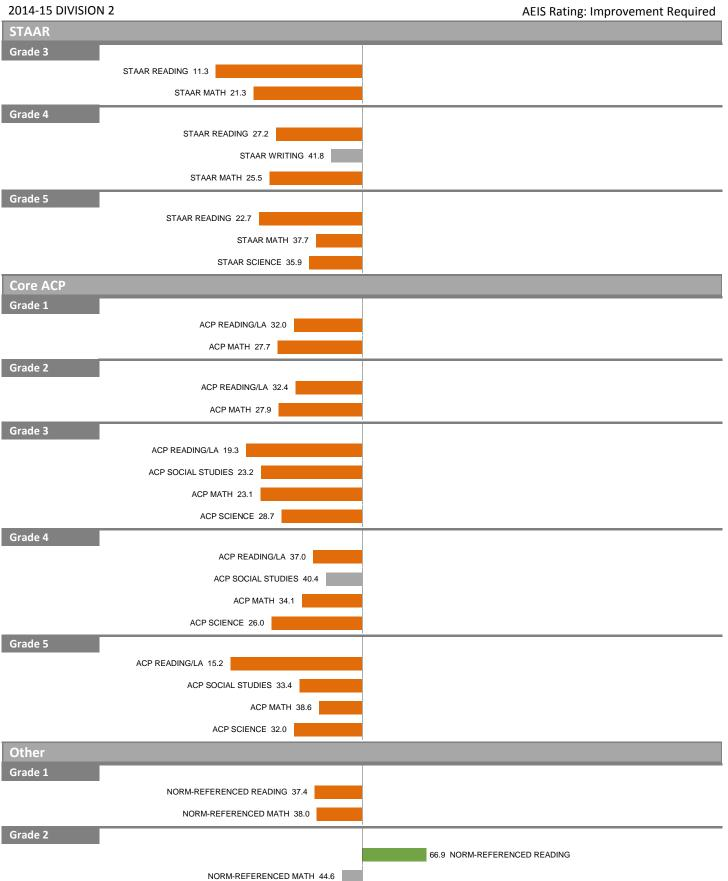


Overall SEI: 45.5 S Rating: Met Standard

2014-15 DIVISION 5 AEIS Rating: Met Standard **STAAR** Grade 3 STAAR READING 39.9 STAAR MATH 37.4 Grade 4 STAAR READING 37.3 STAAR WRITING 33.9 STAAR MATH 33.7 Grade 5 STAAR READING 35.6 51.6 STAAR MATH 56.5 STAAR SCIENCE Core ACP Grade 1 63.1 ACP READING/LA 52.4 ACP MATH Grade 2 50.9 ACP READING/LA 52.7 ACP MATH Grade 3 ACP READING/LA 34.1 72.8 ACP SOCIAL STUDIES ACP MATH 36.1 ACP SCIENCE 45.0 Grade 4 ACP READING/LA 37.4 ACP SOCIAL STUDIES 39.3 ACP MATH 32.5 ACP SCIENCE 46.9 Grade 5 50.8 ACP READING/LA 61.7 ACP SOCIAL STUDIES 50.2 ACP MATH 55.8 ACP SCIENCE Other Grade 1 55.8 NORM-REFERENCED READING 54.4 NORM-REFERENCED MATH Grade 2 NORM-REFERENCED READING 40.2 NORM-REFERENCED MATH 46.4

114–JOHN NEELY BRYAN ELEMENTARY SCHOOL

Overall SEI: 35.3



115-HARRELL BUDD ELEMENTARY SCH	IOOL
--	------

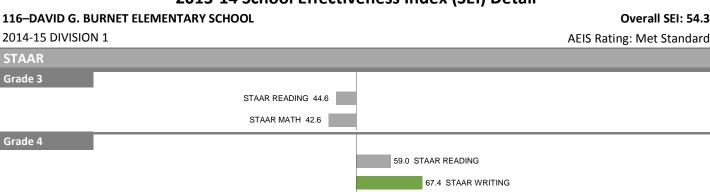
2014-15 DIVISION 2


Overall SEI: 52.6 AEIS Rating: Met Standard

STAAR		
Grade 3		
		52.5 STAAR READING
		62.8 STAAR MATH
Grade 4		
		52.2 STAAR READING
		50.4 STAAR WRITING
	STAAR MATH 48.7	
Grade 5	1	
		62.7 STAAR READING
		50.8 STAAR MATH
		53.2 STAAR SCIENCE
Core ACP		
Grade 1	ACP READING/LA 43.5	
	AUF READINGILA 43.5	51.3 ACP MATH
Grade 2		
Grade 2	1	56.7 ACP READING/LA
		56.4 ACP MATH
Grade 3		
		50.7 ACP READING/LA
	ACP SOCIAL STUDIES 49.3	
		54.9 ACP MATH
		54.4 ACP SCIENCE
Grade 4		
		52.6 ACP READING/LA
		52.5 ACP SOCIAL STUDIES
	ACP MATH 43.2	
	ACP SCIENCE 49.4	
Grade 5		
		61.2 ACP READING/LA
		51.0 ACP SOCIAL STUDIES
	ACP MATH 48.6	
	ACP SCIENCE 48.9	
Other		
Grade 1		
		55.2 NORM-REFERENCED READING
		51.5 NORM-REFERENCED MATH
Grade 2	1	
		54.8 NORM-REFERENCED READING
	NORM-REFERENCED MATH 47.1	

STAAR Grade 3

Grade 4





117-RUFUS C. BURLESON ELEMENTARY SCHOOL

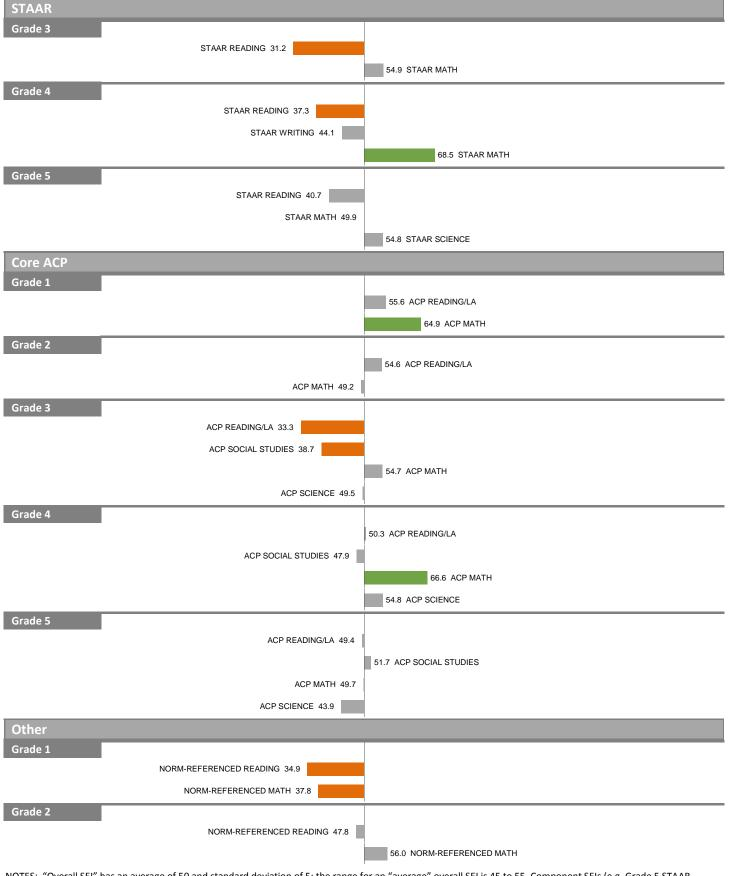
Overall SEI: 39.2

2014-15 DIVISIO	N 5	AEIS Rating: Improvement Required
STAAR		
Grade 3		
	STAAR READING 48.9	
	STAAR MATH 45.4	
Grade 4		
	STAAR READING 29.7	
	STAAR WRITING 33.6	
	STAAR MATH 34.1	
Grade 5		
	STAAR READING 39.2	
	STAAR MATH 24.2	
	STAAR SCIENCE 30.4	
Core ACP		
Grade 1		
Glade 1	ACP READING/LA 38.4	
	ACP MATH 27.9	
Grade 2		
Graue 2	ACP READING/LA 49.6	
Out do 2	ACP MATH 40.2	
Grade 3		
		53.5 ACP READING/LA
		56.6 ACP SOCIAL STUDIES
	ACP MATH 48.9	
	ACP SCIENCE 47.5	
Grade 4		
	ACP READING/LA 31.9	
	ACP SOCIAL STUDIES 37.6	
	ACP MATH 36.9	
	ACP SCIENCE 31.2	
Grade 5		
	ACP READING/LA 24.3	
	ACP SOCIAL STUDIES 42.3	
	ACP MATH 22.5	
	ACP SCIENCE 29.0	
Other		
Grade 1		
	NORM-REFERENCED READING 39.6	
	NORM-REFERENCED MATH 34.6	
Grade 2		
		56.0 NORM-REFERENCED READING
	NORM-REFERENCED MATH 31.1	

118–W.W. BUSHMAN ELEMENTARY SCHOOL

Overall SEI: 47.9 AEIS Rating: Met Standard

2014-15 DIVISION 4



119-WILLIAM L. CABELL ELEMENTARY SCHOOL

Overall SEI: 47.7 AEIS Rating: Met Standard

2014-15 DIVISION 2

STAAR		
Grade 3		
	STAAR READING 40.5	
	STAAR MATH 47.7	
Grade 4		
		59.5 STAAR READING
		55.8 STAAR WRITING
		63.0 STAAR MATH
Grade 5		
	STAAR READING 41.2	
	STAAR MATH 41.4	
	STAAR SCIENCE 45.4	
Core ACP		
Grade 1	ACP READING/LA 33.4	
	ACP MATH 33.6	
Grade 2		
	ACP READING/LA 42.3	
	ACP MATH 38.5	
Grade 3		
	ACP READING/LA 38.6	
	ACP SOCIAL STUDIES 44.1	
		55.6 ACP MATH
		52.9 ACP SCIENCE
Grade 4		
		53.1 ACP READING/LA
		52.2 ACP SOCIAL STUDIES
		54.2 ACP MATH
		55.5 ACP SCIENCE
Grade 5		
	ACP READING/LA 40.7	
		53.1 ACP SOCIAL STUDIES
Other	ACP SCIENCE 48.6	
Other Grade 1		
Brude 1	NORM-REFERENCED READING 42.0	
	NORM-REFERENCED MATH 43.8	
Grade 2		
	-	50.5 NORM-REFERENCED READING
	NORM-REFERENCED MATH 44.2	

Overall SEI: 56.5

120-F.P. CAILLET ELEMENTARY SCHOOL

2014-15 DIVISION 2 AEIS Rating: Met Standard **STAAR** Grade 3 66.4 STAAR READING 62.1 STAAR MATH Grade 4 STAAR READING 42.0 STAAR WRITING 38.9 58.7 STAAR MATH Grade 5 71.1 STAAR READING 60.7 STAAR MATH 54.7 STAAR SCIENCE Core ACP Grade 1 51.9 ACP READING/LA 58.4 ACP MATH Grade 2 61.9 ACP READING/LA 60.5 ACP MATH Grade 3 64.7 ACP READING/LA 66.2 ACP SOCIAL STUDIES 67.0 ACP MATH 61.1 ACP SCIENCE Grade 4 ACP READING/LA 46.8 ACP SOCIAL STUDIES 44.1 51.4 ACP MATH 50.1 ACP SCIENCE Grade 5 66.2 ACP READING/LA 60.5 ACP SOCIAL STUDIES 54.6 ACP MATH 53.7 ACP SCIENCE Other Grade 1 55.6 NORM-REFERENCED READING 51.8 NORM-REFERENCED MATH Grade 2 64.6 NORM-REFERENCED READING 65.3 NORM-REFERENCED MATH

121–JOHN W. CARPENTER ELEMENTARY SCHOOL

2014-15 DIVISION 1

Overall SEI: 46.3 AEIS Rating: Met Standard

STAAR		
Grade 3		
		54.4 STAAR READING
		68.7 STAAR MATH
Grade 4		
	STAAR READING 42.5	
	STAAR WRITING 42.8	
	STAAR MATH 38.8	
Grade 5		
	STAAR READING 42.1	
	STAAR MATH 48.8	
	STAAR SCIENCE 43.7	
Core ACP		
Grade 1		
	ACP READING/LA 39.8	
	ACP MATH 41.1	
Grade 2		
	ACP READING/LA 47.5	
	ACP MATH 37.5	
Grade 3		
		58.7 ACP READING/LA
		74.0 ACP SOCIAL STUDIES
		67.2 ACP MATH
		83.5 ACP SCIENCE
Grade 4		
	ACP READING/LA 44.8	
	ACP SOCIAL STUDIES 45.1	
	ACP MATH 34.6	
	ACP SCIENCE 49.7	
Grade 5		
	ACP READING/LA 38.0	
	ACP SOCIAL STUDIES 37.7	
	ACP MATH 49.6	
	ACP SCIENCE 45.8	
Other		
Grade 1		
	NORM-REFERENCED READING 36.8	
	NORM-REFERENCED MATH 38.5	
Grade 2		
	NORM-REFERENCED READING 38.5	
	NORM-REFERENCED MATH 38.4	

122–C.F. CARR ELEMENTARY SCHOOL

Overall SEI: 46.2

2014-15 DIVISION 3 **AEIS Rating: Improvement Required STAAR** Grade 3 STAAR READING 39.1 STAAR MATH 41.4 Grade 4 STAAR READING 48.3 STAAR WRITING 43.0 STAAR MATH 37.8 Grade 5 61.9 STAAR READING STAAR MATH 44.5 STAAR SCIENCE 49.4 Core ACP Grade 1 ACP READING/LA 31.0 ACP MATH 40.1 Grade 2 61.2 ACP READING/LA 59.1 ACP MATH Grade 3 ACP READING/LA 34.9 ACP SOCIAL STUDIES 40.4 ACP MATH 41.7 ACP SCIENCE 42.4 Grade 4 ACP READING/LA 35.1 ACP SOCIAL STUDIES 43.8 ACP MATH 46.2 ACP SCIENCE 41.6 Grade 5 50.2 ACP READING/LA 50.1 ACP SOCIAL STUDIES ACP MATH 44.0 ACP SCIENCE 48.3 Other Grade 1 NORM-REFERENCED READING 44.4 NORM-REFERENCED MATH 35.6 Grade 2 55.0 NORM-REFERENCED READING 53.1 NORM-REFERENCED MATH



124–GEORGE W. CARVER LEARNING CENTER 2014-15 DIVISION 3

AEIS Rating: Improvement Required

STAAR		
Grade 3		
	STAAR READING 48.1	
	STAAR MATH 45.3	
Grade 4		
	STAAR READING 40.8	
	STAAR WRITING 49.0	
	STAAR MATH 32.6	
Grade 5	_	
	STAAR READING 47.5	
	STAAR MATH 49.5	
	STAAR SCIENCE 46.8	
Core ACP		
Grade 1	ACP READING/LA 12.1	
Grade 2	ACP MATH 40.9	
Grade 2	ACP READING/LA 31.3	
	ACP MATH 36.9	
Grade 3		
	ACP READING/LA 43.9	
		50.8 ACP SOCIAL STUDIES
	ACP MATH 46.6	
	ACP SCIENCE 41.4	
Grade 4		
	ACP READING/LA 39.4	
	ACP SOCIAL STUDIES 45.0	
	ACP MATH 35.0	
		53.9 ACP SCIENCE
Grade 5		
		50.6 ACP READING/LA
	ACP SOCIAL STUDIES 44.4	
		52.8 ACP MATH
		62.6 ACP SCIENCE
Other		
Grade 1		
	NORM-REFERENCED READING 40.9	
	NORM-REFERENCED MATH 39.4	
Grade 2		
	NORM-REFERENCED READING 25.1	

125–CASA VIEW ELEMENTARY SCHOOL



2014-15 DIVISION 5	AEIS Rating: Met Standard
STAAR	
Grade 3	
STAAR READING 48.	1
STAAR MATH 44.5	
Grade 4	
STAAR READING 46.5	
	54.3 STAAR WRITING
STAAR MATH 39.2	
Grade 5	
	65.8 STAAR READING
	63.2 STAAR MATH
	50.9 STAAR SCIENCE
Core ACP	
Grade 1	
	55.8 ACP READING/LA
ACP MATH 47.	7
Grade 2	
	52.3 ACP READING/LA
	56.8 ACP MATH
Grade 3	
ACP READING/LA 45.0	
ACP SOCIAL STUDIES 35.9	
ACP MATH 39.8	
ACP SCIENCE 42.1	
Grade 4	
ACP READING/LA 47.	9
ACP SOCIAL STUDIES 42.8	
ACP MATH 47:	9
	53.6 ACP SCIENCE
Grade 5	
	57.2 ACP READING/LA
	52.4 ACP SOCIAL STUDIES
	73.1 ACP MATH
	50.1 ACP SCIENCE
Other	
Grade 1	
NORM-REFERENCED READING 47.4	3
	53.0 NORM-REFERENCED MATH
Grade 2	
	57.3 NORM-REFERENCED READING
	67.2 NORM-REFERENCED MATH

Overall SEI: 51.6

126–CENTRAL ELEMENTARY SCHOOL 2014-15 DIVISION 5 AEIS Rating: Met Standard **STAAR** Grade 3 STAAR READING 48.5 53.0 STAAR MATH Grade 4 53.9 STAAR READING STAAR WRITING 39.4 STAAR MATH 48.4 Grade 5 65.7 STAAR READING 66.2 STAAR MATH 65.3 STAAR SCIENCE Core ACP Grade 1 63.7 ACP READING/LA 72.5 ACP MATH Grade 2 ACP READING/LA 38.5 ACP MATH 37.5 Grade 3 51.1 ACP READING/LA ACP SOCIAL STUDIES 41.4 ACP MATH 49.8 ACP SCIENCE 48.1 Grade 4 51.0 ACP READING/LA ACP SOCIAL STUDIES 48.1 50.0 ACP MATH ACP SCIENCE 45.7 Grade 5 63.0 ACP READING/LA 55.2 ACP SOCIAL STUDIES 54.5 ACP MATH 60.5 ACP SCIENCE Other Grade 1 51.4 NORM-REFERENCED READING NORM-REFERENCED MATH 49.4 Grade 2 NORM-REFERENCED READING 42.5 NORM-REFERENCED MATH 38.8

128–MARTIN LUTHER KING, JR. LEARNING CENTER 2014-15 DIVISION 4 AEIS Rating: Met Standard **STAAR** Grade 3 52.4 STAAR READING 51.9 STAAR MATH Grade 4 80.9 STAAR READING 69.8 STAAR WRITING 52.6 STAAR MATH Grade 5 STAAR READING 45.5 STAAR MATH 47.5 59.8 STAAR SCIENCE Core ACP Grade 1 53.2 ACP READING/LA 58.1 ACP MATH Grade 2 62.1 ACP READING/LA ACP MATH 40.5 Grade 3 60.6 ACP READING/LA ACP SOCIAL STUDIES 48.6 ACP MATH 43.9 56.2 ACP SCIENCE Grade 4 67.4 ACP READING/LA ACP SOCIAL STUDIES 44.8 ACP MATH 47.8 ACP SCIENCE 40.6 Grade 5 ACP READING/LA 39.6 ACP SOCIAL STUDIES 33.9 ACP MATH 43.1 ACP SCIENCE 42.6 Other Grade 1

NOTES: "Overall SEI" has an average of 50 and standard deviation of 5; the range for an "average" overall SEI is 45 to 55. Component SEIs (e.g. Grade 5 STAAR READING or PSAT WRITING) each have an average of 50 and standard deviation of 10; the range for an "average" component SEI is 40 to 60. Component SEIs are computed only if at least eight tests are included.

NORM-REFERENCED READING 45.8

NORM-REFERENCED MATH 31.0

Grade 2

75.1 NORM-REFERENCED READING

65.7 NORM-REFERENCED MATH

Overall SEI: 53.9

129–S.S. CONNER ELEMENTARY SCHOOL

2014-15 DIVISION 4

Overall SEI: 48.0 AEIS Rating: Met Standard

STAAR Grade 3 STAAR READING 32.6 54.1 STAAR MATH Grade 4 52.7 STAAR READING 52.2 STAAR WRITING 60.2 STAAR MATH Grade 5 STAAR READING 45.0 STAAR MATH 38.8 STAAR SCIENCE 49.6 Core ACP Grade 1 ACP READING/LA 41.3 ACP MATH 46.5 Grade 2 ACP READING/LA 40.4 ACP MATH 42.2 Grade 3 ACP READING/LA 34.8 ACP SOCIAL STUDIES 32.3 ACP MATH 40.0 52.1 ACP SCIENCE Grade 4 ACP READING/LA 48.6 ACP SOCIAL STUDIES 40.0 59.0 ACP MATH ACP SCIENCE 46.7 Grade 5 ACP READING/LA 43.9 ACP SOCIAL STUDIES 45.2 ACP MATH 40.7 50.8 ACP SCIENCE Other Grade 1 60.3 NORM-REFERENCED READING 53.9 NORM-REFERENCED MATH Grade 2 NORM-REFERENCED READING 42.5 NORM-REFERENCED MATH 45.8

130-LEILA P. COWART ELEMENTARY SCHOOL

2014-15 DIVISION 3

Overall SEI: 51.5 AEIS Rating: Met Standard

STAAR		
Grade 3		
	STAAR READING 48.2	
	_	59.3 STAAR MATH
Grade 4		
	STAAR READING 45.3	
		54.0 STAAR WRITING
		51.3 STAAR MATH
Grade 5	1	
		51.3 STAAR READING
	_	52.2 STAAR MATH
	STAAR SCIENCE 46.7	
Core ACP		
Grade 1	1	
		55.5 ACP READING/LA
Cuede 2		51.3 ACP MATH
Grade 2	1	54.8 ACP READING/LA
		50.7 ACP MATH
Grade 3		
Cruce o		55.8 ACP READING/LA
		50.5 ACP SOCIAL STUDIES
		53.4 ACP MATH
	ACP SCIENCE 45.7	
Grade 4		
	ACP READING/LA 48.7	
		54.7 ACP SOCIAL STUDIES
		51.5 ACP MATH
		58.2 ACP SCIENCE
Grade 5		
	-	53.4 ACP READING/LA
		56.9 ACP SOCIAL STUDIES
		54.9 ACP MATH
		53.8 ACP SCIENCE
Other		
Grade 1		
	NORM-REFERENCED READING 48.9	
		53.3 NORM-REFERENCED MATH
Grade 2		
		57.6 NORM-REFERENCED READING
	NORM-REFERENCED MATH 48.3	

2013-14 School Effectiveness Index (SEI) Detail	
131–IGNACIO ZARAGOZA ELEMENTARY SCHOOL	Overall SEI: 54.8
2014-15 DIVISION 3	AEIS Rating: Met Standard
STAAR	
Grade 3	
	54.2 STAAR READING
	55.6 STAAR MATH
Grade 4	
	57.9 STAAR READING
	57.0 STAAR WRITING
	69.4 STAAR MATH
Grade 5	
	64.9 STAAR READING
	51.4 STAAR MATH
	55.9 STAAR SCIENCE
Core ACP	
Grade 1	
ACP READING/LA 29.8	
ACP MATH 45.6	
Grade 2	
	54.3 ACP READING/LA
	57.3 ACP MATH
Grade 3	
	55.0 ACP READING/LA
	63.3 ACP SOCIAL STUDIES
	52.1 ACP MATH
	64.9 ACP SCIENCE
Grade 4	

		64.1 ACP READING/LA
		67.9 ACP SOCIAL STUDIES
		73.2 ACP MATH
		77.9 ACP SCIENCE
Grade 5		
		67.0 ACP READING/LA
		71.8 ACP SOCIAL STUDIES
		58.4 ACP MATH
		52.2 ACP SCIENCE
Other		
Grade 1		
	NORM-REFERENCED READING 40.7	
	NORM-REFERENCED MATH 43.0	
Grade 2		
	NORM-REFERENCED READING 43.7	
		57.3 NORM-REFERENCED MATH

2014-15 DIVISION 4

AEIS Rating: Met Standard

Overall SEI: 49.0

STAAR		
Grade 3		
		50.3 STAAR READING
		51.8 STAAR MATH
Grade 4		
		58.5 STAAR READING
		56.7 STAAR WRITING
	STAAR MATH 49.5	
Grade 5	l	
	STAAR READING 37.5	
		52.5 STAAR MATH
	STAAR SCIENCE 40.1	
Core ACP		
Grade 1	1	
	_	52.2 ACP READING/LA
	ACP MATH 47.1	
Grade 2		
	ACP READING/LA 42.5	
	ACP MATH 42.3	
Grade 3	ACP READING/LA 49.8	
	ACP SOCIAL STUDIES 44.6	
		53.9 ACP MATH
Crede 4	ACP SCIENCE 43.5	
Grade 4	1	55.6 ACP READING/LA
	ACP SOCIAL STUDIES 45.7	
		54.4 ACP MATH
Grade 5	ACP SCIENCE 44.8	
	1	51.0 ACP READING/LA
	ACP SOCIAL STUDIES 42.0	
	ACP MATH 44.2	
	ACP SCIENCE 35.8	
Othor		۹
Other Grade 1		
	1	56.4 NORM-REFERENCED READING
		52.4 NORM-REFERENCED MATH
Grade 2		
	NORM-REFERENCED READING 42.4	
	NORM-REFERENCED MATH 46.9	

135-EVERETTE LEE DEGOLYER ELEMENTARY SCHOOL

Overall SEI: 51.0 AEIS Rating: Met Standard

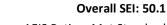
2014-15 DIVISION 2

STAAR		
Grade 3		
	STAAR READING 44.9	
	STAAR MATH 32.7	
Grade 4		
	STAAR READING 48.5	
		50.6 STAAR WRITING
	STAAR MATH 40.7	
Grade 5		
		52.9 STAAR READING
		70.0 STAAR MATH
		51.4 STAAR SCIENCE
Core ACP		
Grade 1		
		51.6 ACP READING/LA
	ACP MATH 39.9	
Grade 2		
		50.7 ACP READING/LA
	ACP MATH 42.7	
Grade 3		
	ACP READING/LA 42.2	
	ACP SOCIAL STUDIES 48.4	
	ACP MATH 37.2	
	ACP SCIENCE 41.7	
Grade 4		
		54.6 ACP READING/LA
		76.9 ACP SOCIAL STUDIES
	ACP MATH 42.2	
		55.0 ACP SCIENCE
Grade 5		
		70.0 ACP READING/LA
		69.8 ACP SOCIAL STUDIES
		71.2 ACP MATH
		52.4 ACP SCIENCE
Other		
Other Grade 1		
Graue I		51.4 NORM-REFERENCED READING
	NORM-REFERENCED MATH 43.6	
Grade 2	NORM-RELEACIOLD MATTE 43.0	
		58.9 NORM-REFERENCED READING
		62.2 NORM-REFERENCED MATH

136-L.O. DONALD ELEMENTARY SCHOOL

Overall SEI: 50.8 AEIS Rating: Met Standard





137–JULIUS DORSEY ELEMENTARY SCHOOL

2014-15 DIVISION 5

AEIS Rating: Met Standard

STAAR		
Grade 3		
		54.1 STAAR READING
	STAAR MATH 38.4	
Grade 4		
		56.2 STAAR READING
		60.2 STAAR WRITING
		51.7 STAAR MATH
Grade 5		
	STAAR READING 36.6	
	STAAR MATH 47.5	
		63.8 STAAR SCIENCE
Core ACP		
Grade 1		
	ACP READING/LA 44.1	
	ACP MATH 49.7	
Grade 2		
		50.8 ACP READING/LA
	ACP MATH 41.3	
Grade 3		
		59.0 ACP READING/LA
		65.4 ACP SOCIAL STUDIES
	ACP MATH 42.1	
		55.8 ACP SCIENCE
Grade 4		
		58.9 ACP READING/LA
	ACP SOCIAL STUDIES 43.9	
	ACP MATH 48.9	
		51.5 ACP SCIENCE
Grade 5		
	ACP READING/LA 48.8	
	ACP SOCIAL STUDIES 42.3	
		50.0 ACP MATH
		58.8 ACP SCIENCE
Other		
Grade 1		
		53.0 NORM-REFERENCED READING
		50.4 NORM-REFERENCED MATH
Grade 2		
		53.6 NORM-REFERENCED READING
	NORM-REFERENCED MATH 33.9	

139–PAUL L. DUNBAR LEARNING CENTER

Overall SEI: 48.3 AEIS Rating: Met Standard

2014-15 DIVISION	N 4	AEIS Rating: Met Standard
STAAR		
Grade 3		
	STAAR READING 46.5	
		58.0 STAAR MATH
Grade 4		
	STAAR READING 43.5	
		52.6 STAAR WRITING
		70.9 STAAR MATH
Crede C		
Grade 5		
	STAAR READING 46.9	
	STAAR MATH 49.0	
		54.8 STAAR SCIENCE
Core ACP		
Grade 1		
	ACP READING/LA 35.8	
	ACP MATH 34.9	
Grade 2		
	ACP READING/LA 44.1	
	ACP MATH 37.2	
Grade 3		
	ACP READING/LA 43.2	
	ACP SOCIAL STUDIES 43.7	
		55.3 ACP MATH
		53.9 ACP SCIENCE
Grade 4		
		52.1 ACP READING/LA
		53.7 ACP SOCIAL STUDIES
		60.1 ACP MATH
		61.2 ACP SCIENCE
Grade 5		
		51.9 ACP READING/LA
	ACP SOCIAL STUDIES 38.5	
	ACP MATH 47.1	
		54.6 ACP SCIENCE
Other		
Grade 1		
	NORM-REFERENCED READING 32.9	
	NORM-REFERENCED MATH 32.7	
Grade 2		
	NORM-REFERENCED READING 48.6	
	NORM-REFERENCED MATH 41.0	

	2013-14 School Effectiv	eness Index (SEI) Detail	
140-AMELIA EAI	RHART LEARNING CENTER		Overall SEI: 49.5
2014-15 DIVISIO	N 3		AEIS Rating: Met Standard
STAAR			
Grade 3			
		53.8 STAAR READING	
		59.2 STAAR MATH	
Grade 4			
		52.9 STAAR READING	
	STAAR WRITING 41.1		
	STAAR MATH 40.0		
Grade 5			
	STAAR READING 46.3		
		52.4 STAAR MATH	
		51.4 STAAR SCIENCE	
Core ACP			
Grade 1			
	ACP READING/LA 46.1		
	ACP MATH 46.1		
Grade 2			
		62.1 ACP READING/LA	
		57.4 ACP MATH	
Grade 3			
		55.4 ACP READING/LA	
		55.4 ACP SOCIAL STUDIES	
		52.3 ACP MATH	
		52.4 ACP SCIENCE	
Grade 4		·	
	ACP READING/LA 43.3		
	ACP SOCIAL STUDIES 47.3		

Grade 5		
		51.6 ACP READING/LA
	ACP SOCIAL STUDIES 49.4	
		55.1 ACP MATH
		50.6 ACP SCIENCE
Other		
Grade 1		
Grade 1	NORM-REFERENCED READING 46.0	
Grade 1	NORM-REFERENCED READING 46.0	
Grade 1 Grade 2		
		52.9 NORM-REFERENCED READING

ACP MATH 40.6 ACP SCIENCE 42.1

141–JILL STONE ELEMENTARY SCHOOL AT VICKERY MEADOW


2014-15 DIVISION 2

Overall SEI: 55.5 AEIS Rating: Met Standard

STAAR		
Grade 3		
		57.9 STAAR READING
		56.6 STAAR MATH
Grade 4		
		65.8 STAAR READING
	STAAR WRITING 48.1	
Crode F		55.8 STAAR MATH
Grade 5	1	53.4 STAAR READING
		59.3 STAAR MATH
		67.3 STAAR SCIENCE
Core ACP		
Grade 1		
		63.8 ACP READING/LA
	ACP MATH 32.4	
Grade 2		
	-	67.8 ACP READING/LA
	ACP MATH 42.5	
Grade 3		
		54.5 ACP READING/LA
		53.4 ACP SOCIAL STUDIES
		51.9 ACP MATH
	ACP SCIENCE 42.7	
Grade 4		
	_	56.6 ACP READING/LA
	ACP SOCIAL STUDIES 48.2	
	_	55.8 ACP MATH
C	ACP SCIENCE 45.1	
Grade 5	1	53.6 ACP READING/LA
		50.0 ACP SOCIAL STUDIES
		52.0 ACP MATH
		65.5 ACP SCIENCE
Other		
Grade 1		
		65.3 NORM-REFERENCED READING
		61.1 NORM-REFERENCED MATH
Grade 2		
	-	50.5 NORM-REFERENCED READING
		53.3 NORM-REFERENCED MATH

Overall SEI: 47.7

142–J.N. ERVIN ELEMENTARY SCHOOL 2014-15 DIVISION 5 **AEIS Rating: Improvement Required STAAR**





2014-15 DIVISION 1

Overall SEI: 52.6 AEIS Rating: Met Standard

STAAR		
Grade 3		
		52.2 STAAR READING
		53.8 STAAR MATH
Grade 4		
	STAAR READING 45.1	
STA	AAR WRITING 40.4	
Grade 5	STAAR MATH 46.4	
Graue 5		62.8 STAAR READING
		54.6 STAAR MATH
	STAAR SCIENCE 48.7	
Core ACP		
Grade 1		
		64.1 ACP READING/LA
		64.5 ACP MATH
Grade 2		
		66.1 ACP READING/LA
		63.2 ACP MATH
Grade 3	_	
	ACP READING/LA 47.9	
ACP	SOCIAL STUDIES 45.1	
		55.1 ACP MATH
	ACP SCIENCE 44.2	
Grade 4		
		50.9 ACP READING/LA
		55.4 ACP SOCIAL STUDIES
		50.7 ACP MATH 59.1 ACP SCIENCE
Grade 5		JS. I AUF SULINCE
Grades		59.3 ACP READING/LA
		54.1 ACP SOCIAL STUDIES
		58.7 ACP MATH
		56.8 ACP SCIENCE
Other		
Grade 1		
		53.4 NORM-REFERENCED READING
		56.6 NORM-REFERENCED MATH
Grade 2		
		56.2 NORM-REFERENCED READING
		54.5 NORM-REFERENCED MATH

145–STEPHEN C. FOSTER ELEMENTARY SCHOOL

2014-15 DIVISION 1

Overall SEI: 55.8 AEIS Rating: Met Standard

STAAR		
Grade 3		
		58.0 STAAR READING
		54.3 STAAR MATH
Grade 4		
	STAAR READING 41.5	
		59.5 STAAR WRITING
		59.4 STAAR MATH
Grade 5		
		62.6 STAAR READING
		63.8 STAAR MATH
		60.1 STAAR SCIENCE
Core ACP		
Grade 1		61.0 ACP READING/LA
		59.8 ACP MATH
Grade 2		
		52.8 ACP READING/LA
		51.8 ACP MATH
Grade 3		
		57.9 ACP READING/LA
	ACP SOCIAL STUDIES 43.6	
		52.2 ACP MATH
	ACP SCIENCE 46.0	
Grade 4		
		62.7 ACP READING/LA
		52.0 ACP SOCIAL STUDIES
		60.5 ACP MATH
	ACP SCIENCE 47.0	
Grade 5		
		69.3 ACP READING/LA
	ACP SOCIAL STUDIES 47.4	
		63.7 ACP MATH
		64.5 ACP SCIENCE
Other		
Grade 1		
		57.7 NORM-REFERENCED READING
		68.5 NORM-REFERENCED MATH
Grade 2		
		51.0 NORM-REFERENCED READING
	NORM-REFERENCED MATH 48.5	



2014-15 DIVISION 5

Overall SEI: 50.2 AEIS Rating: Met Standard

STAAR		
Grade 3		
		50.4 STAAR READING
		52.2 STAAR MATH
Grade 4		
	STAAR READING 41.1	
		52.5 STAAR WRITING
	STAAR MATH 42.9	
Grade 5		
		59.3 STAAR READING
		63.4 STAAR MATH
		61.1 STAAR SCIENCE
Core ACP		
Grade 1		
		50.6 ACP READING/LA
		52.1 ACP MATH
Grade 2		
	ACP READING/LA 47.3	
	ACP MATH 46.7	
Grade 3		
	ACP READING/LA 48.7	
	ACP SOCIAL STUDIES 42.4	
	ACP MATH 41.7	
	ACP SCIENCE 43.6	
Grade 4		
	ACP READING/LA 49.3	
	ACP SOCIAL STUDIES 45.0	
	ACP MATH 45.2	
	ACP SCIENCE 33.7	
Grade 5		
		60.5 ACP READING/LA
	ACP SOCIAL STUDIES 49.2	
		58.0 ACP MATH
		55.8 ACP SCIENCE
Other		
Grade 1		
	NORM-REFERENCED READING 46.8	
	NORM-REFERENCED MATH 43.6	
Grade 2		
	NORM-REFERENCED READING 49.9	
	NORM-REFERENCED MATH 49.2	

148–TOM C. GOOCH ELEMENTARY SCHOOL	Overall SEI: 54.5
2014-15 DIVISION 2	AEIS Rating: Met Standard
STAAR Grade 3	
	54.2 STAAR READING
	55.4 STAAR MATH
Grade 4	
	61.3 STAAR READING
	62.9 STAAR WRITING
STAAR MATH 47.5	
Grade 5	58.9 STAAR READING
	59.0 STAAR MATH
	65.6 STAAR SCIENCE
Core ACP	
Grade 1	
	50.1 ACP READING/LA
	51.0 ACP MATH
Grade 2	56.3 ACP READING/LA
ACP MATH 44.9	
Grade 3	
	55.1 ACP READING/LA
ACP SOCIAL STUDIES 49.7	
	54.0 ACP MATH
	55.1 ACP SCIENCE
Grade 4	59.8 ACP READING/LA
	50.1 ACP SOCIAL STUDIES
ACP MATH 48.9	
	64.5 ACP SCIENCE
Grade 5	
	62.2 ACP READING/LA
ACP SOCIAL STUDIES 41.8	
	56.0 ACP MATH
Other	59.4 ACP SCIENCE
Other Grade 1	
	51.0 NORM-REFERENCED READING
NORM-REFERENCED MATH 47.9	
Grade 2	
	52.9 NORM-REFERENCED READING

52.3 NORM-REFERENCED MATH

149–LENORE KIRK HALL ELEMENTARY SCHOOL 2014-15 DIVISION 1		Overall SEI: 52.6 IS Rating: Met Standard
STAAR		is nating. Wet standard
Grade 3		
	62.7 STAAR READING	
	58.1 STAAR MATH	
Grade 4		
	57.3 STAAR READING	
	59.3 STAAR WRITING	
STAAR MATH 45	5.8	
Grade 5		
STAAR READING 44.		
STAAR MATH		
STAAR SCIENCE	48.0	
Core ACP Grade 1		
	53.9 ACP READING/LA	
	54.1 ACP MATH	
Grade 2		
ACP READING/LA	A 49.5	
ACP MATH 42.3		
Grade 3		
	65.3 ACP READING/LA	
	63.3 ACP SOCIAL STUDIES	
	59.6 ACP MATH	
	59.7 ACP SCIENCE	
Grade 4	58.5 ACP READING/LA	
	56.5 ACP READING/LA	
ACP SOCIAL STUDIES 39.9	57.4 ACP MATH	
ACP SCIENCE 45		
Grade 5		
ACP READING/L	A 49.9	
	56.0 ACP SOCIAL STUDIES	
	58.9 ACP MATH	
	50.0 ACP SCIENCE	
Other		
Grade 1		
	51.4 NORM-REFERENCED READING	
NORM-REFERENCED MATH 4	47.1	
Grade 2		
	57.3 NORM-REFERENCED READING	
	53.4 NORM-REFERENCED MATH	

152-MARGARET B. HENDERSON ELEMENTARY SCHOOL


Overall SEI: 49.7 AEIS Rating: Met Standard

2014-15 DIVISION 1	AEIS Rating: Met Standard
STAAR	
Grade 3	
	66.3 STAAR READING
	63.3 STAAR MATH
Grade 4	
	53.3 STAAR READING
STAAR WRITING 41.3	
	56.0 STAAR MATH
Grade 5	
STAAR READING 31.8	
STAAR MATH 32.4	
STAAR SCIENCE 37.3	
Core ACP	
Grade 1	
ACP READING/LA 49.4	
ACP MATH 44.5	
Grade 2	
	51.5 ACP READING/LA
	54.2 ACP MATH
Grade 3	
	74.5 ACP READING/LA
	71.6 ACP SOCIAL STUDIES
	62.7 ACP MATH
	59.2 ACP SCIENCE
Grade 4	
	55.4 ACP READING/LA
	70.8 ACP SOCIAL STUDIES
	58.5 ACP MATH
	73.3 ACP SCIENCE
Grade 5	
ACP READING/LA 38.6	
ACP SOCIAL STUDIES 41.5	
ACP MATH 38.3	
ACP SCIENCE 33.6	
Other	
Grade 1	
NORM-REFERENCED READING 49.5	
NORM-REFERENCED MATH 43.6	
Grade 2	
NORM-REFERENCED READING 47.4	
	52.7 NORM-REFERENCED MATH

153-VICTOR H. HEXTER ELEMENTARY SCHOOL	Overall SEI: 56.4
2014-15 DIVISION 5 STAAR	AEIS Rating: Met Standard
Grade 3	
	65.3 STAAR READING
	55.0 STAAR MATH
Grade 4	
	61.6 STAAR READING
	65.8 STAAR WRITING
	61.5 STAAR MATH
Grade 5 STAAR READING 46.6	
	52.0 STAAR MATH
STAAR SCIENCE 45.1	
Core ACP	
Grade 1	
	57.3 ACP READING/LA
	64.4 ACP MATH
Grade 2	
	62.1 ACP READING/LA
Grade 3	60.4 ACP MATH
Grade 3	59.3 ACP READING/LA
	61.8 ACP SOCIAL STUDIES
	59.4 ACP MATH
	55.9 ACP SCIENCE
Grade 4	
	60.1 ACP READING/LA
	67.4 ACP SOCIAL STUDIES
	68.8 ACP MATH
	63.7 ACP SCIENCE
Grade 5 ACP READING/LA 41.3	
ACP SOCIAL STUDIES 45.2	
	56.6 ACP MATH
ACP SCIENCE 40.7	
Other	1
Grade 1	
	57.5 NORM-REFERENCED READING
	68.2 NORM-REFERENCED MATH
Grade 2	
	57.9 NORM-REFERENCED READING

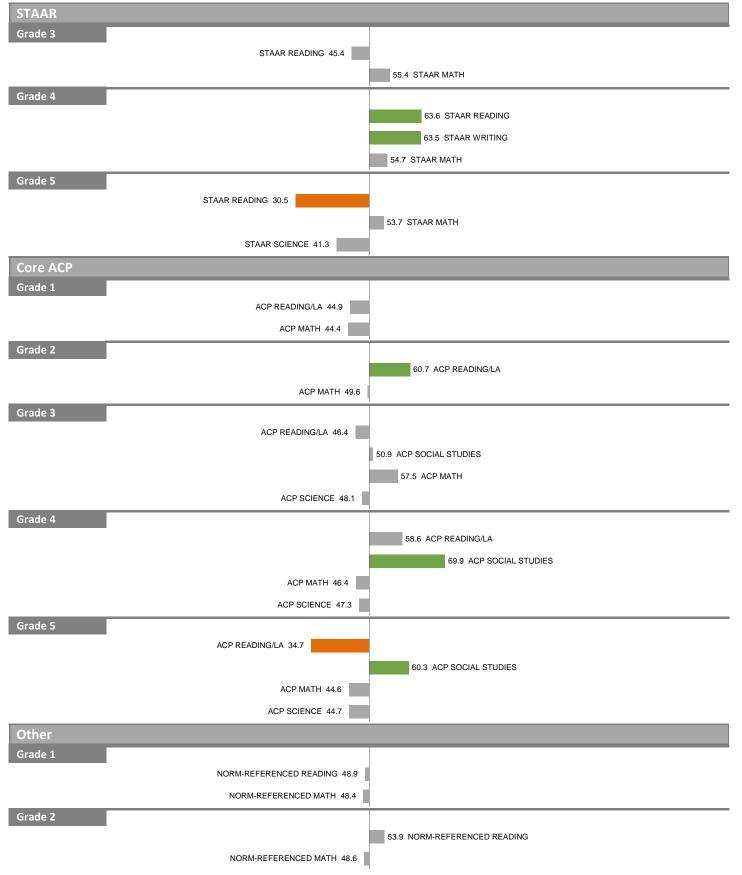


Overall SEI: 49.1 AEIS Rating: Met Standard



2014-15 DIVISION 4


Overall SEI: 50.5 AEIS Rating: Met Standard



156-NATHANIEL HAWTHORNE ELEMENTARY SCHOOL

Overall SEI: 50.0 AEIS Rating: Met Standard

2014-15 DIVISION 2 STAAR



157–JAMES S. HOGG ELEMENTARY SCHOOL

STAAR

Overall SEI: 46.7 AEIS Rating: Met Standard

2014-15 DIVISION 5

Grade 3		
	STAAR READING 40.2	
	STAAR MATH 37.0	
Grade 4		
	STAAR READING 46.2	
		52.8 STAAR WRITING
		51.7 STAAR MATH
Grade 5		
		58.1 STAAR READING
	STAAR MATH 47.8	
	STAAR MATH 47.0	
		55.1 STAAR SCIENCE
Core ACP		
Grade 1	_	
	ACP READING/LA 46.3	
	ACP MATH 32.8	
Grade 2		
		50.3 ACP READING/LA
	ACP MATH 45.0	
Grade 3		
	ACP READING/LA 36.7	
	ACP SOCIAL STUDIES 37.9	
	ACP MATH 43.8	
	ACP SCIENCE 41.2	
Grade 4		
	ACP READING/LA 47.2	
	ACP SOCIAL STUDIES 39.9	
	ACP MATH 47.9	
	ACP SCIENCE 32.1	
	ACF SCIENCE 32.1	
Grade 5		53.1 ACP READING/LA
		33.1 AGE KENDING/LA
	ACP SOCIAL STUDIES 47.3	
		51.1 ACP MATH
		57.5 ACP SCIENCE
Other		
Grade 1		
	NORM-REFERENCED READING 39.8	
	NORM-REFERENCED MATH 35.3	
Grade 2		
		51.9 NORM-REFERENCED READING
	NORM-REFERENCED MATH 46.0	

158-LIDA HOOE ELEMENTARY SCHOOL

Overall SEI: 53.2

2014-15 DIVISION 1	AEIS Rating: Met Standard
STAAR	
Grade 3	
	62.8 STAAR READING
STAAR MATH 44.5	
Grade 4	
	52.8 STAAR READING
	51.6 STAAR WRITING
	53.8 STAAR MATH
Grade 5	
	57.3 STAAR READING
	60.7 STAAR MATH
	59.0 STAAR SCIENCE
Core ACP	
Grade 1	
ACP READING/LA 44.3	
ACP MATH 45.1	
Grade 2	
ACP READING/LA 47.5	5
	56.7 ACP MATH
Grade 3	
	61.5 ACP READING/LA
	61.0 ACP SOCIAL STUDIES
	51.7 ACP MATH
	53.5 ACP SCIENCE
Grade 4	
	59.7 ACP READING/LA
	51.6 ACP SOCIAL STUDIES
	51.9 ACP MATH
ACP SCIENCE 45	9.2
Grade 5	
	57.6 ACP READING/LA
	53.6 ACP SOCIAL STUDIES
	55.2 ACP MATH
	58.7 ACP SCIENCE
Other	·
Grade 1	
NORM-REFERENCED READING 47.5	5
	51.1 NORM-REFERENCED MATH
Grade 2	
	50.2 NORM-REFERENCED READING
	54.5 NORM-REFERENCED MATH

159–L.L. HOTCHKISS ELEMENTARY SCHOOL

Overall SEI: 47.5


2014-15 DIVISION	N 2	AEIS Rating: Improvement Required
STAAR		
Grade 3		
		57.0 STAAR READING
		52.1 STAAR MATH
Grade 4		
	STAAR READING 48.5	
	STAAR WRITING 49.5	
	STAAR MATH 36.3	
Grade 5		
	STAAR READING 46.7	
	STAAR MATH 36.2	
	STAAR SCIENCE 39.4	
Core ACP Grade 1		
Grade 1		50.3 ACP READING/LA
		53.9 ACP MATH
Grade 2		
		53.6 ACP READING/LA
	ACP MATH 40.1	
Grade 3		
		59.9 ACP READING/LA
		50.1 ACP SOCIAL STUDIES
		50.1 ACP MATH
		53.5 ACP SCIENCE
Grade 4		
	ACP READING/LA 46.0	
	ACP SOCIAL STUDIES 43.8	
	ACP MATH 35.6	
	ACP SCIENCE 45.4	
Grade 5		
	ACP READING/LA 46.2	
	ACP SOCIAL STUDIES 42.4	
	ACP MATH 40.1	
	ACP SCIENCE 40.9	
Other		
Grade 1		
		53.1 NORM-REFERENCED READING
		53.0 NORM-REFERENCED MATH
Grade 2		
		50.5 NORM-REFERENCED READING
	NORM-REFERENCED MATH 45.0	

160–SAM HOUSTON ELEMENTARY SCHOOL	Overall SEI: 50.2
2014-15 DIVISION 3	AEIS Rating: Met Standard
STAAR	
Grade 3	
	62.4 STAAR READING
	64.4 STAAR MATH
Grade 4	
STAAR READING 45.3	
	50.5 STAAR WRITING
STAAR MATH 49.9 Grade 5	
Graue 5	50.2 STAAR READING
STAAR MATH 44.0	
STAAR SCIENCE 46.1	
Core ACP	
Grade 1	
	50.9 ACP READING/LA
ACP MATH 44.8	
Grade 2	
	68.4 ACP READING/LA
	68.4 ACP MATH
Grade 3	
	61.2 ACP READING/LA
	56.2 ACP SOCIAL STUDIES
	55.1 ACP MATH
	61.5 ACP SCIENCE
Grade 4	
ACP READING/LA 46.1	
	50.4 ACP SOCIAL STUDIES
ACP MATH 38.2	
ACP SCIENCE 45.5	
Grade 5	
ACP READING/LA 46.5	
ACP SOCIAL STUDIES 45.8	
ACP MATH 41.4 ACP SCIENCE 38.3	
	• • • • • • • • • • • • • • • • • • • •
Other Grade 1	
	51.1 NORM-REFERENCED READING
NORM-REFERENCED MATH 42.8	
Grade 2	۶ <u> </u>

50.2 NORM-REFERENCED MATH

NOTES: "Overall SEI" has an average of 50 and standard deviation of 5; the range for an "average" overall SEI is 45 to 55. Component SEIs (e.g. Grade 5 STAAR READING or PSAT WRITING) each have an average of 50 and standard deviation of 10; the range for an "average" component SEI is 40 to 60. Component SEIs are computed only if at least eight tests are included.

NORM-REFERENCED READING 42.1



162–STONEWALL JACKSON ELEMENTARY SCHOOL

2014-15 DIVISION 4

Overall SEI: 55.4 AEIS Rating: Met Standard

STAAR		
Grade 3		
		60.5 STAAR READING
		55.3 STAAR MATH
Grade 4		
		53.8 STAAR READING
		51.3 STAAR WRITING
		57.0 STAAR MATH
Grade 5	STAAR READING 46.4	
	STAAR MATH 47.1	
	STAAR SCIENCE 48.5	
Core ACP Grade 1		
Glade 1		57.2 ACP READING/LA
		60.9 ACP MATH
Grade 2		
		52.0 ACP READING/LA
		56.0 ACP MATH
Grade 3		
		66.9 ACP READING/LA
		60.5 ACP SOCIAL STUDIES
		66.7 ACP MATH
		65.0 ACP SCIENCE
Grade 4		
		55.0 ACP READING/LA
		74.0 ACP SOCIAL STUDIES
		56.6 ACP MATH
		61.0 ACP SCIENCE
Grade 5		
		50.6 ACP READING/LA
		57.2 ACP SOCIAL STUDIES
	ACP MATH 47.8	
	ACP SCIENCE 47.5	
Other		
Grade 1		
		61.0 NORM-REFERENCED READING
		70.1 NORM-REFERENCED MATH
Grade 2		
		56.8 NORM-REFERENCED READING

163-ALBERT S. JOHNSTON ELEMENTARY SCHOOL

2014-15 DIVISION 2

Overall SEI: 39.2 AEIS Rating: Met Standard

STAAR		
Grade 3		
	STAAR READING 36.6	
	STAAR MATH 24.6	
Grade 4		
	STAAR READING 34.3	
	STAAR WRITING 39.9	
	STAAR MATH 35.6	
Grade 5		
	STAAR READING 38.4	
	STAAR MATH 46.3	
	STAAR SCIENCE 40.4	
Core ACP		
Grade 1	_	
	ACP READING/LA 45.6	
	ACP MATH 48.9	
Grade 2	ACP READING/LA 19.9	
Grade 3	ACP MATH 36.1	
Graue 5	ACP READING/LA 34.9	
	ACP SOCIAL STUDIES 31.5	
	ACP MATH 20.3	
	ACP SCIENCE 30.1	
Grade 4		
	ACP READING/LA 42.2	
		51.2 ACP SOCIAL STUDIES
	ACP MATH 39.1	-
	ACP SCIENCE 32.8	
Grade 5		
	ACP READING/LA 43.4	
	ACP SOCIAL STUDIES 41.3	
	ACP MATH 40.1	
	ACP SCIENCE 44.7	
Other		
Grade 1		
	NORM-REFERENCED READING 42.8	
	NORM-REFERENCED MATH 36.9	
Grade 2		
	NORM-REFERENCED READING 32.5	
	NORM-REFERENCED MATH 41.9	

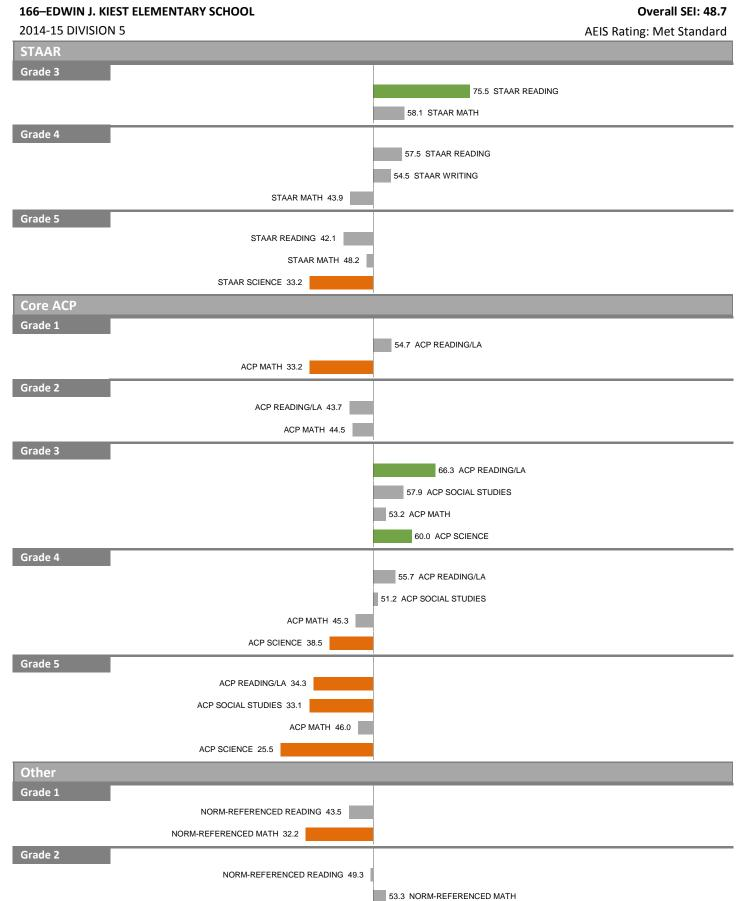
164–ANSON JONES ELEMENTARY SCHOOL

Overall SEI: 51.3 AEIS Rating: Met Standard

2014-15 DIVISION 1

STAAR

Grade 3		
	STAAR READING 49.6	
	STAAR MATH 44.2	
Grade 4		
	-	55.2 STAAR READING
		54.6 STAAR WRITING
	STAAR MATH 47.6	
Grade 5		
	•	50.4 STAAR READING
		59.9 STAAR MATH
		53.9 STAAR SCIENCE
Core ACP		
Grade 1		
	ACP READING/LA 42.2	
		55.3 ACP MATH
Grade 2	·	
	ACP READING/LA 37.6	
	ACP MATH 40.5	
Grade 3	1	
		52.1 ACP READING/LA
	ACP SOCIAL STUDIES 47.3	
	ACP MATH 49.3	
	ACP SCIENCE 46.8	
Grade 4		
		66.8 ACP READING/LA
		72.9 ACP SOCIAL STUDIES
	ACP MATH 47.3	
	ACP SCIENCE 48.5	
Grade 5		
	•	57.8 ACP READING/LA
	ACP SOCIAL STUDIES 44.5	
		60.0 ACP MATH
	ACP SCIENCE 48.2	
Other		
Grade 1		
	NORM-REFERENCED READING 38.8	
		63.5 NORM-REFERENCED MATH
Grade 2	I	
	NORM-REFERENCED READING 49.6	
		53.9 NORM-REFERENCED MATH



167-KLEBERG ELEMENTARY SCHOOL

2014-15 DIVISION 5

Overall SEI: 51.7 AEIS Rating: Met Standard

STAAR		
Grade 3		
		54.5 STAAR READING
		51.2 STAAR MATH
Grade 4		
		53.4 STAAR READING
	STAAR WRITING 45.2	
Cuede 5		52.0 STAAR MATH
Grade 5	STAAR READING 47.6	
		54.7 STAAR MATH
		56.5 STAAR SCIENCE
Core ACP		
Grade 1		
	ACP READING/LA 47.2	
	ACP MATH 39.8	
Grade 2		
		54.0 ACP READING/LA
		51.7 ACP MATH
Grade 3		
		50.6 ACP READING/LA
	ACP SOCIAL STUDIES 46.9	_
		52.0 ACP MATH
	ACP SCIENCE 47.9	
Grade 4		
		56.0 ACP READING/LA 55.2 ACP SOCIAL STUDIES
		51.7 ACP MATH
	ACP SCIENCE 46.8	
Grade 5	AUF SULINE 40.0	
erade 5		54.3 ACP READING/LA
		52.3 ACP SOCIAL STUDIES
		62.2 ACP MATH
		56.9 ACP SCIENCE
Other		
Grade 1		
	NORM-REFERENCED READING 45.2	
	NORM-REFERENCED MATH 46.2	
Grade 2		
		61.8 NORM-REFERENCED READING
		57.4 NORM-REFERENCED MATH

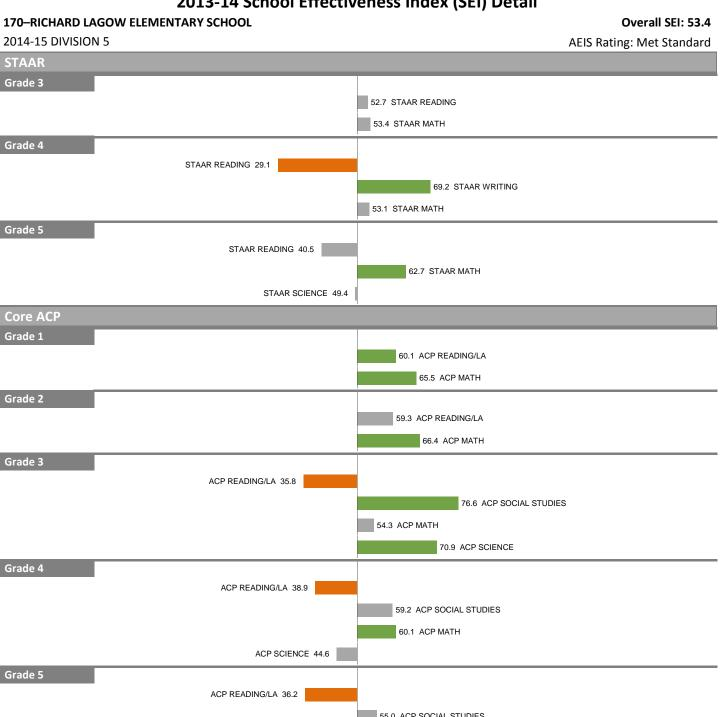
168–OBADIAH KNIGHT ELEMENTARY SCHOOL	Overall SEI: 55.8
2014-15 DIVISION 1	AEIS Rating: Met Standard
STAAR	
Grade 3	
	70.2 STAAR READING
	71.7 STAAR MATH
Grade 4	
	56.8 STAAR READING
	54.7 STAAR WRITING
	50.1 STAAR MATH
Grade 5	
	59.0 STAAR READING
STAAR MATH 46.2	
	59.6 STAAR SCIENCE
Core ACP	
Grade 1	
	57.8 ACP READING/LA
	61.7 ACP MATH
Grade 2	
	55.2 ACP READING/LA
	53.4 ACP MATH
0	
Grade 3	69.6 ACP READING/LA
	57.0 ACP SOCIAL STUDIES
	67.7 ACP MATH
ACP SCIENCE 36.7	
Grade 4	
	56.5 ACP READING/LA
ACP SOCIAL STUDIES 46.7	
	54.4 ACP MATH
ACP SCIENCE 45.2	
Grade 5	
	60.7 ACP READING/LA
ACP SOCIAL STUDIES 48.	5
ACP MATH 39.9	
	55.8 ACP SCIENCE
Other	
Grade 1	
	52.0 NORM-REFERENCED READING
Curde 2	61.9 NORM-REFERENCED MATH
Grade 2	
	51.3 NORM-REFERENCED READING
	57.6 NORM-REFERENCED MATH

169–ARTHUR KRAMER ELEMENTARY SCHOOL

2014-15 DIVISION 3

Overall SEI: 50.7 AEIS Rating: Met Standard

STAAR	
Grade 3	
	57.8 STAAR READING
STAAR MATH 42	2.0
Grade 4	
	53.6 STAAR READING
STAAR WRITING	
STAAR MATH Grade 5	44./
	56.9 STAAR READING
STAAR MATH 4	
	60.6 STAAR SCIENCE
Core ACP	
Grade 1	
	56.8 ACP READING/LA
	62.2 ACP MATH
Grade 2	
ACP READING/L	
ACP MAT	TH 47.5
Grade 3	
	51.3 ACP READING/LA
ACP MAT	51.5 ACP SOCIAL STUDIES
ACP MAI	
Grade 4	
ACP READING/L	A 47.0
	56.6 ACP SOCIAL STUDIES
ACP MATH 4	13.2
	55.0 ACP SCIENCE
Grade 5	
	57.2 ACP READING/LA
ACP SOCIAL STUDIE	ES 47.6
ACP MATH 4	44.1
	54.9 ACP SCIENCE
Other	
Grade 1	
	53.7 NORM-REFERENCED READING
	64.6 NORM-REFERENCED MATH
Grade 2 NORM-REFERENCED READ	
NORM-REFERENCED REAL	



55.0 ACP SOCIAL STUDIES 66.5 ACP MATH 59.3 ACP SCIENCE Other Grade 1 61.5 NORM-REFERENCED READING 61.5 NORM-REFERENCED MATH Grade 2 NORM-REFERENCED READING 49.3

54.2 NORM-REFERENCED MATH

171–LAKEWOOD ELEMENTARY SCHOOL

2014-15 DIVISION 4

Overall SEI: 57.3 AEIS Rating: Met Standard

STAAR	
Grade 3	
	59.2 STAAR READING
	50.8 STAAR MATH
Grade 4	
	58.6 STAAR READING
	58.2 STAAR WRITING
Grade 5	56.4 STAAR MATH
Glades	69.6 STAAR READING
	55.3 STAAR MATH
	52.7 STAAR SCIENCE
Core ACP	
Grade 1	
	50.0 ACP READING/LA
	59.1 ACP MATH
Grade 2	
	54.4 ACP READING/LA
	57.3 ACP MATH
Grade 3	
	61.2 ACP READING/LA
	58.7 ACP SOCIAL STUDIES
	60.4 ACP MATH
	62.1 ACP SCIENCE
Grade 4	
	53.9 ACP READING/LA
	63.0 ACP SOCIAL STUDIES
	60.8 ACP MATH
Grade 5	63.5 ACP SCIENCE
Grade 5	62.7 ACP READING/LA
	64.3 ACP SOCIAL STUDIES
	62.5 ACP MATH
	59.3 ACP SCIENCE
Other	
Grade 1	
	60.4 NORM-REFERENCED READING
	63.0 NORM-REFERENCED MATH
Grade 2	·
	56.8 NORM-REFERENCED READING
	57.5 NORM-REFERENCED MATH

172–JIMMIE TYLER BRASHEAR ELEMENTARY SCHOOL

Overall SEI: 53.8 AEIS Rating: Met Standard

2014-15 DIVISIO	N 1	AEIS Rating: Met Standard
STAAR		
Grade 3		
		52.4 STAAR READING
		51.0 STAAR MATH
Grade 4		
	-	66.8 STAAR READING
		65.6 STAAR WRITING
		52.9 STAAR MATH
Grade 5		
	STAAR READING 39.3	
	STAAR MATH 47.3	
	STAAR SCIENCE 38.2	
Core ACP Grade 1		
Grade I		58.1 ACP READING/LA
		58.9 ACP MATH
Grade 2		
		55.5 ACP READING/LA
		60.2 ACP MATH
Grade 3		
		54.6 ACP READING/LA
		53.8 ACP SOCIAL STUDIES
		58.5 ACP MATH
		54.9 ACP SCIENCE
Grade 4		
		60.2 ACP READING/LA
		51.9 ACP SOCIAL STUDIES
	ACP MATH 46.3	
	ACP SCIENCE 41.4	
Grade 5		
		54.2 ACP READING/LA
		70.2 ACP SOCIAL STUDIES
		60.4 ACP MATH
	ACP SCIENCE 45.4	
Othor		
Other Grade 1		
Glaue 1	1	56.1 NORM-REFERENCED READING
o		57.3 NORM-REFERENCED MATH
Grade 2	I	
		56.7 NORM-REFERENCED READING
		66.8 NORM-REFERENCED MATH

Overall SEI: 52.7	
AEIS Rating: Met Standard	

2014-15 DIVISION 3

STAAR	
Grade 3	
	53.5 STAAR READING
	56.2 STAAR MATH
Grade 4	
	50.2 STAAR READING
	55.2 STAAR WRITING
STAAR MATH 49.6 Grade 5	
Grade 5	57.7 STAAR READING
STAAR MATH 49.3	
STAAR SCIENCE 46.7	
Core ACP	
Grade 1	
	52.5 ACP READING/LA
ACP MATH 45.4	
Grade 2	
	57.7 ACP READING/LA
	59.7 ACP MATH
Grade 3	
	50.2 ACP READING/LA
ACP SOCIAL STUDIES 45.9	
	50.6 ACP MATH
ACP SCIENCE 47.9	
Grade 4	
	50.2 ACP READING/LA
ACP SOCIAL STUDIES 49.7	
	57.2 ACP MATH
	54.1 ACP SCIENCE
Grade 5	
ACP READING/LA 46.5	
ACP SOCIAL STUDIES 43.7	
ACP MATH 43.4	
ACP SCIENCE 42.2	
Other	
Grade 1	59.7 NORM-REFERENCED READING
NORM-REFERENCED MATH 48.8	33.1 NORMENCEI ENCINCED READING
Grade 2	
	53.6 NORM-REFERENCED READING
	70.5 NORM-REFERENCED MATH

174-ROBERT E. LEE ELEMENTARY SCHOOL

2014-15 DIVISION 4

Overall SEI: 50.7 AEIS Rating: Met Standard

STAAR		
Grade 3		
		52.2 STAAR READING
	STAAR MATH 42.0	
Grade 4		
		59.4 STAAR READING
	STAAR WRITING 49.7	
		61.8 STAAR MATH
Grade 5		
		58.6 STAAR READING
	STAAR MATH 43.5	
	STAAR SCIENCE 44.3	
Core ACP		
Grade 1		
		57.0 ACP READING/LA
		59.3 ACP MATH
Grade 2		
	ACP READING/LA 39.8	
	ACP MATH 42.2	
Grade 3	I	
	ACP READING/LA 49.2	
	ACP SOCIAL STUDIES 40.8	
	ACP MATH 39.4	
	ACP SCIENCE 41.8	
Grade 4		
		54.2 ACP READING/LA
		51.0 ACP SOCIAL STUDIES
		50.2 ACP MATH
		54.2 ACP SCIENCE
Grade 5	I	
		55.4 ACP READING/LA
		63.5 ACP SOCIAL STUDIES
	ACP MATH 42.5	
	ACP SCIENCE 40.4	
Other		
Grade 1		
		64.2 NORM-REFERENCED READING
		54.6 NORM-REFERENCED MATH
Grade 2	I	
	NORM-REFERENCED READING 44.0	
	NORM-REFERENCED MATH 44.3	

175–UMPHREY LEE ELEMENTARY SCHOOL

Overall SEI: 34.0


2014-15 DIVISION 1 **AEIS Rating: Improvement Required STAAR** Grade 3 STAAR READING 12.7 STAAR MATH 20.1 Grade 4 STAAR READING 44.8 STAAR WRITING 45.6 STAAR MATH 36.7 Grade 5 STAAR SCIENCE 33.9 Core ACP Grade 1 ACP READING/LA 34.0 ACP MATH 40.6 Grade 2 ACP READING/LA 38.9 ACP MATH 40.1 Grade 3 ACP READING/LA 14.0 ACP SOCIAL STUDIES 19.2 ACP MATH 21.6 ACP SCIENCE 28.9 Grade 4 ACP READING/LA 39.1 ACP SOCIAL STUDIES 43.7 ACP MATH 34.6 ACP SCIENCE 34.4 Grade 5 ACP READING/LA 22.5 ACP SOCIAL STUDIES 31.4 ACP MATH 13.4 ACP SCIENCE 32.8 Other Grade 1 NORM-REFERENCED READING 23.9 NORM-REFERENCED MATH 23.4 Grade 2 NORM-REFERENCED READING 39.0 NORM-REFERENCED MATH 39.7

Overall SEI: 45.2

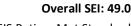
176–JACK LOWE, SR. ELEMENTARY SCHOOL

2014-15 DIVISION 2

AEIS Rating: Improvement Required



177–WILLIAM LIPSCOMB ELEMENTARY SCHOOL



AEIS Rating: Met Standard

2014-15 DIVISION 4 **STAAR** Grade 3 58.9 STAAR READING 53.6 STAAR MATH Grade 4 STAAR READING 49.2 STAAR WRITING 47.9 STAAR MATH 32.9 Grade 5 STAAR READING 49.2 STAAR MATH 32.8 53.4 STAAR SCIENCE Core ACP Grade 1 ACP READING/LA 43.5 ACP MATH 48.0 Grade 2 54.0 ACP READING/LA ACP MATH 47.6 Grade 3 50.7 ACP READING/LA 53.0 ACP SOCIAL STUDIES 54.6 ACP MATH 55.8 ACP SCIENCE Grade 4 ACP READING/LA 47.1 ACP SOCIAL STUDIES 49.7 ACP MATH 34.3 56.9 ACP SCIENCE Grade 5 57.3 ACP READING/LA ACP SOCIAL STUDIES 45.8 ACP MATH 35.8 ACP SCIENCE 47.8 Other Grade 1 52.6 NORM-REFERENCED READING NORM-REFERENCED MATH 49.3 Grade 2 56.7 NORM-REFERENCED READING 51.2 NORM-REFERENCED MATH

178–H.I. HOLLAND ELEMENTARY SCHOOL AT LISBON

2014-15 DIVISION 4

Overall SEI: 50.2 AEIS Rating: Met Standard

		Ū
STAAR		
Grade 3		
		58.7 STAAR READING
		53.0 STAAR MATH
Grade 4		
		66.2 STAAR READING
		56.3 STAAR WRITING
		67.5 STAAR MATH
Grade 5		
	STAAR READING 40.7	
	STAAR MATH 48.3	
	STAAR SCIENCE 43.9	
Core ACP		
Grade 1		
	ACP READING/LA 37.4	
	ACP MATH 26.2	
Grade 2		
	ACP READING/LA 41.3	
	ACP MATH 46.8	
Grade 3		
		62.4 ACP READING/LA
		50.1 ACP SOCIAL STUDIES
		51.7 ACP MATH
		51.5 ACP SCIENCE
Grade 4		
		61.8 ACP READING/LA
	ACP SOCIAL STUDIES 42.4	
		66.3 ACP MATH
	ACP SCIENCE 45.0	
Grade 5		
	ACP READING/LA 48.3	
	ACP SOCIAL STUDIES 35.5	
		57.6 ACP MATH
		50.5 ACP SCIENCE
Other		
Grade 1		
	NORM-REFERENCED READING 37.9	
	NORM-REFERENCED MATH 38.0	
Grade 2		
	NORM-REFERENCED READING 48.3	
		52.8 NORM-REFERENCED MATH

180–B.H. MACON ELEMENTARY SCHOOL

2014-15 DIVISION 5

Overall SEI: 47.8 AEIS Rating: Met Standard

STAAR Grade 3 STAAR READING 43.9 STAAR MATH 42.5 Grade 4 STAAR READING 47.5 52.7 STAAR WRITING 50.1 STAAR MATH Grade 5 53.2 STAAR READING STAAR MATH 38.0 STAAR SCIENCE 42.8 Core ACP Grade 1 ACP READING/LA 49.0 50.6 ACP MATH Grade 2 ACP READING/LA 43.1 ACP MATH 41.5 Grade 3 ACP READING/LA 48.2 ACP SOCIAL STUDIES 45.3 ACP MATH 48.4 ACP SCIENCE 46.7 Grade 4 54.6 ACP READING/LA 61.6 ACP SOCIAL STUDIES 55.3 ACP MATH 52.1 ACP SCIENCE Grade 5 ACP READING/LA 48.6 ACP SOCIAL STUDIES 38.2 ACP MATH 45.0 ACP SCIENCE 42.8 Other Grade 1 51.7 NORM-REFERENCED READING 55.1 NORM-REFERENCED MATH Grade 2 51.0 NORM-REFERENCED READING NORM-REFERENCED MATH 39.2

181–MAPLE LAWN ELEMENTARY SCHOOL

Overall SEI: 52.2 AEIS Rating: Met Standard

2014-15 DIVISION 3

STAAR

Grade 3		
	STAAR READING 46.8	
	STAAR MATH 41.4	
Grade 4		
		51.6 STAAR READING
		54.4 STAAR WRITING
		53.1 STAAR MATH
Grade 5		
		60.4 STAAR READING
	STAAR MATH 46.1	
		62.2 STAAR SCIENCE
Core ACP		
Grade 1		
	ACP READING/LA 49.8	
		56.1 ACP MATH
Grade 2		
		58.2 ACP READING/LA
		58.9 ACP MATH
Grade 3		
		50.9 ACP READING/LA
		51.4 ACP SOCIAL STUDIES
	ACP MATH 38.0	
	ACP SCIENCE 43.9	
Grade 4		
	ACP READING/LA 49.0	
	-	58.3 ACP SOCIAL STUDIES
		53.9 ACP MATH
		56.2 ACP SCIENCE
Grade 5		
Sidde 5		56.1 ACP READING/LA
		63.7 ACP SOCIAL STUDIES
	ACP MATH 49.2	
	AUP WATH 49.2	
		59.6 ACP SCIENCE
Other		
Grade 1		
	NORM-REFERENCED READING 47.4	
	NORM-REFERENCED MATH 45.3	
Grade 2		
		60.1 NORM-REFERENCED READING
		58.6 NORM-REFERENCED MATH

182-HERBERT MARCUS ELEMENTARY SCHOOL

2014-15 DIVISION 2

Overall SEI: 52.7 AEIS Rating: Met Standard

STAAR	
Grade 3	
	54.6 STAAR READING
	54.4 STAAR MATH
Grade 4	
STAAR R	READING 49.1
STAAR WRITIN	ING 43.2
	51.6 STAAR MATH
Grade 5	
	52.9 STAAR READING
	62.7 STAAR MATH
	52.0 STAAR SCIENCE
Core ACP	
Grade 1	
ACP READI	ING/LA 46.9
	54.1 ACP MATH
Grade 2	
ACP REAL	ADING/LA 48.9
	60.0 ACP MATH
Grade 3	
ACP READING/	G/LA 43.5
	55.8 ACP SOCIAL STUDIES
	59.6 ACP MATH
	54.1 ACP SCIENCE
Grade 4	
	53.4 ACP READING/LA
ACP SOCIAL S	STUDIES 48.4
AC	CP MATH 49.3
	54.4 ACP SCIENCE
Grade 5	
	50.7 ACP READING/LA
	58.3 ACP SOCIAL STUDIES
	56.1 ACP MATH
	59.5 ACP SCIENCE
Other	
Grade 1	
NORM-REFERENCED R	READING 48.9
NORM-REFERENCE	ED MATH 48.4
Grade 2	
	57.5 NORM-REFERENCED READING
	62.6 NORM-REFERENCED MATH

183-THOMAS L. MARSALIS ELEMENTARY SCHOOL

Overall SEI: 47.1 AEIS Rating: Met Standard

2014-15 DIVISION 4

STAAR	
Grade 3	
STAAR READING 40.6	
STAAR MATH 42.7	
Grade 4	
STAAR READING 42.7	
STAAR WRITING 47.7	
STAAR MATH 44.8	
Grade 5	
STAAR READING 49.4	
STAAR MATH 47.4	
STAAR SCIENCE 44.3	
Core ACP Grade 1	
Grade 1	54.2 ACP READING/LA
	57.6 ACP MATH
Grade 2	
ACP READING/LA 46.4	
_	58.1 ACP MATH
Grade 3	
	51.1 ACP READING/LA
	60.3 ACP SOCIAL STUDIES
	50.0 ACP MATH
	62.4 ACP SCIENCE
Grade 4	
	50.1 ACP READING/LA
ACP SOCIAL STUDIES 36.3	
ACP MATH 40.1	
ACP SCIENCE 33.6	
Grade 5	
	56.8 ACP READING/LA
	63.0 ACP SOCIAL STUDIES
ACP MATH 47.7	
	50.2 ACP SCIENCE
Other	
Grade 1	
NORM-REFERENCED READING 46.6	
Grade 2	
NORM-REFERENCED READING 42.1	
NORM-REFERENCED MATH 47.9	

184–BEN MILAM ELEMENTARY SCHOOL

Overall SEI: 54.2	
Dation Mat Chandand	

2014-15 DIVISION 3 AEIS Rating: Met Standard **STAAR** Grade 3 52.6 STAAR READING 56.3 STAAR MATH Grade 4 53.7 STAAR READING 68.8 STAAR WRITING STAAR MATH 47.3 Grade 5 55.8 STAAR READING 56.8 STAAR MATH 54.9 STAAR SCIENCE Core ACP Grade 1 57.5 ACP READING/LA 60.5 ACP MATH Grade 2 59.0 ACP READING/LA 62.8 ACP MATH Grade 3 52.8 ACP READING/LA 53.2 ACP SOCIAL STUDIES 54.7 ACP MATH ACP SCIENCE 48.6 Grade 4 57.1 ACP READING/LA 51.7 ACP SOCIAL STUDIES ACP MATH 45.8 ACP SCIENCE 47.2 Grade 5 57.5 ACP READING/LA 50.4 ACP SOCIAL STUDIES 53.8 ACP MATH ACP SCIENCE 45.4 Other Grade 1 NORM-REFERENCED READING 46.9 52.2 NORM-REFERENCED MATH Grade 2 56.8 NORM-REFERENCED READING 62.3 NORM-REFERENCED MATH

185–WILLIAM B. MILLER ELEMENTARY SCHOOL

2014-15 DIVISION 2

Overall SEI: 50.8 AEIS Rating: Met Standard

STAAR Grade 3 STAAR READING 47.6 STAAR MATH 45.0 Grade 4 STAAR READING 38.8 STAAR WRITING 46.7 STAAR MATH 46.8 Grade 5 STAAR READING 44.6 60.7 STAAR MATH 52.0 STAAR SCIENCE Core ACP Grade 1 58.5 ACP READING/LA 61.7 ACP MATH Grade 2 63.3 ACP READING/LA 69.9 ACP MATH Grade 3 ACP READING/LA 40.6 ACP SOCIAL STUDIES 41.2 54.2 ACP MATH ACP SCIENCE 38.9 Grade 4 ACP READING/LA 48.0 ACP SOCIAL STUDIES 46.6 ACP MATH 48.6 ACP SCIENCE 44.7 Grade 5 59.4 ACP READING/LA 57.0 ACP SOCIAL STUDIES 61.8 ACP MATH 54.6 ACP SCIENCE Other Grade 1 53.5 NORM-REFERENCED READING 58.1 NORM-REFERENCED MATH Grade 2 54.5 NORM-REFERENCED READING 54.3 NORM-REFERENCED MATH

186-ROGER Q. MILLS ELEMENTARY SCHOOL

2014-15 DIVISION 2

Overall SEI: 41.0

AEIS Rating: Improvement Required

STAAR		
Grade 3		
	STAAR READING 42.1	
	STAAR MATH 41.7	
Grade 4		
	STAAR READING 45.2	
	STAAR WRITING 34.4	
	STAAR MATH 30.0	
Grade 5		
	STAAR READING 35.9	
	STAAR MATH 34.7	
	STAAR SCIENCE 37.8	
Core ACP		
Grade 1		
	ACP READING/LA 36.0	
	ACP MATH 41.5	
Grade 2		
	ACP READING/LA 39.5	
Creade 2		51.3 ACP MATH
Grade 3	ACP READING/LA 45.6	
	ACP SOCIAL STUDIES 42.1	
	ACP MATH 44.8	
	ACP SCIENCE 43.2	
Grade 4	AUF SUIENUE 43.2	
Glade 4	ACP READING/LA 32.1	
	ACP SOCIAL STUDIES 38.8	
	ACP MATH 31.9	
	ACP SCIENCE 40.5	
Grade 5		
	ACP READING/LA 43.5	
	ACP SOCIAL STUDIES 43.5	
	ACP MATH 40.5	
	ACP SCIENCE 38.7	
Other		
Grade 1		
	NORM-REFERENCED READING 35.6	
	NORM-REFERENCED MATH 37.3	
Grade 2		
	NORM-REFERENCED READING 49.8	
	NORM-REFERENCED MATH 46.5	

187–NANCY MOSELEY ELEMENTARY SCHOOL

2014-15 DIVISION 5

Overall SEI: 55.9 AEIS Rating: Met Standard

STAAR	
Grade 3	
	52.9 STAAR READING
	64.0 STAAR MATH
Grade 4	
	55.3 STAAR READING
	56.0 STAAR WRITING
	56.3 STAAR MATH
Grade 5	
	53.9 STAAR READING
	52.8 STAAR MATH
	54.4 STAAR SCIENCE
Core ACP	
Grade 1	
	52.9 ACP READING/LA
	57.1 ACP MATH
Grade 2	
	63.7 ACP READING/LA
	61.3 ACP MATH
Grade 3	
	58.0 ACP READING/LA
	59.7 ACP SOCIAL STUDIES
	57.5 ACP MATH
	52.7 ACP SCIENCE
Grade 4	
	58.4 ACP READING/LA
ACP SOCIAL STUDIES 47.9	
	53.0 ACP MATH
	50.4 ACP SCIENCE
Grade 5	
	55.9 ACP READING/LA
	51.8 ACP SOCIAL STUDIES
	50.4 ACP MATH
	54.6 ACP SCIENCE
Other	
Grade 1	
	59.3 NORM-REFERENCED READING
	61.7 NORM-REFERENCED MATH
Grade 2	
	61.5 NORM-REFERENCED READING
	60.2 NORM-REFERENCED MATH

Overall SEI: 53.6

188–MOUNT AUBURN ELEMENTARY SCHOOL

2014-15 DIVISION 4

2014-15 DIVISION 4	AEIS Rating: Met Standard
STAAR	
Grade 3	
	54.9 STAAR READING
	52.5 STAAR MATH
Core ACP	
Grade 1	
	64.6 ACP READING/LA
	56.6 ACP MATH
Grade 2	
	52.2 ACP READING/LA
	64.6 ACP MATH
Grade 3	
	57.1 ACP READING/LA
	60.4 ACP SOCIAL STUDIES
ACP MATH 48	8
	53.2 ACP SCIENCE
Other	
Grade 1	
	56.4 NORM-REFERENCED READING
	50.7 NORM-REFERENCED MATH
Grade 2	
NORM-REFERENCED READING 46.9	
	58.0 NORM-REFERENCED MATH

189–CLARA OLIVER ELEMENTARY SCHOOL

2014-15 DIVISION 4

Overall SEI: 46.8

AEIS Rating: Improvement Required

STAAR		
Grade 3		
	STAAR READING 37.0	
	STAAR MATH 28.4	
Grade 4		
	STAAR READING 49.4	
		50.3 STAAR WRITING
		56.2 STAAR MATH
Grade 5		
		62.1 STAAR READING
		65.2 STAAR MATH
	STAAR SCIENCE 46.7	
Core ACP		
Grade 1		
	ACP READING/LA 49.9	
	ACP MATH 35.7	
Grade 2	ACP READING/LA 40.4	
Grade 3	ACP MATH 30.8	
	ACP READING/LA 37.6	
	ACP SOCIAL STUDIES 41.8	
	ACP MATH 33.5	
	ACP SCIENCE 30.4	
Grade 4		
	•	57.5 ACP READING/LA
		50.3 ACP SOCIAL STUDIES
		50.9 ACP MATH
	ACP SCIENCE 49.8	-
Grade 5		
	ACP READING/LA 48.3	
		64.9 ACP SOCIAL STUDIES
		52.6 ACP MATH
		57.8 ACP SCIENCE
Other		
Grade 1		
	NORM-REFERENCED READING 45.8	
	NORM-REFERENCED MATH 40.0	
Grade 2		
	NORM-REFERENCED READING 44.9	
	NORM-REFERENCED MATH 33.3	

2014-15 DIVISION 1 **STAAR** Grade 3 53.4 STAAR READING STAAR MATH 49.3 Grade 4 63.9 STAAR READING 62.2 STAAR WRITING 68.9 STAAR MATH Grade 5 61.2 STAAR READING 62.5 STAAR MATH 60.9 STAAR SCIENCE Core ACP Grade 1 62.1 ACP READING/LA 51.8 ACP MATH Grade 2 ACP READING/LA 39.8 ACP MATH 49.1 Grade 3 51.8 ACP READING/LA ACP SOCIAL STUDIES 49.8 ACP MATH 45.7 ACP SCIENCE 32.4 Grade 4 60.1 ACP READING/LA 55.6 ACP SOCIAL STUDIES 60.3 ACP MATH ACP SCIENCE 39.0 Grade 5 59.8 ACP READING/LA 66.8 ACP SOCIAL STUDIES 60.8 ACP MATH 56.0 ACP SCIENCE Other Grade 1 65.6 NORM-REFERENCED READING NORM-REFERENCED MATH 49.0 Grade 2 NORM-REFERENCED READING 47.6

NOTES: "Overall SEI" has an average of 50 and standard deviation of 5; the range for an "average" overall SEI is 45 to 55. Component SEIs (e.g. Grade 5 STAAR READING or PSAT WRITING) each have an average of 50 and standard deviation of 10; the range for an "average" component SEI is 40 to 60. Component SEIs are computed only if at least eight tests are included.

NORM-REFERENCED MATH 48.4

190–GEORGE PEABODY ELEMENTARY SCHOOL

AEIS Rating: Met Standard

191–ELISHA M. PEASE ELEMENTARY SCHOOL

Overall SEI: 50.8

2014-15 DIVISION 4 **AEIS Rating: Improvement Required STAAR** Grade 3 STAAR READING 16.2 STAAR MATH 28.8 Grade 4 STAAR READING 46.7 STAAR WRITING 44.0 STAAR MATH 45.9 Grade 5 53.1 STAAR READING STAAR MATH 40.9 STAAR SCIENCE 39.3 Core ACP Grade 1 69.2 ACP READING/LA 72.4 ACP MATH Grade 2 ACP READING/LA 33.3 ACP MATH 42.0 Grade 3 ACP READING/LA 38.5 ACP SOCIAL STUDIES 44.6 ACP MATH 36.3 50.2 ACP SCIENCE Grade 4 61.9 ACP READING/LA 51.1 ACP SOCIAL STUDIES ACP MATH 44.2 51.7 ACP SCIENCE Grade 5 ACP READING/LA 48.9 ACP SOCIAL STUDIES 46.8 ACP MATH 42.2 ACP SCIENCE 47.2 Other Grade 1 91.4 NORM-REFERENCED READING 85.1 NORM-REFERENCED MATH Grade 2 71.6 NORM-REFERENCED READING 57.6 NORM-REFERENCED MATH

192–JOHN F. PEELER ELEMENTARY SCHOOL

Overall SEI: 49.2 AEIS Rating: Met Standard

2014-15 DIVISION 5

STAAR		
Grade 3		
	STAAR READING 42.5	
	STAAR MATH 31.8	
Grade 4		
	STAAR READING 46.7	
	STAAR WRITING 41.6	
		59.0 STAAR MATH
Grade 5		
		55.2 STAAR READING
		59.3 STAAR MATH
	STAAR SCIENCE 47.7	
Core ACP		
Grade 1		
	ACP READING/LA 35.8	_
		52.0 ACP MATH
Grade 2		
		59.9 ACP READING/LA
		54.4 ACP MATH
Grade 3	ACP READING/LA 47.5	
	AUT READINGIER 41.3	55.8 ACP SOCIAL STUDIES
	ACP MATH 40.7	U.S. ACF SOCIAL STUDIES
		58.5 ACP SCIENCE
Grade 4		JUJ AUF SULHUL
	ACP READING/LA 43.1	
	ACP SOCIAL STUDIES 46.5	
		55.9 ACP MATH
		51.5 ACP SCIENCE
Grade 5		
		51.1 ACP READING/LA
		50.6 ACP SOCIAL STUDIES
		55.8 ACP MATH
	ACP SCIENCE 40.9	
Other		
Grade 1		
	NORM-REFERENCED READING 45.5	
	NORM-REFERENCED MATH 44.9	
Grade 2		
		53.8 NORM-REFERENCED READING

58.0 NORM-REFERENCED MATH



2014-15 DIVISION 3

Overall SEI: 59.4 AEIS Rating: Met Standard

STAAR		
Grade 3		
		57.6 STAAR READING
		58.9 STAAR MATH
Grade 4		
		53.2 STAAR READING
		51.8 STAAR WRITING
		59.7 STAAR MATH
Grade 5		
		62.3 STAAR READING
		63.0 STAAR MATH
		59.9 STAAR SCIENCE
Core ACP		
Grade 1		
		74.1 ACP READING/LA
		72.6 ACP MATH
Grade 2		
	ACP READING/LA 49.9	
		56.1 ACP MATH
Grade 3	1	
		65.1 ACP READING/LA
		74.3 ACP SOCIAL STUDIES
		62.2 ACP MATH
		74.5 ACP SCIENCE
Grade 4	1	
		60.1 ACP READING/LA
		70.2 ACP SOCIAL STUDIES
		64.0 ACP MATH
		63.8 ACP SCIENCE
Grade 5	1	
		60.2 ACP READING/LA
		64.6 ACP SOCIAL STUDIES
		59.0 ACP MATH
		65.3 ACP SCIENCE
Other		
Grade 1	1	
		67.7 NORM-REFERENCED READING
		69.8 NORM-REFERENCED MATH
Grade 2	1	
	NORM-REFERENCED MATH 44.6	67.2 NORM-REFERENCED READING

194–K.B. POLK ELEMENTARY SCHOOL

Overall SEI: 46.7


2014-15 DIVISION 1 AEIS Rating: Met Standard **STAAR** Grade 3 STAAR READING 40.7 STAAR MATH 29.0 Grade 4 STAAR READING 40.2 STAAR WRITING 36.8 STAAR MATH 40.7 Grade 5 STAAR READING 45.0 STAAR MATH 41.5 STAAR SCIENCE 43.2 Core ACP Grade 1 63.9 ACP READING/LA ACP MATH 45.0 Grade 2 83.8 ACP READING/LA 69.6 ACP MATH Grade 3 55.1 ACP READING/LA 55.1 ACP SOCIAL STUDIES ACP MATH 35.7 ACP SCIENCE 48.5 Grade 4 ACP READING/LA 40.1 ACP SOCIAL STUDIES 45.5 ACP MATH 40.9 ACP SCIENCE 43.3 Grade 5 50.7 ACP READING/LA 57.1 ACP SOCIAL STUDIES ACP MATH 49.0 ACP SCIENCE 44.1 Other Grade 1

NORM-REFERENCED MATH 47.1 Grade 2 63.7 NORM-REFERENCED READING 56.0 NORM-REFERENCED MATH

NORM-REFERENCED READING 48.3

195–PRESTON HOLLOW ELEMENTARY SCHOOL

Overall SEI: 49.2 AEIS Rating: Met Standard

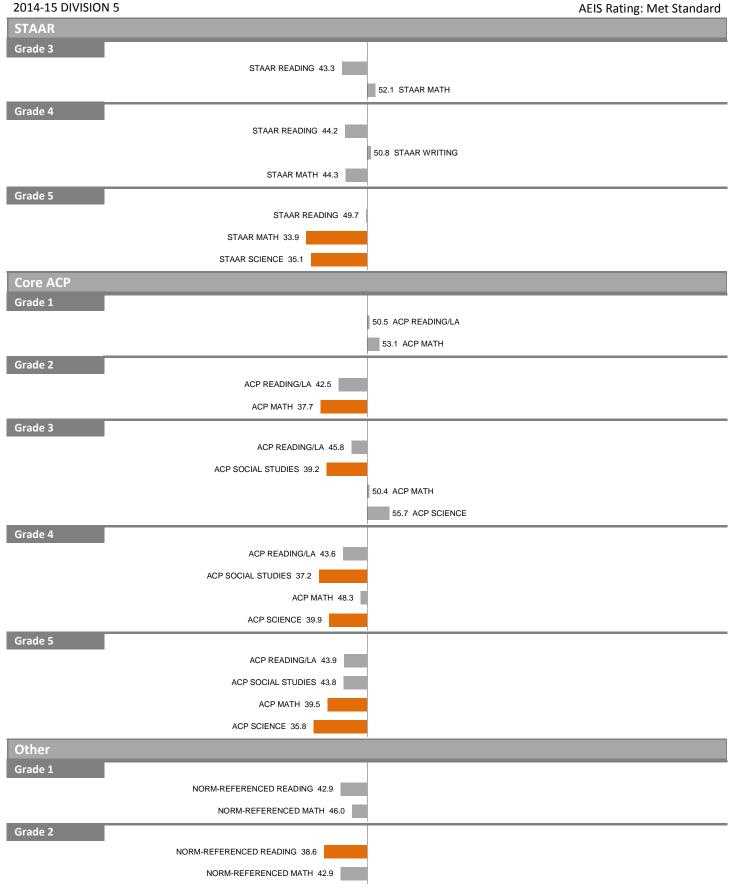


196–J.W. RAY LEARNING CENTER

Overall SEI: 41.8 2014-15 DIVISION 3 **AEIS Rating: Improvement Required STAAR** Grade 3 STAAR READING 49.9 STAAR MATH 41.3 Grade 4 51.7 STAAR READING STAAR WRITING 38.2 STAAR MATH 46.7 Grade 5 STAAR READING 35.6 STAAR MATH 35.9 STAAR SCIENCE 43.1 Core ACP Grade 1 ACP READING/LA 43.1 ACP MATH 39.2 Grade 2 53.7 ACP READING/LA 54.3 ACP MATH Grade 3 ACP READING/LA 41.1 ACP SOCIAL STUDIES 38.4 ACP MATH 31.5 ACP SCIENCE 35.0 Grade 4 ACP READING/LA 41.5 ACP SOCIAL STUDIES 38.4 ACP MATH 38.0 ACP SCIENCE 45.4 Grade 5 ACP READING/LA 48.5 ACP SOCIAL STUDIES 45.3 ACP MATH 29.6 ACP SCIENCE 34.3 Other Grade 1 NORM-REFERENCED READING 37.7 NORM-REFERENCED MATH 36.0 Grade 2 NORM-REFERENCED READING 34.3 NORM-REFERENCED MATH 34.7

197–JOHN H. REAGAN ELEMENTARY SCHOOL

Overall SEI: 44.6 AEIS Rating: Met Standard



	Detail
198–MARTHA TURNER REILLY ELEMENTARY SCHOOL	Overall SEI: 56.2
2014-15 DIVISION 5	AEIS Rating: Met Standard
STAAR	
Grade 3	

Grade 3		
		60.5 STAAR READING
		57.3 STAAR MATH
Grade 4		
		53.6 STAAR READING
		66.4 STAAR WRITING
		62.4 STAAR MATH
Grade 5		
	STAAR READING 45.0	
		55.8 STAAR MATH
		58.8 STAAR SCIENCE
Core ACP		
Grade 1		
		65.2 ACP READING/LA
		58.0 ACP MATH
Grade 2		
		57.2 ACP READING/LA
	ACP MATH 42.5	
Grade 3		
		65.1 ACP READING/LA
		74.3 ACP SOCIAL STUDIES
		63.3 ACP MATH
	ACP SCIENCE 42.7	
Grade 4		
		61.7 ACP READING/LA
		52.4 ACP SOCIAL STUDIES
		56.0 ACP MATH
	ACP SCIENCE 49.0	
Grade 5		
	ACP READING/LA 42.9	
	ACP SOCIAL STUDIES 46.6	
		54.1 ACP MATH
		56.8 ACP SCIENCE
Other		•
Grade 1		
		67.4 NORM-REFERENCED READING
		60.0 NORM-REFERENCED MATH
Grade 2		
		54.3 NORM-REFERENCED READING
		52.9 NORM-REFERENCED MATH

199–REINHARDT ELEMENTARY SCHOOL

2014-15 DIVISION 5

Overall SEI: 48.6 AEIS Rating: Met Standard

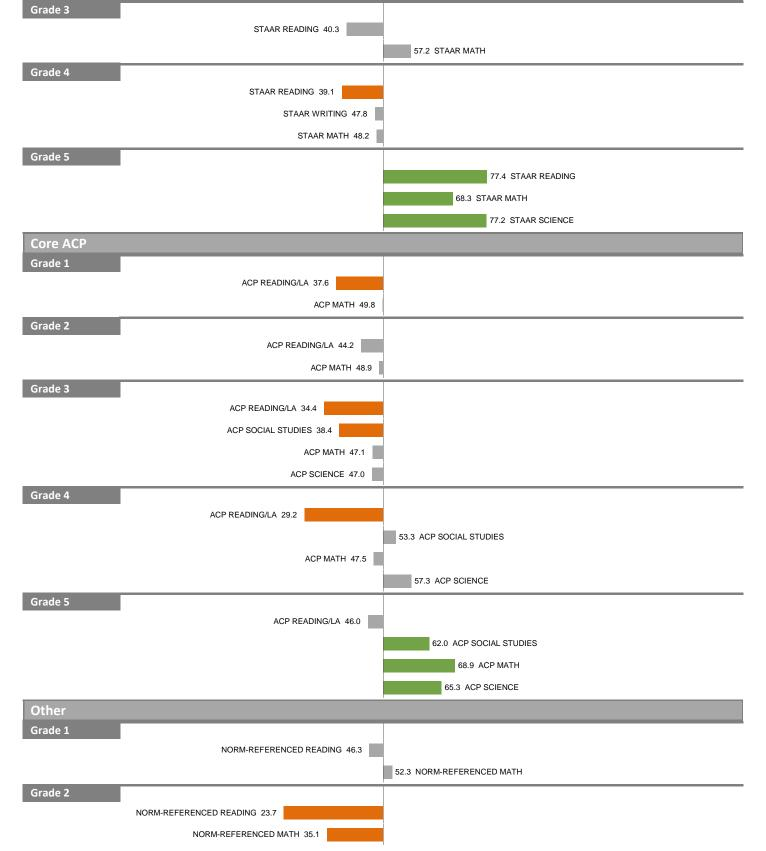
STAAR		
Grade 3		
		52.3 STAAR READING
	STAAR MATH 41.3	
Grade 4		
	STAAR READING 49.9	
		50.5 STAAR WRITING
	STAAR MATH 48.4	
Grade 5		
	STAAR READING 43.0	
	STAAR MATH 47.7	
	STAAR SCIENCE 44.0	
Core ACP		
Grade 1		
	ACP READING/LA 40.5	
		50.1 ACP MATH
Grade 2		
	ACP READING/LA 43.5	
<u> </u>	ACP MATH 49.2	
Grade 3		54.3 ACP READING/LA
		U4.3 AUT REAUINU/LA
	ACP SOCIAL STUDIES 49.4	
	ACP SCIENCE 49.6	
Grade 4		52.4 ACP READING/LA
	ACP SOCIAL STUDIES 39.7	
	AUF SUCIAL STUDIES 39.1	
		53.4 ACP MATH
		59.8 ACP SCIENCE
Grade 5	ACP READING/LA 46.6	
	ACP SOCIAL STUDIES 42.2	
	ACP SOCIAL STUDIES 42.2	
	ACP MAIN 40.0	
		51.8 ACP SCIENCE
Other		
Grade 1	NORM-REFERENCED READING 48.8	
	NORWEREI ERENGED READING 40.0	60.9 NORM-REFERENCED MATH
Grade 2		
	NORM-REFERENCED READING 39.4	
		55.1 NORM-REFERENCED MATH

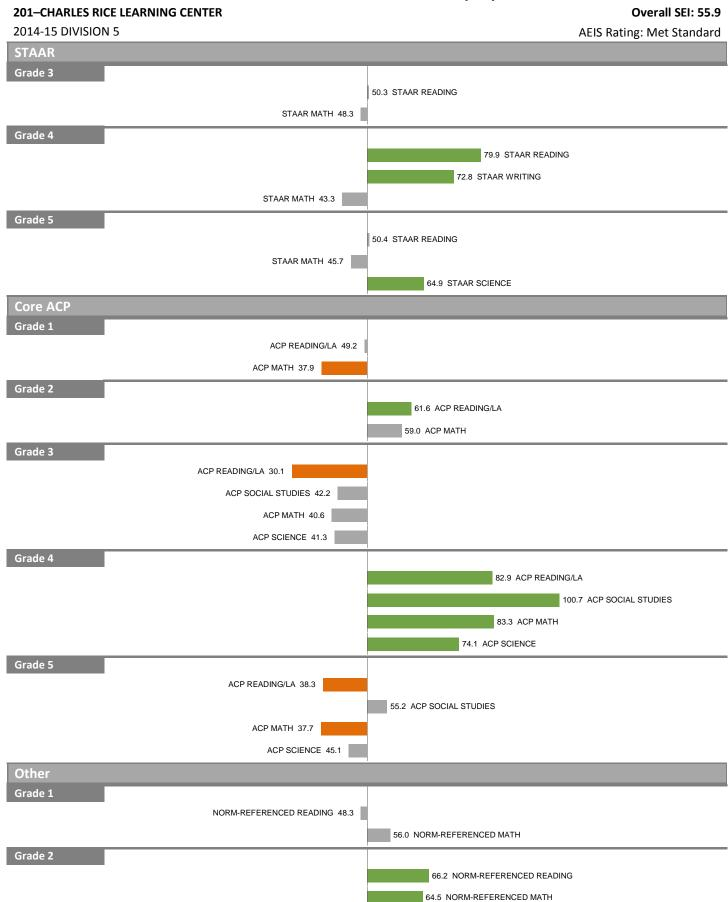
200–JOSEPH J. RHOADS LEARNING CENTER

Overall SEI: 50.3 AEIS Rating: Met Standard

2014-15 DIVISION 5

STAAR





202–ORAN M. ROBERTS ELEMENTARY SCHOOL

2014-15 DIVISION 4

Overall SEI: 43.5

AEIS Rating: Improvement Required

STAAR		
Grade 3		
	STAAR READING 48.2	
	STAAR MATH 45.5	
Grade 4		
	STAAR READING 49.2	
	STAAR WRITING 29.9	
Out do E	STAAR MATH 33.0	
Grade 5	STAAR READING 42.6	
	STAAR MATH 46.0	
	STAAR SCIENCE 28.1	
Core ACP		
Grade 1		
	ACP READING/LA 38.7	
	ACP MATH 44.3	
Grade 2		
	ACP READING/LA 49.9	
		62.4 ACP MATH
Grade 3		
	ACP READING/LA 40.3	
	ACP SOCIAL STUDIES 40.2	
	ACP MATH 43.0	
	ACP SCIENCE 47.2	
Grade 4		
	ACP READING/LA 36.5	
		52.6 ACP SOCIAL STUDIES
	ACP SCIENCE 39.3	
Grade 5	ACP READING/LA 37.3	
		52.9 ACP SOCIAL STUDIES
	ACP MATH 37.5	
	ACP SCIENCE 30.5	
Other		
Grade 1		
	NORM-REFERENCED READING 40.7	
	NORM-REFERENCED MATH 49.7	
Grade 2		
	NORM-REFERENCED READING 48.3	
	NORM-REFERENCED MATH 49.1	

2013

2014-15 DIVISION 3

2	2013-14 School Effectiveness Index (SEI) Detail
203-DAN D. ROGERS ELEMENTA	RY SCHOOL

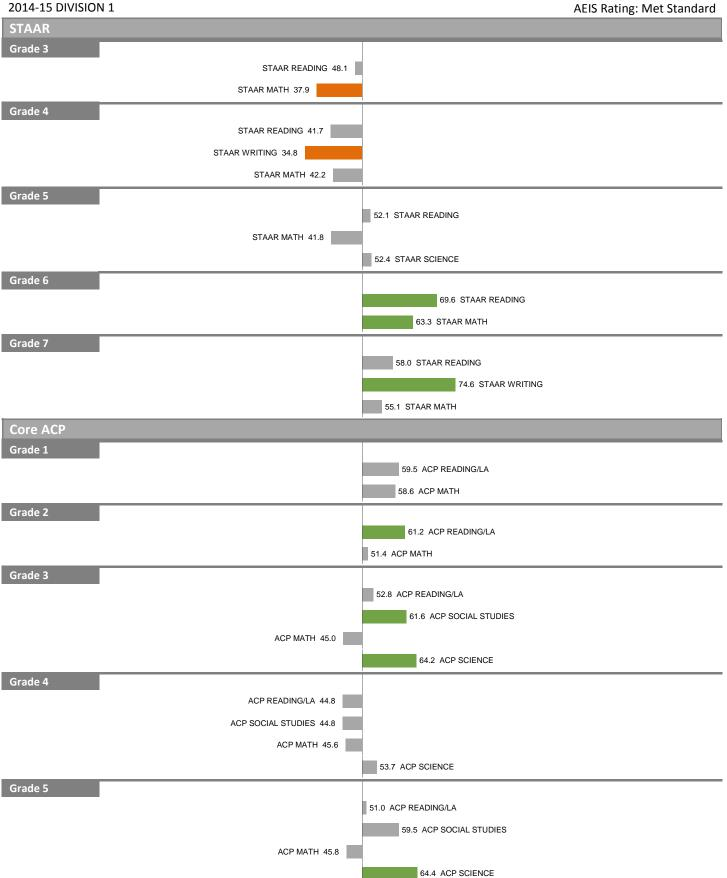
AEIS Rating: Met Standard

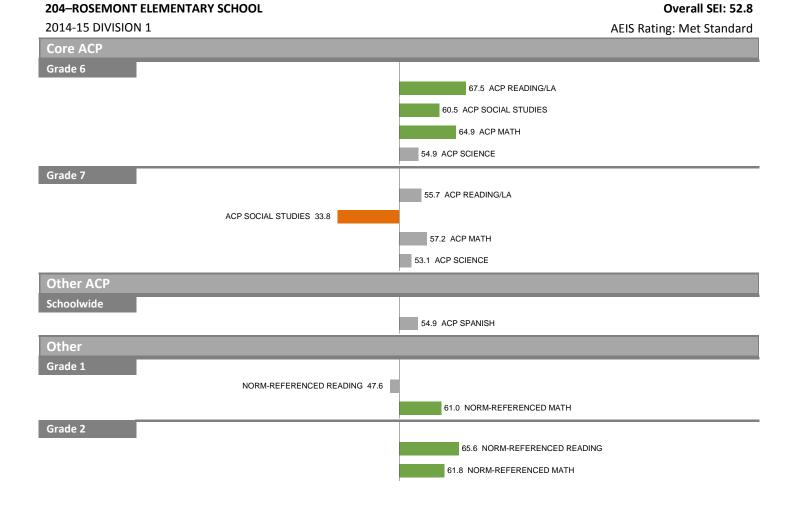
Overall SEI: 55.3

STAAR		
Grade 3		
		57.6 STAAR READING
		59.6 STAAR MATH
Grade 4		
		53.2 STAAR READING
		51.5 STAAR WRITING
		64.3 STAAR MATH
Grade 5		
		58.3 STAAR READING
		73.5 STAAR MATH
		56.4 STAAR SCIENCE
Core ACP		
Grade 1		
		53.3 ACP READING/LA
Cuede 2	ACP MATH 47.0	
Grade 2		58.4 ACP READING/LA
		65.7 ACP MATH
Grade 3		
Glade 5		61.2 ACP READING/LA
		51.0 ACP SOCIAL STUDIES
		65.4 ACP MATH
		50.0 ACP SCIENCE
Grade 4		
		52.7 ACP READING/LA
	ACP SOCIAL STUDIES 40.9	
		54.0 ACP MATH
	ACP SCIENCE 38.2	
Grade 5		
		58.3 ACP READING/LA
		56.3 ACP SOCIAL STUDIES
		64.0 ACP MATH
		56.9 ACP SCIENCE
Other		
Grade 1		
	NORM-REFERENCED READING 48.4	
	NORM-REFERENCED MATH 42.3	
Grade 2		
		53.9 NORM-REFERENCED READING
		62.3 NORM-REFERENCED MATH



Overall SEI: 52.8 AEIS Rating: Met Standard





205-CLINTON P. RUSSELL ELEMENTARY SCHOOL

2014-15 DIVISION 4

Overall SEI: 54.2 AEIS Rating: Met Standard

STAAR	
Grade 3	
	58.2 STAAR READING
STAAR MATH 45.2	
Grade 4	
STAAR READING 46.3	
	58.2 STAAR WRITING
Grade 5	50.0 STAAR MATH
Grade 5	58.9 STAAR READING
	57.0 STAAR MATH
	72.3 STAAR SCIENCE
Core ACP	
Grade 1	
	50.7 ACP READING/LA
	50.9 ACP MATH
Grade 2	
	61.8 ACP READING/LA
	55.7 ACP MATH
Grade 3	
ACP READING/LA 48.7	53.8 ACP SOCIAL STUDIES
ACP MATH 44.3	53.6 ACF SOCIAL STUDIES
AUF WATH 44.3	61.8 ACP SCIENCE
Grade 4	
	59.0 ACP READING/LA
	64.6 ACP SOCIAL STUDIES
ACP MATH 49.2	
	52.2 ACP SCIENCE
Grade 5	
ACP READING/LA 44.7	
	57.0 ACP SOCIAL STUDIES
	53.9 ACP MATH
	57.7 ACP SCIENCE
Other	
Grade 1	
NORM-REFERENCED READING 42.1	
Grade 2	
	59.7 NORM-REFERENCED READING
	71.6 NORM-REFERENCED MATH

206-ALEX SANGER ELEMENTARY SCHOOL

Overall SEI: 52.2

AEIS Rating: Met Standard

2014-15 DIVISION 5 **STAAR** Grade 3 50.4 STAAR READING 64.4 STAAR MATH Grade 4 53.0 STAAR READING STAAR WRITING 48.8 STAAR MATH 47.5 Grade 5 57.5 STAAR READING 54.7 STAAR MATH 58.9 STAAR SCIENCE Core ACP Grade 1 61.8 ACP READING/LA 60.1 ACP MATH Grade 2 ACP READING/LA 47.0 ACP MATH 49.5 Grade 3 52.2 ACP READING/LA ACP SOCIAL STUDIES 49.1 62.0 ACP MATH ACP SCIENCE 46.1 Grade 4 ACP READING/LA 45.5 52.0 ACP SOCIAL STUDIES 50.6 ACP MATH ACP SCIENCE 44.5 Grade 5 54.5 ACP READING/LA ACP SOCIAL STUDIES 46.5 62.8 ACP MATH 60.6 ACP SCIENCE Other Grade 1 NORM-REFERENCED READING 47.2 NORM-REFERENCED MATH 48.3 Grade 2 NORM-REFERENCED READING 46.7 53.2 NORM-REFERENCED MATH

207–SAN JACINTO ELEMENTARY SCHOOL

2014-15 DIVISION 2

Overall SEI: 50.0 AEIS Rating: Met Standard

STAAR		
Grade 3		
	STAAR READING 48.0	
	STAAR MATH 47.9	
Grade 4		
	STAAR READING 49.0	
	STAAR WRITING 46.9	
		57.9 STAAR MATH
Grade 5		
	STAAR READING 48.0	
		55.3 STAAR MATH
	STAAR SCIENCE 48.4	
Core ACP		
Grade 1		
	ACP READING/LA 39.3	
		55.4 ACP MATH
Grade 2	1	
		51.3 ACP READING/LA
	ACP MATH 46.9	
Grade 3		
	ACP READING/LA 48.0	
		55.3 ACP SOCIAL STUDIES
	ACP MATH 49.7	
		64.5 ACP SCIENCE
Grade 4		52.4 ACP READING/LA
		55.7 ACP SOCIAL STUDIES
	ACP MATH 49.6	
		61.9 ACP SCIENCE
Grade 5	ACP READING/LA 42.1	
	ACP SOCIAL STUDIES 45.3	
	ACP SOCIAL STUDIES 43.3	
	ACP MATH 49.4 ACP SCIENCE 48.3	
Other	AUP SUIENCE 48.3	
Other Grade 1		
Graue I	NORM-REFERENCED READING 44.2	
		51.7 NORM-REFERENCED MATH
Grade 2		
	NORM-REFERENCED READING 47.7	
		51.4 NORM-REFERENCED MATH

2013-14 School Effecti	veness Index (SEI) Detail
208–SEAGOVILLE ELEMENTARY SCHOOL	Overall SEI: 52.0
2014-15 DIVISION 5	AEIS Rating: Met Standard
STAAR	
Grade 3	
	54.0 STAAR READING
	55.0 STAAR MATH
Grade 4	
	57.7 STAAR READING
	65.2 STAAR WRITING
	63.7 STAAR MATH
Grade 5	
	50.5 STAAR READING
	50.6 STAAR MATH
STAAR SCIENCE 48.0	
Core ACP	
Grade 1	
ACP READING/LA 44.2	
ACP MATH 47.3	i
Grade 2	
ACP READING/LA 44.4	
ACP MATH 34.6	
Grade 3	
ACP READING/LA 49.5	
ACP SOCIAL STUDIES 33.5	
ACT SOCIAL STUDIES 35.5	
	50.3 ACP MATH
ACP SCIENCE 41.2	
Grade 4	
	59.6 ACP READING/LA
	56.7 ACP SOCIAL STUDIES
	56.2 ACP MATH
	57.5 ACP SCIENCE
Grade 5	

ACP SOCIAL STUDIES 41.8
50.2 ACP MATH
ACP SCIENCE 47.7
Other
Grade 1
53.7 NORM-REFERENCED READING
60.2 NORM-REFERENCED MATH
Grade 2
NORM-REFERENCED READING 48.5
NORM-REFERENCED MATH 39.9

ACP READING/LA 48.0

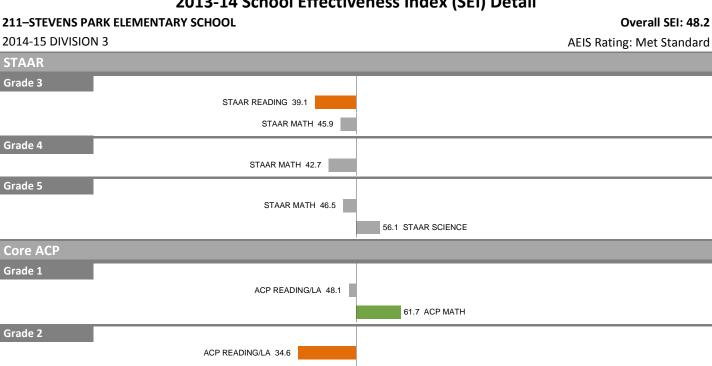
209–ASCHER SILBERSTEIN ELEMENTARY SCHOOL	Overall SEI: 55.7
2014-15 DIVISION 4	AEIS Rating: Met Standard
STAAR	
Grade 3	
	65.6 STAAR READING
	64.0 STAAR MATH
Grade 4	
STAAR READING 49.6	
	55.8 STAAR WRITING
	58.0 STAAR MATH
Grade 5	
	61.1 STAAR READING
	59.9 STAAR MATH
	57.3 STAAR SCIENCE
Core ACP	
Grade 1	

	ACP READING/LA 37.2	
	ACP MATH 38.6	
Grade 2		
		65.7 ACP READING/LA
		62.4 ACP MATH
Grade 3		
		58.7 ACP READING/LA
		50.9 ACP SOCIAL STUDIES
		80.6 ACP MATH
		53.2 ACP SCIENCE
Grade 4		
		60.0 ACP READING/LA
		59.6 ACP SOCIAL STUDIES
		63.8 ACP MATH
		57.1 ACP SCIENCE
Grade 5		
		58.5 ACP READING/LA
		50.0 ACP SOCIAL STUDIES
		66.7 ACP MATH
		58.7 ACP SCIENCE
Other		
Grade 1		
	NORM-REFERENCED READING 37.9	
	NORM-REFERENCED MATH 42.0	
Grade 2		
		62.7 NORM-REFERENCED READING
		61.5 NORM-REFERENCED MATH

Overall SEI: 56.2
AFIC Dations, Mat Chandard

210-LESLIE A. STEMMONS ELEMENTARY SCHOOL

2014-15 DIVISION 1	AEIS Rating: Met Standard
STAAR	
Grade 3	
56.3	STAAR READING
	68.9 STAAR MATH
Grade 4	
53.7 \$	TAAR READING
56.2	STAAR WRITING
STAAR MATH 46.2	
Grade 5	
54.7	STAAR READING
	65.2 STAAR MATH
	75.5 STAAR SCIENCE
Core ACP	
Grade 1	
57	5 ACP READING/LA
ACP MATH 44.5	
Grade 2	
53.7 A	CP READING/LA
ACP MATH 44.9	
Grade 3	
	9.4 ACP READING/LA
52.0 AC	P SOCIAL STUDIES
5	3.7 ACP MATH
ACP SCIENCE 49.2	
Grade 4	
	CP READING/LA
	9.6 ACP SOCIAL STUDIES
ACP MATH 43.7	
	3.7 ACP SCIENCE
Grade 5	
	64.3 ACP READING/LA
ACP SOCIAL STUDIES 46.1	-
51.3 ACI	MATU
	9.7 ACP SCIENCE
Other	
Grade 1	
	.6 NORM-REFERENCED READING
	I NORM-REFERENCED MATH
Grade 2	
57	5 NORM-REFERENCED MATH



55.0 ACP MATH

53.4 ACP READING/LA

60.2 ACP MATH

63.2 ACP SOCIAL STUDIES

67.0 ACP SCIENCE

61.2 NORM-REFERENCED MATH

ACP MATH 40.8

ACP READING/LA 47.1 ACP SOCIAL STUDIES 46.1

ACP SCIENCE 44.9

ACP MATH 47.1 ACP SCIENCE 49.0

ACP READING/LA 42.6 ACP SOCIAL STUDIES 47.4

NORM-REFERENCED READING 48.1

NORM-REFERENCED READING 41.3 NORM-REFERENCED MATH 40.1

Grade 3

Grade 4

Grade 5

Other Grade 1

Grade 2

Grade

Grade

Grade 2

Grade 3

Grade 4

Grade 5

2013-14 School Effectiveness Index (SEI) Detail		
213–T.G. TERRY ELEMENTARY SCHOOL	Overall SEI: 51.5	
2014-15 DIVISION 1	AEIS Rating: Met Standard	
STAAR		
Grade 3		
	52.1 STAAR READING	
	59.6 STAAR MATH	
Grade 4		
	60.3 STAAR READING	
	60.6 STAAR WRITING	
	57.0 STAAR MATH	
Grade 5		
STAAR READING	48.3	
STAAR MATH 44	8	
	54.0 STAAR SCIENCE	
Core ACP		
Grade 1		
ACP READING/LA 4	6.4	
	50.8 ACP MATH	

ACP MATH 48.3

ACP SCIENCE 47.7

ACP READING/LA 43.1

52.7 ACP READING/LA

53.6 ACP READING/LA 53.5 ACP SOCIAL STUDIES 61.8 ACP MATH 58.0 ACP SCIENCE

58.2 ACP READING/LA 52.9 ACP SOCIAL STUDIES 60.1 ACP MATH


56.4 ACP SOCIAL STUDIES


ACP MATH 48.2 52.7 ACP SCIENCE Other Grade 1 NORM-REFERENCED READING 41.9 56.0 NORM-REFERENCED MATH Grade 2 NORM-REFERENCED READING 44.0 NORM-REFERENCED MATH 38.5 NOTES: "Overall SEI" has an average of 50 and standard deviation of 5; the range for an "average" overall SEI is 45 to 55. Component SEIs (e.g. Grade 5 STAAR

READING or PSAT WRITING) each have an average of 50 and standard deviation of 10; the range for an "average" component SEI is 40 to 60. Component SEIs are computed only if at least eight tests are included.

STAAR Grade 3

Grade 4





216-EDWARD TITCHE ELEMENTARY SCHOOL

Overall SEI: 41.4

AEIS Rating: Improvement Required

2014-15 DIVISION	2	AEIS Rating: Improvement Required
STAAR		
Grade 3		
	STAAR READING 48.5	
	STAAR MATH 49.2	
Grade 4		
	STAAR READING 36.9	
	STAAR WRITING 36.6	
	STAAR MATH 38.5	
Grade 5		
	STAAR READING 37.4	
	STAAR MATH 45.1	
	STAAR SCIENCE 42.8	
Core ACP		
Grade 1	ACP READING/LA 41.4	
	ACP MATH 44.0	
Grade 2		
	ACP READING/LA 33.4	
	ACP MATH 39.7	
Grade 3		
	ACP READING/LA 43.0	
	ACP SOCIAL STUDIES 36.4	
		52.5 ACP MATH
	ACP SCIENCE 36.8	
Grade 4		
	ACP READING/LA 32.5	
	ACP SOCIAL STUDIES 37.8	
	ACP MATH 40.8	
	ACP SCIENCE 45.5	
Grade 5		
	ACP READING/LA 27.5	
	ACP SOCIAL STUDIES 36.6	
	ACP MATH 48.2	
	ACP SCIENCE 38.1	
Other		
Grade 1		
	NORM-REFERENCED READING 31.9	
	NORM-REFERENCED MATH 40.0	
Grade 2		
	NORM-REFERENCED READING 36.9	
	NORM-REFERENCED MATH 40.2	

2014-15 DIVISION 4 STAAR READING 49.4 60.6 STAAR MATH STAAR READING 43.4 STAAR WRITING 39.8

52.5 STAAR MATH Grade 5 51.2 STAAR READING 50.1 STAAR MATH 53.3 STAAR SCIENCE Core ACP Grade 1 ACP READING/LA 48.7 ACP MATH 37.6 Grade 2 ACP READING/LA 40.1 61.5 ACP MATH Grade 3 ACP READING/LA 42.9 ACP SOCIAL STUDIES 47.2 51.5 ACP MATH ACP SCIENCE 46.9 Grade 4 ACP READING/LA 49.6 ACP SOCIAL STUDIES 44.8 50.6 ACP MATH 55.4 ACP SCIENCE Grade 5 ACP READING/LA 45.4 ACP SOCIAL STUDIES 39.2 50.7 ACP MATH ACP SCIENCE 46.4 Other Grade 1 50.9 NORM-REFERENCED READING NORM-REFERENCED MATH 38.3 Grade 2 59.4 NORM-REFERENCED READING 54.2 NORM-REFERENCED MATH

NOTES: "Overall SEI" has an average of 50 and standard deviation of 5; the range for an "average" overall SEI is 45 to 55. Component SEIs (e.g. Grade 5 STAAR READING or PSAT WRITING) each have an average of 50 and standard deviation of 10; the range for an "average" component SEI is 40 to 60. Component SEIs are computed only if at least eight tests are included.

218-GEORGE W. TRUETT ELEMENTARY SCHOOL

STAAR Grade 3

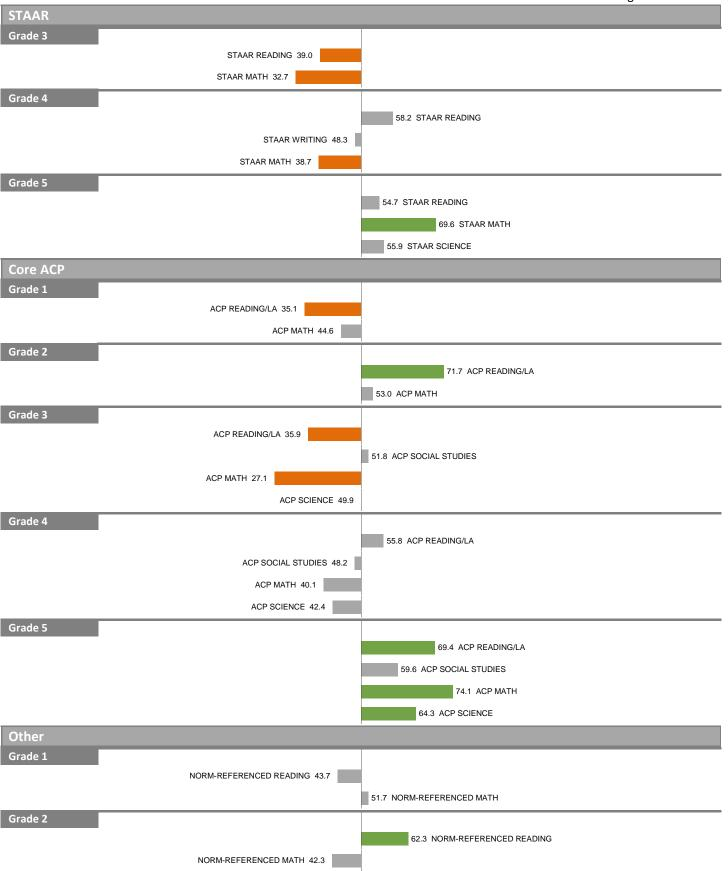
Grade 4

Overall SEI: 49.6 AEIS Rating: Met Standard



2014-15 DIVISION 1

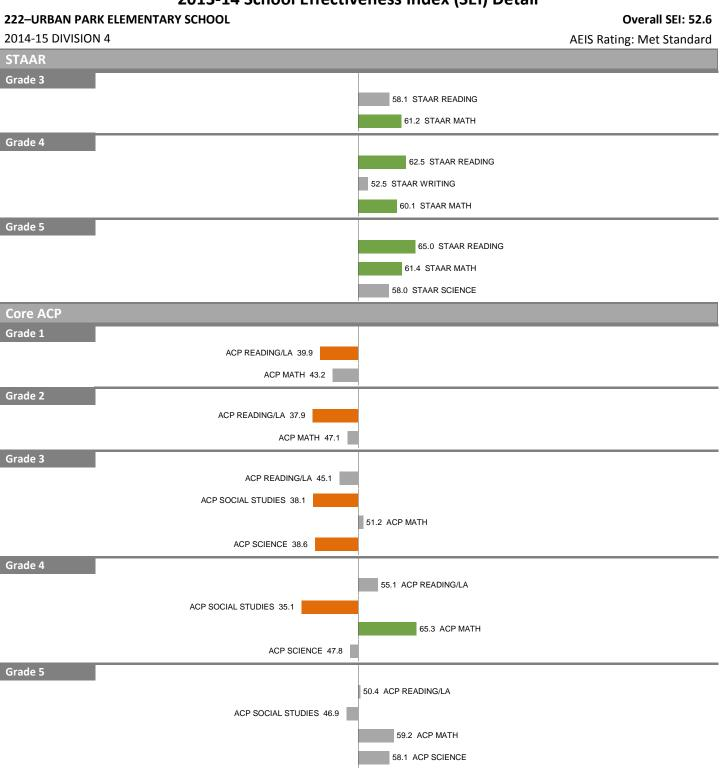
Overall SEI: 50.1 AEIS Rating: Met Standard



220-MARK TWAIN ELEMENTARY SCHOOL

Overall SEI: 38.0

2014-15 DIVISION 1 **AEIS Rating: Improvement Required STAAR** Grade 3 STAAR READING 31.3 STAAR MATH 26.8 Grade 4 STAAR READING 38.6 STAAR WRITING 35.8 STAAR MATH 31.2 Grade 5 STAAR READING 42.5 STAAR MATH 32.0 STAAR SCIENCE 34.3 Core ACP Grade 1 ACP READING/LA 41.2 ACP MATH 37.1 Grade 2 ACP READING/LA 40.1 ACP MATH 47.9 Grade 3 ACP READING/LA 28.0 ACP SOCIAL STUDIES 35.1 ACP MATH 16.9 ACP SCIENCE 33.5 Grade 4 ACP READING/LA 34.3 ACP SOCIAL STUDIES 35.6 ACP MATH 34.5 ACP SCIENCE 44.0 Grade 5 ACP READING/LA 37.8 ACP SOCIAL STUDIES 38.8 ACP MATH 30.9 ACP SCIENCE 35.5 Other Grade 1 NORM-REFERENCED READING 46.1 NORM-REFERENCED MATH 46.2 Grade 2 NORM-REFERENCED READING 36.3 NORM-REFERENCED MATH 34.7



NOTES: "Overall SEI" has an average of 50 and standard deviation of 5; the range for an "average" overall SEI is 45 to 55. Component SEIs (e.g. Grade 5 STAAR READING or PSAT WRITING) each have an average of 50 and standard deviation of 10; the range for an "average" component SEI is 40 to 60. Component SEIs are computed only if at least eight tests are included.

NORM-REFERENCED READING 45.8

NORM-REFERENCED READING 41.2

Other Grade 1

Grade 2

51.5 NORM-REFERENCED MATH

Overall SEI: 59.0

224-WALNUT HILL ELEMENTARY SCHOOL

2014-15 DIVISION 1 AEIS Rating: Met Standard **STAAR** Grade 3 65.2 STAAR READING STAAR MATH 48.9 Grade 4 64.5 STAAR READING 63.6 STAAR WRITING 60.7 STAAR MATH Grade 5 64.0 STAAR READING 69.4 STAAR MATH 56.9 STAAR SCIENCE Core ACP Grade 1 59.8 ACP READING/LA 53.5 ACP MATH Grade 2 64.9 ACP READING/LA 69.8 ACP MATH Grade 3 61.2 ACP READING/LA 61.6 ACP SOCIAL STUDIES ACP MATH 47.3 56.2 ACP SCIENCE Grade 4 61.6 ACP READING/LA 64.6 ACP SOCIAL STUDIES ACP MATH 47.5 56.8 ACP SCIENCE Grade 5 63.0 ACP READING/LA 72.0 ACP SOCIAL STUDIES 67.5 ACP MATH 58.5 ACP SCIENCE Other Grade 1 61.1 NORM-REFERENCED READING 53.7 NORM-REFERENCED MATH Grade 2 57.5 NORM-REFERENCED READING 60.9 NORM-REFERENCED MATH


225–DANIEL WEBSTER ELEMENTARY SCHOOL

2014-15 DIVISION 1

l

Overall SEI: 50.7 AEIS Rating: Met Standard

STAAR		
Grade 3		
	STAAR READING 46.5	
	STAAR MATH 43.9	
Grade 4		
		50.8 STAAR READING
		61.1 STAAR WRITING
		60.1 STAAR MATH
Grade 5		
		55.6 STAAR READING
		58.5 STAAR MATH
		53.1 STAAR SCIENCE
Core ACP		
Grade 1	ACP READING/LA 49.6	
		50.3 ACP MATH
Grade 2		
		54.0 ACP READING/LA
	ACP MATH 44.8	
Grade 3		
	ACP READING/LA 46.7	
		60.9 ACP SOCIAL STUDIES
		50.0 ACP MATH
		57.4 ACP SCIENCE
Grade 4		
		60.8 ACP READING/LA
		54.9 ACP SOCIAL STUDIES
		57.7 ACP MATH
		50.3 ACP SCIENCE
Grade 5		
		59.7 ACP READING/LA
		51.5 ACP SOCIAL STUDIES
		55.0 ACP MATH
		57.9 ACP SCIENCE
Other		
Grade 1	NORM-REFERENCED READING 40.1	
	NORM-REFERENCED READING 40.1 NORM-REFERENCED MATH 46.3	
Grade 2	NONWENCE LICENCED MAIN 40.3	
	NORM-REFERENCED READING 43.1	
	NORM-REFERENCED MATH 38.8	



2014-15 DIVISION 1

Overall SEI: 53.9 AEIS Rating: Met Standard

STAAR		
Grade 3		
		65.3 STAAR READING
		55.6 STAAR MATH
Grade 4		
		51.4 STAAR READING
		54.1 STAAR WRITING
		51.1 STAAR MATH
Grade 5		
	STAAR READING 49.8 STAAR MATH 43.9	
	STAAR MATH 43.9 STAAR SCIENCE 43.0	
Coro ACD	STAAR SCIENCE 43.0	
Core ACP Grade 1		
Grade 1		67.9 ACP READING/LA
		60.8 ACP MATH
Grade 2		
		56.0 ACP READING/LA
		52.0 ACP MATH
Grade 3		
		54.4 ACP READING/LA
		53.5 ACP SOCIAL STUDIES
	ACP MATH 46.0	
	ACP SCIENCE 48.6	
Grade 4		
	ACP READING/LA 49.3	
		50.6 ACP SOCIAL STUDIES
		51.7 ACP MATH
		53.0 ACP SCIENCE
Grade 5		
	ACP READING/LA 40.5	
		50.9 ACP SOCIAL STUDIES
	ACP MATH 45.3	
	ACP SCIENCE 40.1	
Other		
Grade 1	1	62.5 NORM-REFERENCED READING
		57.5 NORM-REFERENCED MATH
Grade 2		
erdde E		66.3 NORM-REFERENCED READING
		66.7 NORM-REFERENCED MATH

229-WINNETKA ELEMENTARY SCHOOL **Overall SEI: 53.9** 2014-15 DIVISION 1 AEIS Rating: Met Standard **STAAR** Grade 3 72.8 STAAR READING 60.8 STAAR MATH Grade 4 50.7 STAAR READING STAAR WRITING 43.5 STAAR MATH 42.9 Grade 5 STAAR READING 47.6 60.3 STAAR MATH 58.8 STAAR SCIENCE Core ACP Grade 1 ACP READING/LA 43.7 52.5 ACP MATH Grade 2 ACP READING/LA 48.7 68.6 ACP MATH Grade 3 70.4 ACP READING/LA 54.2 ACP SOCIAL STUDIES 59.1 ACP MATH 71.3 ACP SCIENCE Grade 4 ACP READING/LA 43.7 ACP SOCIAL STUDIES 37.7 ACP MATH 44.3 52.2 ACP SCIENCE Grade 5 ACP READING/LA 44.4 ACP SOCIAL STUDIES 39.1 57.0 ACP MATH 65.6 ACP SCIENCE Other Grade 1 NORM-REFERENCED READING 48.2 56.4 NORM-REFERENCED MATH Grade 2 58.6 NORM-REFERENCED READING

58.6 NORM-REFERENCED MATH

230–HARRY C. WITHERS ELEMENTARY SCHOOL

Overall SEI: 53.0 AEIS Rating: Met Standard

2014-15 DIVISION 2

STAAR

Grade 3		
	STAAR READING 45.6	
	STAAR MATH 46.1	
Grade 4		
		57.6 STAAR READING
		52.4 STAAR WRITING
		60.6 STAAR MATH
Grade 5		
		56.6 STAAR READING
		55.5 STAAR MATH
	STAAR SCIENCE 43.0	
Core ACP		
Grade 1		
	ACP READING/LA 49.2	
	ACP MATH 45.3	
Grade 2		
		60.1 ACP READING/LA
		58.2 ACP MATH
Grade 3		
Citate o	ACP READING/LA 46.9	
		56.7 ACP SOCIAL STUDIES
	ACP MATH 44.5	
		54.4 ACP SCIENCE
Grade 4		
		54.3 ACP READING/LA
		52.4 ACP SOCIAL STUDIES
		59.5 ACP MATH
	ACP SCIENCE 39.3	
Grada E	AUF SUIENCE 39.3	
Grade 5	ACP READING/LA 49.9	
	AGE READING/EA 43.3	53.4 ACP SOCIAL STUDIES
		53.4 ACP MATH
	ACP SCIENCE 41.0	
Other		
Grade 1		
		50.0 NORM-REFERENCED READING
		58.1 NORM-REFERENCED MATH
Grade 2		
		62.1 NORM-REFERENCED READING
		65.2 NORM-REFERENCED MATH

2014-15 DIVISION 4

Overall SEI: 46.0 AEIS Rating: Met Standard

STAAR		
Grade 3		
		54.8 STAAR READING
		54.3 STAAR MATH
Grade 4		
		58.4 STAAR READING
		56.5 STAAR WRITING
	STAAR MATH 42.4	
Grade 5		
	STAAR READING 40.3	
	STAAR MATH 31.0	
	STAAR SCIENCE 33.6	
Core ACP		
Grade 1	ACP READING/LA 44.2	
	ACP MATH 43.3	
Grade 2		
	ACP READING/LA 35.6	
	ACP MATH 44.0	
Grade 3		
		50.5 ACP READING/LA
		51.4 ACP SOCIAL STUDIES
		51.4 ACP MATH
		62.3 ACP SCIENCE
Grade 4		
		53.0 ACP READING/LA
	ACP SOCIAL STUDIES 43.7	
	ACP MATH 36.6	
	ACP SCIENCE 40.8	
Grade 5		
	ACP READING/LA 40.8	
	ACP SOCIAL STUDIES 42.8	
	ACP MATH 37.7	
	ACP SCIENCE 31.1	
Other		
Grade 1		
	NORM-REFERENCED READING 47.8	
	NORM-REFERENCED MATH 43.7	
Grade 2		
	NORM-REFERENCED READING 40.6	
	NORM-REFERENCED MATH 46.6	

233-NATHAN ADAMS ELEMENTARY SCHOOL

2014-15 DIVISION 2

Overall SEI: 54.7 AEIS Rating: Met Standard

STAAR		
Grade 3		
		56.6 STAAR READING
	STAAR MATH 47.1	
Grade 4		
		55.7 STAAR READING
		54.6 STAAR WRITING
		61.6 STAAR MATH
Grade 5		
		66.7 STAAR READING
		58.6 STAAR MATH
		51.2 STAAR SCIENCE
Core ACP		
Grade 1	1	55.5 ACP READING/LA
		52.8 ACP MATH
Grade 2		
	ACP READING/LA 45.9	
	ACP MATH 43.0	
Grade 3		
	ACP READING/LA 48.5	
	_	54.6 ACP SOCIAL STUDIES
	ACP MATH 44.9	
	ACP SCIENCE 43.2	
Grade 4		
	•	57.7 ACP READING/LA
	ACP SOCIAL STUDIES 46.5	
		56.6 ACP MATH
		62.3 ACP SCIENCE
Grade 5		
		65.1 ACP READING/LA
		56.6 ACP SOCIAL STUDIES
	ACP MATH 48.4	
		52.5 ACP SCIENCE
Other		
Grade 1		
		60.6 NORM-REFERENCED READING
		60.8 NORM-REFERENCED MATH
Grade 2		
		52.9 NORM-REFERENCED READING
		52.1 NORM-REFERENCED MATH

234–HENRY B. GONZALEZ ELEMENTARY SCHOOL	Overall SEI: 49.5
2014-15 DIVISION 5	AEIS Rating: Met Standard
STAAR	
Grade 3	
55.4 STAAR READ	NG
55.7 STAAR MATH	
Grade 4	
58.1 STAAR REA	DING
56.4 STAAR WRIT	NG
60.5 STAAR M	АТН
Grade 5	
STAAR READING 45.3	
STAAR MATH 48.0	
STAAR SCIENCE 45.5	
Core ACP	
Grade 1	
ACP READING/LA 46.2	
ACP MATH 45.2	
Grade 2	
ACP READING/LA 49.3	
50.7 ACP MATH	
Grade 3	
55.5 ACP READING	/LA
61.1 ACP SOC	CIAL STUDIES
57.0 ACP MATH	
60.7 ACP SCI	NCE
Grade 4	
51.1 ACP READING/LA	
ACP SOCIAL STUDIES 43.7	
51.8 ACP MATH	
51.0 ACP SCIENCE	
Grade 5	
ACP READING/LA 41.6	
ACP SOCIAL STUDIES 37.9	
51.1 ACP MATH	
53.9 ACP SCIENCE	
Other	
Grade 1	
NORM-REFERENCED READING 39.5	
NORM-REFERENCED MATH 45.2	
Grade 2	
NORM-REFERENCED READING 43.1	
NORM-REFERENCED MATH 37.2	

235–BIRDIE ALEXANDER ELEMENTARY SCHOOL

Overall SEI: 51.1 AEIS Rating: Met Standard

2014-15 DIVISION 1


STAAR

Grade 3		
	STAAR READING 47.1	
		58.3 STAAR MATH
Grade 4		
		50.6 STAAR READING
		50.8 STAAR WRITING
		56.1 STAAR MATH
Grade 5	STAAR READING 44.3	
		53.1 STAAR MATH
	STAAR SCIENCE 47.8	3.1 STAR WATT
Core ACP		
Grade 1		
		60.3 ACP READING/LA
	ACP MATH 49.1	
Grade 2		
	ACP READING/LA 47.7	
	ACP MATH 43.2	
Grade 3		
	ACP READING/LA 46.6	
	ACP SOCIAL STUDIES 45.9	
		50.0 ACP MATH
		59.6 ACP SCIENCE
Grade 4	_	
	ACP READING/LA 47.0	
		58.7 ACP SOCIAL STUDIES
		55.4 ACP MATH
		73.8 ACP SCIENCE
Grade 5		
	ACP READING/LA 43.3	
	ACP SOCIAL STUDIES 38.7	
Othor	ACP SCIENCE 42.1	
Other Grade 1		
		60.7 NORM-REFERENCED READING
		59.8 NORM-REFERENCED MATH
Grade 2	P	
	NORM-REFERENCED READING 46.5	
	NORM-REFERENCED MATH 45.0	

Overall SEI: 43.9

236–NANCY J. COCHRAN ELEMENTARY SCHOOL 2014-15 DIVISION 3

AEIS Rating: Improvement Required





Overall SEI: 50.2 AEIS Rating: Met Standard

STAAR		
Grade 3		
		54.8 STAAR READING
		51.2 STAAR MATH
Grade 4		
	STAAR READING 49.4	
		57.0 STAAR WRITING
Grade 5	STAAR MATH 47.6	
Grade 5	STAAR READING 38.6	
		52.4 STAAR MATH
	STAAR SCIENCE 44.3	
Core ACP		
Grade 1		
		54.2 ACP READING/LA
	ACP MATH 44.9	
Grade 2		
	ACP READING/LA 45.5	
		61.4 ACP MATH
Grade 3	1	
		50.3 ACP READING/LA
		64.5 ACP SOCIAL STUDIES
	ACP MATH 47.2	
Grade 4		69.0 ACP SCIENCE
Graue 4	1	54.6 ACP READING/LA
	ACP SOCIAL STUDIES 46.5	
		52.6 ACP MATH
		62.4 ACP SCIENCE
Grade 5		
	ACP READING/LA 42.6	
	ACP SOCIAL STUDIES 43.7	
	ACP MATH 47.7	
		51.3 ACP SCIENCE
Other		
Grade 1		
	NORM-REFERENCED READING 45.7	
	NORM-REFERENCED MATH 49.2	
Grade 2		
	NORM-REFERENCED READING 43.5	61.1 NORM-REFERENCED MATH

Overall SEI: 56.7	
AEIS Rating: Met Standard	

239–ARTURO SALAZAR ELEMENTARY SCHOOL

2014-15 DIVISION 3

STAAR	
Grade 3	
	54.7 STAAR READING
	55.9 STAAR MATH
Grade 4	
	52.6 STAAR READING
	55.8 STAAR WRITING
	67.4 STAAR MATH
Grade 5	52.0 STAAR READING
	62.0 STAAR MATH 62.2 STAAR SCIENCE
	62.2 STAAR SUIENCE
Core ACP Grade 1	
	59.9 ACP READING/LA
	51.3 ACP MATH
Grade 2	
	69.2 ACP READING/LA
	60.0 ACP MATH
Grade 3	
	59.7 ACP READING/LA
	66.4 ACP SOCIAL STUDIES
ACP MATH 49.	7
	62.4 ACP SCIENCE
Grade 4	
ACP READING/LA 45.9	
	54.0 ACP SOCIAL STUDIES
	52.8 ACP MATH
	55.3 ACP SCIENCE
Grade 5	
	50.5 ACP READING/LA
	53.7 ACP SOCIAL STUDIES
	67.2 ACP MATH
	65.1 ACP SCIENCE
Other	
Grade 1	
	51.3 NORM-REFERENCED READING
Create 2	51.8 NORM-REFERENCED MATH
Grade 2	62.8 NORM-REFERENCED READING
	65.4 NORM-REFERENCED MATH



NOTES: "Overall SEI" has an average of 50 and standard deviation of 5; the range for an "average" overall SEI is 45 to 55. Component SEIs (e.g. Grade 5 STAAR READING or PSAT WRITING) each have an average of 50 and standard deviation of 10; the range for an "average" component SEI is 40 to 60. Component SEIs are computed only if at least eight tests are included.

NORM-REFERENCED MATH 45.4

244–SEAGOVILLE NORTH ELEMENTARY SCHOOL

2014-15 DIVISION 5

Overall SEI: 45.8 AEIS Rating: Met Standard

STAAR		
Grade 3		
	STAAR READING 38.2	
	STAAR MATH 35.9	
Grade 4		
	STAAR READING 40.3	
	STAAR WRITING 48.3	
	STAAR MATH 45.6	
Grade 5		
	STAAR READING 47.1	
	STAAR MATH 47.8	
	STAAR SCIENCE 43.1	
Core ACP		
Grade 1		
		53.9 ACP READING/LA
		51.2 ACP MATH
Grade 2		
	ACP READING/LA 38.0	
	ACP MATH 25.6	
Grade 3		
	ACP READING/LA 42.0	
		50.1 ACP SOCIAL STUDIES
	ACP MATH 39.7	
		52.9 ACP SCIENCE
Grade 4		
		53.4 ACP READING/LA
	ACP SOCIAL STUDIES 49.0	
	ACP MATH 41.1	
		54.7 ACP SCIENCE
Grade 5		
		50.5 ACP READING/LA
		66.7 ACP SOCIAL STUDIES
		50.7 ACP MATH
	ACP SCIENCE 41.7	
Other		
Grade 1		
		55.6 NORM-REFERENCED READING
		52.1 NORM-REFERENCED MATH
Grade 2		
	NORM-REFERENCED READING 42.9	
	NORM-REFERENCED MATH 36.2	

Overall SEI: 51.5 AEIS Rating: Met Standard

247-ADELFA B. CALLEJO ELEMENTARY SCHOOL

2014-15 DIVISION 4

STAAR	
Grade 3	
	STAAR READING 48.8
	STAAR MATH 49.8
Grade 4	
	AAR READING 43.6
STAAR WF	RITING 35.5
	STAAR MATH 43.0
Grade 5	
	64.6 STAAR READING
	55.2 STAAR MATH
	53.7 STAAR SCIENCE
Core ACP	
Grade 1	55.9 ACP READING/LA
	64.5 ACP MATH
Grade 2	
	55.6 ACP READING/LA
	64.0 ACP MATH
Grade 3	
	52.0 ACP READING/LA
ACP SO	OCIAL STUDIES 44.7
	ACP MATH 48.1
AC	CP SCIENCE 41.3
Grade 4	
	ACP READING/LA 46.3
	51.9 ACP SOCIAL STUDIES
	ACP MATH 41.5
	ACP SCIENCE 47.8
Grade 5	
	63.4 ACP READING/LA
	66.5 ACP SOCIAL STUDIES
	59.6 ACP MATH
	62.2 ACP SCIENCE
Other	
Grade 1	
	55.0 NORM-REFERENCED READING
	52.9 NORM-REFERENCED MATH
Grade 2	
	55.2 NORM-REFERENCED READING
	54.9 NORM-REFERENCED MATH

250-WHITNEY M. YOUNG, JR. ELEMENTARY SCHOOL

Overall SEI: 55.5

2014-15 DIVISIO	N 4	AEIS Rating: Met Standard
STAAR		
Grade 3		
		63.0 STAAR READING
	STAAR MATH 46.4	
Grade 4		
		61.3 STAAR READING
		54.7 STAAR WRITING
		56.5 STAAR MATH
Out de F		
Grade 5	l	
		56.5 STAAR READING
		67.7 STAAR MATH
		63.8 STAAR SCIENCE
Core ACP		
Grade 1		
	ACP READING/LA 47.7	
		53.2 ACP MATH
Grade 2		
	-	74.1 ACP READING/LA
		85.1 ACP MATH
Grade 3		
	ACP READING/LA 44.5	
	ACP SOCIAL STUDIES 45.0	
	ACP MATH 43.0	
	ACP SCIENCE 35.0	
Grade 4	1	
		52.8 ACP READING/LA
		58.4 ACP SOCIAL STUDIES
		60.1 ACP MATH
		51.6 ACP SCIENCE
Grade 5		
	-	67.0 ACP READING/LA
		51.3 ACP SOCIAL STUDIES
		63.5 ACP MATH
		70.0 ACP SCIENCE
Other		
Grade 1	l	
	NORM-REFERENCED READING 30.6	
	NORM-REFERENCED MATH 31.8	
Grade 2		
		67.6 NORM-REFERENCED READING
		76.5 NORM-REFERENCED MATH

260-LORENZO DE ZAVALA ELEMENTARY SCHOOL

Overall SEI: 46.1 AEIS Rating: Met Standard

2014-15 DIVISIOI	N 3
STAAR	

Grade 3		
		52.3 STAAR READING
	STAAR MATH 42.0	
Grade 4		
		54.7 STAAR READING
	STAAR WRITING 46.3	
	STAAR MATH 46.8	
Grade 5		
Cidde 5	STAAR READING 42.6	
	STAAR MATH 40.7	
	STAAR SCIENCE 46.8	
Core ACP		
Grade 1		
	ACP READING/LA 37.6	
		55.1 ACP MATH
Grade 2	l	
	ACP READING/LA 36.4	
	ACP MATH 35.6	
Grade 3		
	ACP READING/LA 45.7	
		51.1 ACP SOCIAL STUDIES
	ACP MATH 41.8	
	ACP SCIENCE 46.5	
Grade 4		
	ACP READING/LA 47.0	
	_	50.6 ACP SOCIAL STUDIES
		51.6 ACP MATH
Out of F	ACP SCIENCE 47.3	
Grade 5		
	ACP READING/LA 40.0	
	ACP SOCIAL STUDIES 45.6	
	ACP MATH 47.2	
	ACP SCIENCE 41.5	
Other		
Grade 1		
		51.5 NORM-REFERENCED READING
		50.2 NORM-REFERENCED MATH
Grade 2		·
	NORM-REFERENCED READING 35.2	
	NORM-REFERENCED MATH 40.0	

STAAR Grade 3

Grade 4

263–J.P. STARKS ELEMENTARY SCHOOL **Overall SEI: 50.0** 2014-15 DIVISION 2 AEIS Rating: Met Standard STAAR READING 48.2 50.7 STAAR MATH 57.7 STAAR READING 71.3 STAAR WRITING



264–RONALD E. MCNAIR ELEMENTARY SCHOOL

Overall SEI: 39.5

2014-15 DIVISION 1 **AEIS Rating: Improvement Required STAAR** Grade 3 STAAR READING 39.5 STAAR MATH 37.7 Grade 4 STAAR READING 27.5 STAAR WRITING 33.3 STAAR MATH 27.0 Grade 5 STAAR READING 26.7 STAAR MATH 37.1 STAAR SCIENCE 19.8 Core ACP Grade 1 ACP READING/LA 39.7 ACP MATH 32.0 Grade 2 66.2 ACP READING/LA 54.4 ACP MATH Grade 3 ACP READING/LA 37.6 ACP SOCIAL STUDIES 40.7 ACP MATH 40.7 ACP SCIENCE 35.1 Grade 4 ACP READING/LA 26.6 ACP SOCIAL STUDIES 46.1 ACP MATH 28.9 ACP SCIENCE 33.7 Grade 5 ACP READING/LA 33.4 ACP SOCIAL STUDIES 46.4 ACP MATH 40.8 ACP SCIENCE 26.2 Other Grade 1 NORM-REFERENCED READING 42.0 NORM-REFERENCED MATH 39.1 Grade 2 62.6 NORM-REFERENCED READING 56.7 NORM-REFERENCED MATH

ativonass Inday (SEI) Datail - 1-

2013-14 School Effectiveness Index (SEI) Detail		
265-ELADIO MARTINEZ LEARNING CENTER		Overall SEI: 57.0
2014-15 DIVISION 3		AEIS Rating: Met Standard
STAAR		
Grade 3		
	61.2 STAAR READING	
	70.1 STAAR MATH	
Grade 4		
	55.1 STAAR READING	
	58.8 STAAR WRITING	
	63.9 STAAR MATH	
Grade 5		
	54.1 STAAR READING	
	64.3 STAAR MATH	

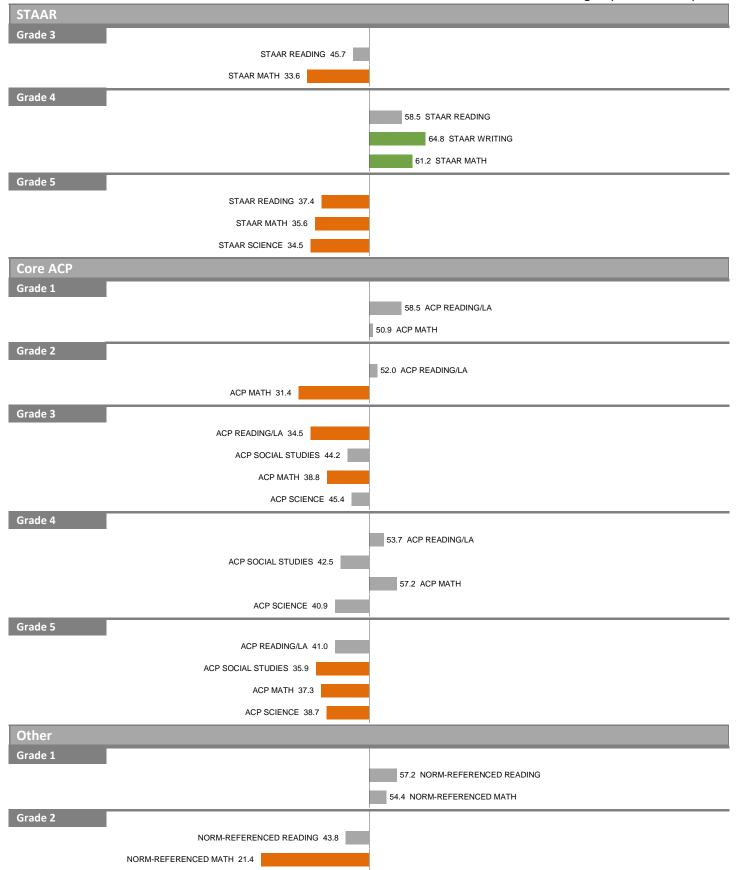
	54.8 STAAR SCIENCE
Core ACP	
Grade 1	
	51.8 ACP READING/LA
	54.0 ACP MATH
Grade 2	
	52.8 ACP READING/LA
	55.7 ACP MATH
Grade 3	
	63.4 ACP READING/LA
	57.7 ACP SOCIAL STUDIES
	61.3 ACP MATH
ACP SCIENCE 43.6	
Grade 4	
	58.6 ACP READING/LA
	52.8 ACP SOCIAL STUDIES
	55.0 ACP MATH
ACP SCIENCE 47.1	
Grade 5	
	52.8 ACP READING/LA
	52.7 ACP SOCIAL STUDIES
	53.8 ACP MATH
	55.5 ACP SCIENCE
Other	
Grade 1	
	51.6 NORM-REFERENCED READING
	56.4 NORM-REFERENCED MATH
Grade 2	
	57.4 NORM-REFERENCED READING
	66.1 NORM-REFERENCED MATH

266–FREDERICK DOUGLASS ELEMENTARY SCHOOL

2014-15 DIVISION 5

Overall SEI: 45.8

AEIS Rating: Improvement Required






2014-15 DIVISION 3

STAAR

Overall SEI: 39.8

AEIS Rating: Improvement Required



269-ONESIMO HERNANDEZ ELEMENTARY SCHOOL

Overall SEI: 42.4


2014-15 DIVISION	N 3	AEIS Rating: Improvement Required
STAAR		
Grade 3		
	STAAR READING 44.8	
	STAAR MATH 44.0	
Grade 4		
	STAAR READING 34.2	
	STAAR WRITING 36.8	
	STAAR MATH 38.9	
Grade 5		
	STAAR READING 47.8	
	STAAR MATH 44.1	
	STAAR SCIENCE 40.0	
Core ACP		
Grade 1		
	ACP READING/LA 44.3	
	ACP MATH 40.8	
Grade 2		
	ACP READING/LA 41.2	
	ACP MATH 42.2	
Grade 3		
	ACP READING/LA 49.3	
	ACP SOCIAL STUDIES 41.7	
	ACP MATH 47.0	
	ACP SCIENCE 37.5	
Grade 4		
	ACP READING/LA 26.9	
	ACP SOCIAL STUDIES 39.3	
	ACP MATH 41.0	
Que de F	ACP SCIENCE 41.5	
Grade 5	ACP READING/LA 48.6	
	ACP READING/LA 48.6	
		51.3 ACP SOCIAL STUDIES
	ACP MATH 45.9	
	ACP SCIENCE 39.8	
Other		
Grade 1		
	NORM-REFERENCED READING 44.0	
	NORM-REFERENCED MATH 34.2	
Grade 2		
	NORM-REFERENCED READING 40.7	
	NORM-REFERENCED MATH 40.9	

270–EDUARDO MATA ELEMENTARY SCHOOL

2014-15 DIVISION 4

AEIS Rating: Met Standard

Overall SEI: 44.1



271–JULIAN T. SALDIVAR ELEMENTARY SCHOOL

2014-15 DIVISION 1


Overall SEI: 52.1 AEIS Rating: Met Standard

STAAR	
Grade 3	
	65.6 STAAR READING
STAAR MATH 49.3	
Grade 4 STAAR READING 42.4	
STAAR WRITING 40.5	
	52.2 STAAR MATH
Grade 5	
	55.7 STAAR READING
STAAR MATH 43.0	
	50.2 STAAR SCIENCE
Core ACP	
Grade 1	
	50.8 ACP READING/LA
	60.4 ACP MATH
Grade 2	58.8 ACP READING/LA
	60.4 ACP MATH
Grade 3	
	54.4 ACP READING/LA
	62.1 ACP SOCIAL STUDIES
	54.8 ACP MATH
	59.3 ACP SCIENCE
Grade 4	
ACP READING/LA 49.4	
	51.0 ACP SOCIAL STUDIES
	57.4 ACP MATH
	52.2 ACP SCIENCE
Grade 5	58.2 ACP READING/LA
	56.0 ACP SOCIAL STUDIES
ACP MATH 49.	
	54.4 ACP SCIENCE
Other	
Grade 1	
	51.9 NORM-REFERENCED READING
	54.8 NORM-REFERENCED MATH
Grade 2	
	61.9 NORM-REFERENCED READING
	50.1 NORM-REFERENCED MATH

2013-14 School Effectiveness Index (SEI) Detail 272-MARIA MORENO ELEMENTARY SCHOOL Overall SEI: 50.7 2014-15 DIVISION 1 **AEIS Rating: Improvement Required STAAR** Grade 3 STAAR READING 47.1 61.3 STAAR MATH Grade 4 STAAR READING 44.2 STAAR WRITING 33.6 STAAR MATH 46.8 Grade 5 52.7 STAAR READING STAAR MATH 43.4 STAAR SCIENCE 47.5 Core ACP Grade 1 59.2 ACP READING/LA 59.0 ACP MATH Grade 2 55.7 ACP READING/LA 51.6 ACP MATH Grade 3 57.8 ACP READING/LA 53.5 ACP SOCIAL STUDIES 83.5 ACP MATH 56.0 ACP SCIENCE Grade 4 ACP READING/LA 42.6 ACP SOCIAL STUDIES 42.1 ACP MATH 45.6 50.8 ACP SCIENCE Grade 5 55.6 ACP READING/LA ACP SOCIAL STUDIES 42.7 55.5 ACP MATH 51.3 ACP SCIENCE Other Grade 1 54.0 NORM-REFERENCED READING 56.6 NORM-REFERENCED MATH Grade 2

60.5 NORM-REFERENCED READING

NORM-REFERENCED MATH 49.9



NOTES: "Overall SEI" has an average of 50 and standard deviation of 5; the range for an "average" overall SEI is 45 to 55. Component SEIs (e.g. Grade 5 STAAR READING or PSAT WRITING) each have an average of 50 and standard deviation of 10; the range for an "average" component SEI is 40 to 60. Component SEIs are computed only if at least eight tests are included.

50.5 NORM-REFERENCED MATH

274-MARY MCLEOD BETHUNE ELEMENTARY SCHOOL

Overall SEI: 52.2 AEIS Rating: Met Standard

2014-15 DIVISION 3

STAAR		
Grade 3		
	STAAR READING 44.5	
		54.4 STAAR MATH
Grade 4		
		51.5 STAAR READING
	STAAR WRITING 45.1	
	STAAR MATH 45.2	
Grade 5		
		51.8 STAAR READING
		57.9 STAAR MATH
	STAAR SCIENCE 47.0	
Core ACP		
Grade 1		
		67.8 ACP READING/LA
		67.8 ACP MATH
Grade 2	_	
	ACP READING/LA 47.4	
		53.0 ACP MATH
Grade 3	_	
	ACP READING/LA 45.4	
		58.2 ACP SOCIAL STUDIES
		54.7 ACP MATH
		59.8 ACP SCIENCE
Grade 4		
	ACP READING/LA 45.9	
		53.8 ACP SOCIAL STUDIES
	ACP MATH 38.3	
		57.2 ACP SCIENCE
Grade 5		
		51.0 ACP READING/LA
		50.4 ACP SOCIAL STUDIES
		56.6 ACP MATH
	ACP SCIENCE 47.6	
Other		
Grade 1		
		61.5 NORM-REFERENCED READING
		57.5 NORM-REFERENCED MATH
Grade 2		
		50.7 NORM-REFERENCED READING
		60.4 NORM-REFERENCED MATH

275-LOUISE WOLFF KAHN ELEMENTARY SCHOOL

Overall SEI: 51.7 AEIS Rating: Met Standard

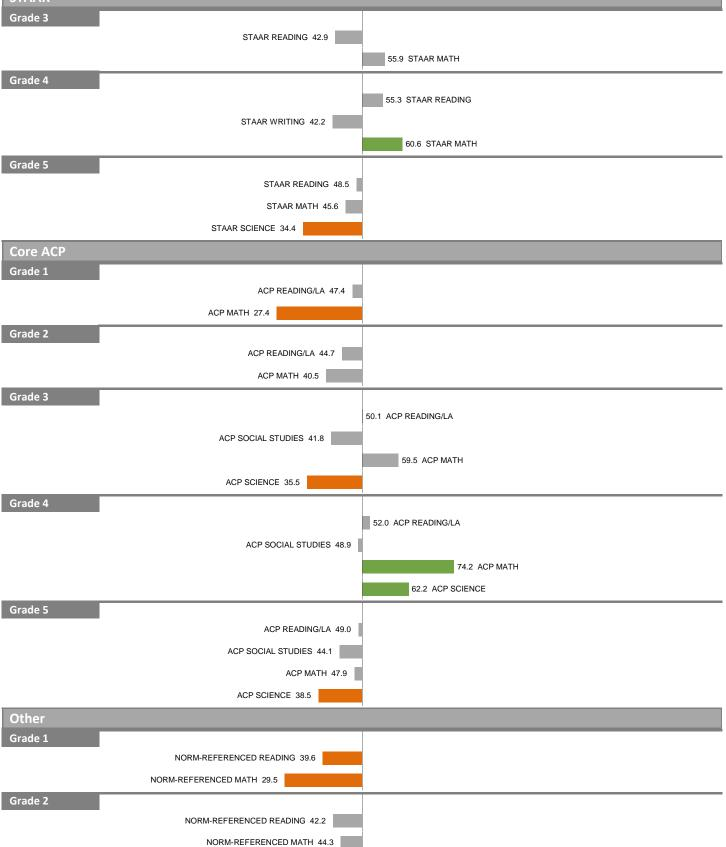
2014-15 DIVISION 1

STAAR		
Grade 3		
	STAAR READING 46.8	
	STAAR MATH 37.8	
Grade 4		
	STAAR READING 49.5	
	STAAR WRITING 47.2	
	STAAR MATH 48.4	
Grade 5		
		52.7 STAAR READING
		51.2 STAAR MATH
		51.6 STAAR SCIENCE
Core ACP		
Grade 1		
		62.2 ACP READING/LA
		62.6 ACP MATH
Grade 2		50.6 ACP READING/LA
		61.4 ACP MATH
Grade 3		
Glaue 5	ACP READING/LA 44.8	
	ACP SOCIAL STUDIES 43.1	
	ACP MATH 38.9	
	ACP SCIENCE 43.2	
Grade 4		
		50.2 ACP READING/LA
		56.6 ACP SOCIAL STUDIES
		52.9 ACP MATH
	ACP SCIENCE 41.4	
Grade 5		
		63.5 ACP READING/LA
		54.3 ACP SOCIAL STUDIES
		51.8 ACP MATH
		53.1 ACP SCIENCE
Other		
Grade 1		
		56.3 NORM-REFERENCED READING
		60.5 NORM-REFERENCED MATH
Grade 2		
		57.3 NORM-REFERENCED READING
		65.6 NORM-REFERENCED MATH

276–GILBERT CUELLAR, SR. ELEMENTARY SCHOOL

Overall SEI: 46.3 AEIS Rating: Met Standard

2014-15 DIVISION 5 STAAR



2014-15 DIVISION 1

CTAAD

277-THOMAS TOLBERT ELEMENTARY SCHOOL **Overall SEI: 46.9** AEIS Rating: Met Standard

STAAK		
Grade 3		
		58.0 STAAR READING
		58.2 STAAR MATH
Grade 4		
		51.9 STAAR READING
	STAAR WRITING 44.9	
	STAAR MATH 45.1	
Grade 5		
	STAAR READING 42.3	
	STAAR MATH 32.3	
	STAAR SCIENCE 42.6	
Core ACP		
Grade 1		
	ACP READING/LA 49.9	
		51.0 ACP MATH
Grade 2		
	ACP READING/LA 42.8	
		54.9 ACP MATH
Grade 3		
		55.6 ACP READING/LA
		53.6 ACP SOCIAL STUDIES
		56.6 ACP MATH
		50.1 ACP SCIENCE
Grade 4		
	ACP READING/LA 45.9	
	ACP SOCIAL STUDIES 44.8	
	ACP MATH 40.6	
	ACP SCIENCE 43.8	
Grade 5		
		53.5 ACP READING/LA
	ACP SOCIAL STUDIES 34.6	
	ACP MATH 41.0	
	ACP SCIENCE 41.4	
Other		
Grade 1		
	NORM-REFERENCED READING 41.6	
	NORM-REFERENCED MATH 42.7	
Grade 2		
	NORM-REFERENCED READING 48.0	
	NORM-REFERENCED MATH 45.2	

278–LEONIDES GONZALEZ CIGARROA, M.D. ELEMENTARY SCHOOL

Overall SEI: 49.1 AEIS Rating: Met Standard

2014-15 DIVISION	N 1	AEIS Rating: Met Standard
STAAR		
Grade 3		
		56.7 STAAR READING
	STAAR MATH 39.5	
Grade 4		
		62.7 STAAR READING
		57.1 STAAR WRITING
	STAAR MATH 48.6	
Grade 5	-	
	STAAR READING 43.4	
	STAAR MATH 40.6	
	STAAR SCIENCE 49.7	
Core ACP		
Grade 1		
	ACP READING/LA 41.7	
	ACP MATH 44.1	
Grade 2		
	ACP READING/LA 44.3	
	ACP MATH 44.1	
Grade 3		
		52.4 ACP READING/LA
		52.0 ACP SOCIAL STUDIES
	ACP MATH 37.4	
Grade 4	ACP SCIENCE 46.3	
Grade 4		51.7 ACP READING/LA
		62.9 ACP SOCIAL STUDIES
		52.5 ACP MATH
		60.0 ACP SCIENCE
Grade 5		
	ACP READING/LA 38.3	
		54.1 ACP SOCIAL STUDIES
	ACP MATH 42.2	
		53.5 ACP SCIENCE
Other		
Grade 1		
		53.1 NORM-REFERENCED READING
	NORM-REFERENCED MATH 46.2	
Grade 2		
	NORM-REFERENCED READING 46.9	
	NORM-REFERENCED MATH 45.7	

Overall SEI: 52.4

279-JERRY R. JUNKINS ELEMENTARY SCHOOL

2014-15 DIVISION 2

AEIS Rating: Met Standard **STAAR** Grade 3 66.6 STAAR READING 58.2 STAAR MATH Grade 4 STAAR READING 41.6 STAAR WRITING 49.1 50.7 STAAR MATH Grade 5 65.1 STAAR READING 51.2 STAAR MATH 54.5 STAAR SCIENCE Core ACP Grade 1 ACP READING/LA 49.9 ACP MATH 45.8 Grade 2 54.4 ACP READING/LA 53.2 ACP MATH Grade 3 63.9 ACP READING/LA 58.5 ACP SOCIAL STUDIES 53.4 ACP MATH 58.2 ACP SCIENCE Grade 4 ACP READING/LA 45.6 ACP SOCIAL STUDIES 36.9 ACP MATH 45.7 ACP SCIENCE 39.8 Grade 5 61.3 ACP READING/LA 50.1 ACP SOCIAL STUDIES ACP MATH 44.1 51.8 ACP SCIENCE Other Grade 1 NORM-REFERENCED READING 43.2 59.3 NORM-REFERENCED MATH Grade 2 55.4 NORM-REFERENCED READING NORM-REFERENCED MATH 47.4



2014-15 DIVISION 3

Overall SEI: 48.6 AEIS Rating: Met Standard

STAAR Grade 3 STAAR READING 49.2 61.0 STAAR MATH Grade 4 STAAR READING 39.6 STAAR WRITING 46.4 STAAR MATH 37.0 Grade 5 STAAR READING 43.8 STAAR MATH 49.0 STAAR SCIENCE 47.5 Core ACP Grade 1 ACP READING/LA 45.5 ACP MATH 39.8 Grade 2 ACP READING/LA 46.0 ACP MATH 46.9 Grade 3 54.8 ACP READING/LA 54.3 ACP SOCIAL STUDIES 62.8 ACP MATH 53.7 ACP SCIENCE Grade 4 ACP READING/LA 38.8 55.4 ACP SOCIAL STUDIES ACP MATH 38.6 59.2 ACP SCIENCE Grade 5 62.5 ACP READING/LA 67.1 ACP SOCIAL STUDIES ACP MATH 45.1 53.1 ACP SCIENCE Other Grade 1 57.7 NORM-REFERENCED READING NORM-REFERENCED MATH 47.2 Grade 2 50.9 NORM-REFERENCED READING NORM-REFERENCED MATH 40.3

281–CESAR CHAVEZ ELEMENTARY SCHOOL	Overall SEI: 53.8
2014-15 DIVISION 3 STAAR	AEIS Rating: Met Standard
Grade 3	
	53.8 STAAR READING
	52.9 STAAR MATH
Grade 4	
	65.5 STAAR READING
	61.0 STAAR WRITING
	70.8 STAAR MATH
Grade 5	
STAAR READING 48.5	54.4 STAAR MATH
STAAR SCIENCE 44.1	
Core ACP	۹
Grade 1	
	60.0 ACP READING/LA
	65.3 ACP MATH
Grade 2	
ACP READING/LA 38.6	
	50.2 ACP MATH
Grade 3	51.2 ACP READING/LA
	60.1 ACP SOCIAL STUDIES
ACP MATH 47.2	
ACP SCIENCE 47.9	
Grade 4	
	73.1 ACP READING/LA
	52.5 ACP SOCIAL STUDIES
	72.3 ACP MATH
	70.1 ACP SCIENCE
Grade 5	
ACP READING/LA 46.5	
	60.8 ACP SOCIAL STUDIES 54.6 ACP MATH
	50.7 ACP SCIENCE
Other	
Grade 1	
	52.8 NORM-REFERENCED READING
	64.8 NORM-REFERENCED MATH
Grade 2	
NORM-REFERENCED READING 37.9	
NORM-REFERENCED MATH 40.1	

283-ESPERANZA "HOPE" MEDRANO ELEMENTARY SCHOOL

Overall SEI: 45.6 AEIS Rating: Met Standard

2014-15 DIVISION 3

STAAR		
Grade 3		
	STAAR READING 40.1	
	STAAR MATH 40.1	
Grade 4		
	STAAR READING 40.3	
	STAAR WRITING 40.7	
	STAAR MATH 41.6	
Grade 5	I	
	STAAR READING 39.2	
	STAAR MATH 48.2	
	STAAR SCIENCE 38.3	
Core ACP		
Grade 1	I	
	ACP READING/LA 48.8	
		58.3 ACP MATH
Grade 2		
	ACP READING/LA 34.6	
Curde 2	ACP MATH 40.6	
Grade 3	ACP READING/LA 35.6	
	ACP SOCIAL STUDIES 49.1	
	ACP MATH 42.0	
	ACP SCIENCE 49.1	
Grade 4	ACT OULINGE 40.1	
Cittae 4	ACP READING/LA 46.6	
		50.4 ACP SOCIAL STUDIES
	ACP MATH 37.2	
	ACP SCIENCE 49.6	
Grade 5		
	ACP READING/LA 43.5	
		56.4 ACP SOCIAL STUDIES
	ACP MATH 42.8	
	ACP SCIENCE 44.2	
Other		1
Grade 1		
	-	62.7 NORM-REFERENCED READING
		55.2 NORM-REFERENCED MATH
Grade 2		
	NORM-REFERENCED READING 41.3	
	NORM-REFERENCED MATH 49.5	

284–HIGHLAND MEADOWS ELEMENTARY SCHOOL

2014-15 DIVISION 2

Overall SEI: 53.5 AEIS Rating: Met Standard

STAAR		
Grade 3		
		59.5 STAAR READING
		53.1 STAAR MATH
Grade 4		
	_	57.3 STAAR READING
	STAAR WRITING 47.9	
	STAAR MATH 49.5	
Grade 5	1	
		62.3 STAAR READING
		53.7 STAAR MATH
		58.6 STAAR SCIENCE
Core ACP		
Grade 1	1	
		55.6 ACP READING/LA
0.10		53.7 ACP MATH
Grade 2	I	56.6 ACP READING/LA
Grade 3	ACP MATH 48.5	
Graue S	1	61.9 ACP READING/LA
	ACP SOCIAL STUDIES 49.6	
		52.1 ACP MATH
		52.1 ACF MATH 52.8 ACP SCIENCE
Grade 4		
	ACP READING/LA 45.7	
	ACP SOCIAL STUDIES 49.3	
	ACP MATH 45.3	
	ACP SCIENCE 41.7	
Grade 5		
		59.5 ACP READING/LA
	ACP SOCIAL STUDIES 40.5	
		59.6 ACP MATH
		56.6 ACP SCIENCE
Other		
Grade 1		
		59.5 NORM-REFERENCED READING
		54.8 NORM-REFERENCED MATH
Grade 2		
		53.2 NORM-REFERENCED READING
	NORM-REFERENCED MATH 49.0	



2014-15 DIVISION 2

Overall SEI: 50.6 AEIS Rating: Met Standard

STAAR Grade 3 STAAR READING 40.3 61.0 STAAR MATH Grade 4 55.8 STAAR READING 56.0 STAAR WRITING 62.9 STAAR MATH Grade 5 52.6 STAAR READING STAAR MATH 40.2 52.9 STAAR SCIENCE Core ACP Grade 1 ACP READING/LA 49.9 54.5 ACP MATH Grade 2 ACP READING/LA 49.7 ACP MATH 45.9 Grade 3 ACP READING/LA 46.9 ACP SOCIAL STUDIES 40.0 60.3 ACP MATH 50.7 ACP SCIENCE Grade 4 51.3 ACP READING/LA ACP SOCIAL STUDIES 46.8 62.1 ACP MATH ACP SCIENCE 48.5 Grade 5 56.1 ACP READING/LA ACP SOCIAL STUDIES 41.6 ACP MATH 38.2 50.5 ACP SCIENCE Other Grade 1 51.8 NORM-REFERENCED READING 53.1 NORM-REFERENCED MATH Grade 2 NORM-REFERENCED READING 45.4 NORM-REFERENCED MATH 42.0

287-CELESTINO MAURICIO SOTO, JR. ELEMENTARY SCHOOL

Overall SEI: 43.4 AFIS Bating: Met Standard


2014-15 DIVISION	N 3	AEIS Rating: Met Standard
STAAR		
Grade 3		
		52.9 STAAR READING
	STAAR MATH 34.3	
Grade 4		
	STAAR READING 40.6	
	STAAR WRITING 30.9	
	STAAR MATH 33.6	
Grade 5		
	STAAR READING 43.2	
	STAAR MATH 46.3	
		50.6 STAAR SCIENCE
Core ACP		
Grade 1		
	ACP READING/LA 33.4	
	ACP MATH 40.6	
Grade 2		
	ACP READING/LA 46.3	
	ACP MATH 37.4	
Grade 3		
		56.9 ACP READING/LA
	ACP SOCIAL STUDIES 46.1	
	ACP MATH 43.7	
		60.5 ACP SCIENCE
Grade 4		
	ACP READING/LA 34.9	
	ACP SOCIAL STUDIES 47.3	
	ACP MATH 44.1	
	ACP SCIENCE 49.9	
Grade 5		
	ACP READING/LA 49.4	
	ACP SOCIAL STUDIES 47.7	
	ACP MATH 43.0	
	ACP SCIENCE 49.2	
Other		
Grade 1		
	NORM-REFERENCED READING 39.4	
	NORM-REFERENCED MATH 34.5	
Grade 2		
	NORM-REFERENCED READING 44.1	
	NORM-REFERENCED MATH 45.9	

289-FELIX G. BOTELLO ELEMENTARY SCHOOL

2014-15 DIVISION 5



AEIS Rating: Met Standard




301–WILMER-HUTCHINS ELEMENTARY SCHOOL

2014-15 DIVISION 5

Overall SEI: 43.0

AEIS Rating: Improvement Required



303-THELMA E. PAGE RICHARDSON ELEMENTARY SCHOOL

Overall SEI: 47.3 AEIS Rating: Met Standard

2014-15 DIVISION 2

STAAR	
Grade 3	
STAAR READING 37.1	
STAAR MATH 47.9	
Grade 4	
	55.7 STAAR READING
	54.6 STAAR WRITING
	59.8 STAAR MATH
Grade 5	
STAAR READING 47.2	
STAAR MATH 45.2	
	54.3 STAAR SCIENCE
Core ACP	
Grade 1	
ACP READING/LA 49.	
	52.6 ACP MATH
Grade 2	
	57.2 ACP READING/LA
	53.3 ACP MATH
Grade 3 ACP READING/LA 45.4	
ACP SOCIAL STUDIES 36.5	
ACP SCIENCE 36.6 Grade 4	
ACP READING/LA 46.7	
ACP SOCIAL STUDIES 43.7	
	62.6 ACP MATH
ACP SCIENCE 42.4	
Grade 5	
ACP READING/LA 41.0	
ACP SOCIAL STUDIES 37.2	
ACP MATH 37.2	
ACP SCIENCE 49.2	
Other	۹
Grade 1	
NORM-REFERENCED READING 35.9	
NORM-REFERENCED MATH 48.8	
Grade 2	<u> </u>
NORM-REFERENCED READING 35.6	
NORM-REFERENCED MATH 43.0	

304–GEORGE H.W. BUSH ELEMENTARY SCHOOL

2014-15 DIVISION 2

Overall SEI: 53.5 AEIS Rating: Met Standard

STAAR Grade 3 52.4 STAAR READING 63.3 STAAR MATH Grade 4 STAAR READING 44.8 STAAR WRITING 46.0 STAAR MATH 47.4 Grade 5 54.9 STAAR READING STAAR MATH 44.5 64.0 STAAR SCIENCE Core ACP Grade 1 62.7 ACP READING/LA 61.4 ACP MATH Grade 2 52.4 ACP READING/LA ACP MATH 45.6 Grade 3 52.4 ACP READING/LA ACP SOCIAL STUDIES 45.8 52.9 ACP MATH ACP SCIENCE 47.6 Grade 4 56.5 ACP READING/LA ACP SOCIAL STUDIES 47.8 ACP MATH 44.7 ACP SCIENCE 46.8 Grade 5 53.9 ACP READING/LA 76.0 ACP SOCIAL STUDIES 50.0 ACP MATH 62.4 ACP SCIENCE Other Grade 1 57.3 NORM-REFERENCED READING 67.5 NORM-REFERENCED MATH Grade 2 56.7 NORM-REFERENCED READING 52.4 NORM-REFERENCED MATH

305–EBBY HALLIDAY ELEMENTARY SCHOOL

Overall SEI: 42.9

2014-15 DIVISION	Ν 5	AEIS Rating: Improvement Required
STAAR		
Grade 3		
		50.3 STAAR READING
	STAAR MATH 40.3	
Grade 4		
	STAAR READING 33.6	
	STAAR WRITING 38.5	
	STAAR MATH 49.4	
Grade 5		
	STAAR READING 48.6	
	STAAR MATH 34.1	
	STAAR SCIENCE 20.8	
Core ACP Grade 1		
Glade I		51.3 ACP READING/LA
0		55.1 ACP MATH
Grade 2		
	ACP READING/LA 30.0	
	ACP MATH 39.5	
Grade 3		
		53.6 ACP READING/LA
	ACP SOCIAL STUDIES 49.8	
	ACP MATH 40.7	
	ACP SCIENCE 41.2	
Grade 4		
	ACP READING/LA 36.8	
	ACP SOCIAL STUDIES 47.1	
		51.2 ACP MATH
	ACP SCIENCE 38.8	
Grade 5		
	ACP READING/LA 37.3	
	ACP SOCIAL STUDIES 47.2	
	ACP MATH 31.9	
	ACP SCIENCE 25.3	
Other		1
Grade 1		
		52.4 NORM-REFERENCED READING
		60.9 NORM-REFERENCED MATH
Grade 2		
Graue 2	NORM-REFERENCED READING 39.1	
	NORM-REFERENCED MATH 32.5	