
101-JOHN QUINCY ADAMS

Overall SEI: 52.5






103-GABE P. ALLEN

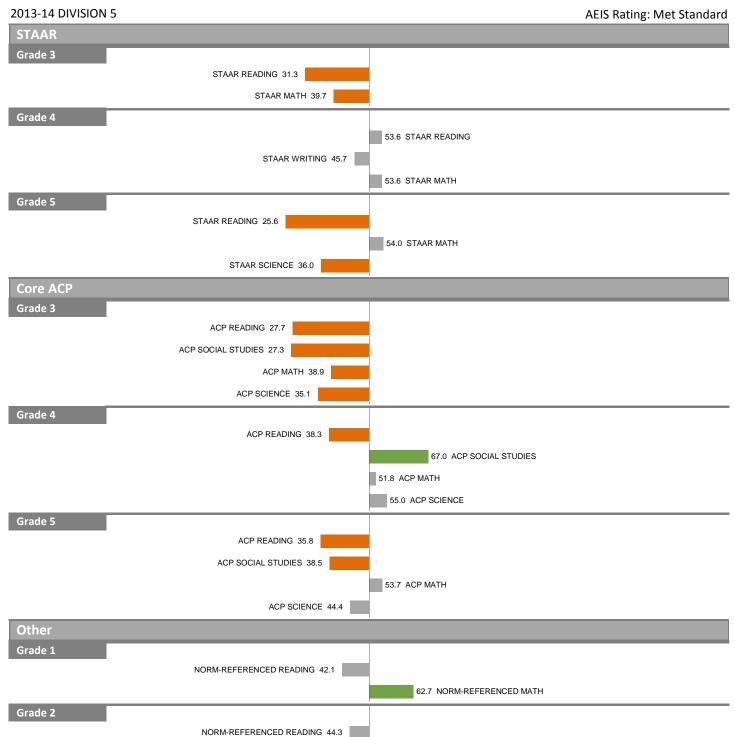
Overall SEI: 45.6





104-WILLIAM M. ANDERSON

Overall SEI: 44.1




NOTES: "Overall SEI" has an average of 50 and standard deviation of 5; the range for an "average" overall SEI is 45 to 55. Component SEIs (e.g. "Grade 5 STAAR READING" or "PSAT WRITING") each have an average of 50 and standard deviation of 10; the range for an "average" component SEI is 40 to 60. Component SEIs are computed only if at least eight students are included.

NORM-REFERENCED MATH 49.4

105-ARCADIA PARK

**AEIS Rating: Met Standard** 

Overall SEI: 52.4



108-BAYLES Overall SEI: 45.6 2013-14 DIVISION 5 **AEIS Rating: Improvement Required STAAR** Grade 3 STAAR READING 35.5 STAAR MATH 41.6 Grade 4 53.2 STAAR READING STAAR WRITING 47.3 STAAR MATH 41.3 Grade 5 54.8 STAAR READING STAAR MATH 37.8 STAAR SCIENCE 47.1 **Core ACP** Grade 3 ACP READING 40.9 ACP SOCIAL STUDIES 46.2 ACP MATH 48.6 52.0 ACP SCIENCE Grade 4 ACP READING 46.0 ACP SOCIAL STUDIES 45.9 ACP MATH 41.6 53.3 ACP SCIENCE Grade 5 ACP READING 43.5 ACP SOCIAL STUDIES 44.0 ACP MATH 44.5 51.9 ACP SCIENCE Other Grade 1 NORM-REFERENCED READING 34.0 NORM-REFERENCED MATH 36.7


NOTES: "Overall SEI" has an average of 50 and standard deviation of 5; the range for an "average" overall SEI is 45 to 55. Component SEIs (e.g. "Grade 5 STAAR READING" or "PSAT WRITING") each have an average of 50 and standard deviation of 10; the range for an "average" component SEI is 40 to 60. Component SEIs are computed only if at least eight students are included.

NORM-REFERENCED MATH 45.2

74.6 NORM-REFERENCED READING


Grade 2

109–W.A. BLAIR Overall SEI: 48.1



Overall SEI: 42.6


110-ANNIE WEBB BLANTON



112-JAMES BOWIE

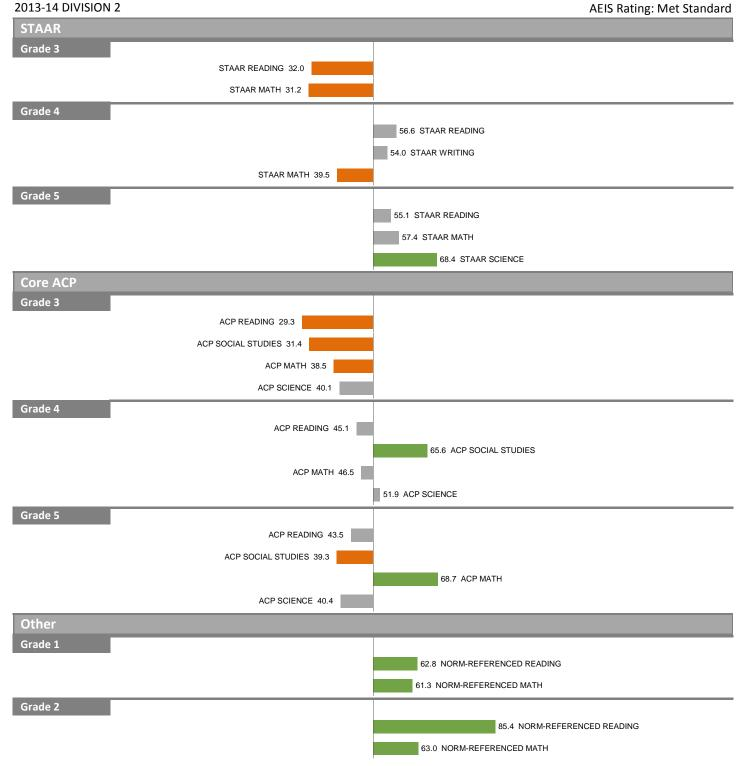
Overall SEI: 48.9






114-JOHN NEELY BRYAN

Overall SEI: 53.3



**115–HARRELL BUDD**2013-14 DIVISION 2


AEIS Rating: Improvement Required



116-DAVID G. BURNET


Overall SEI: 53.9





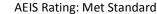
117-RUFUS C. BURLESON


Overall SEI: 51.9



118-W.W. BUSHMAN

Overall SEI: 49.4







119-WILLIAM L. CABELL

Overall SEI: 49.3

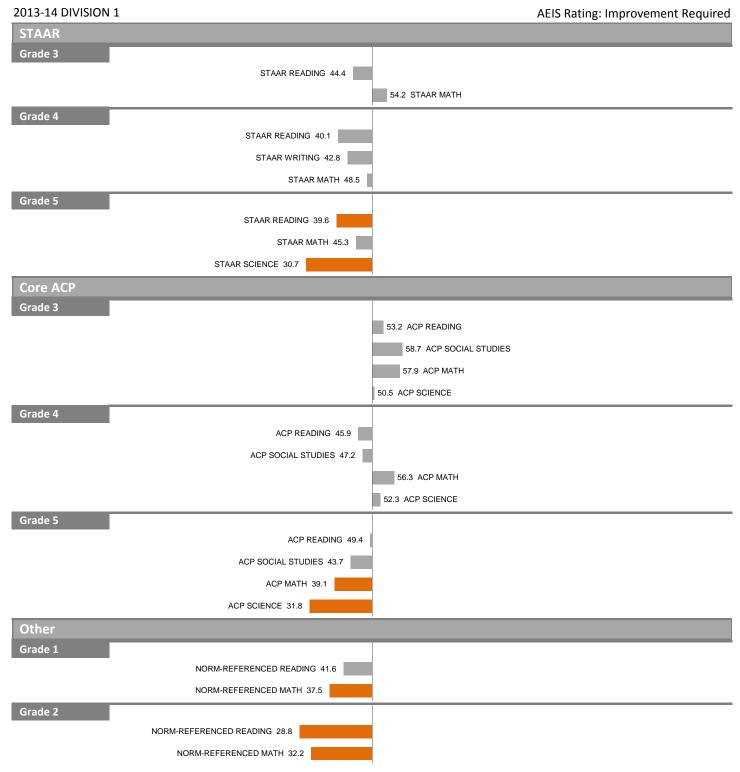





120–F.P. CAILLET Overall SEI: 48.5




121–JOHN W. CARPENTER Overall SEI: 41.8



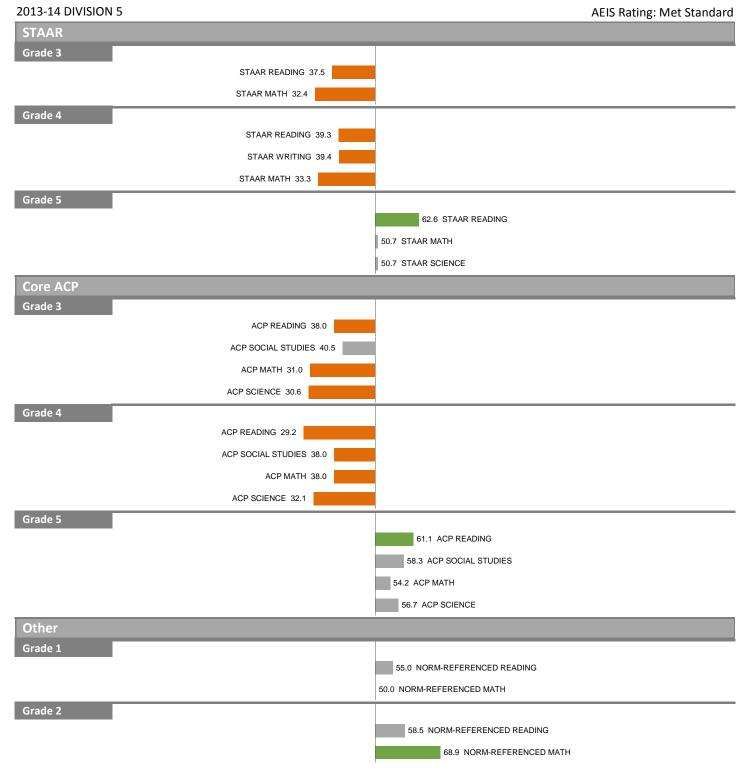
122-C.F. CARR Overall SEI: 47.3




124–GEORGE W. CARVER Overall SEI: 39.4



125–CASA VIEW Overall SEI: 46.8

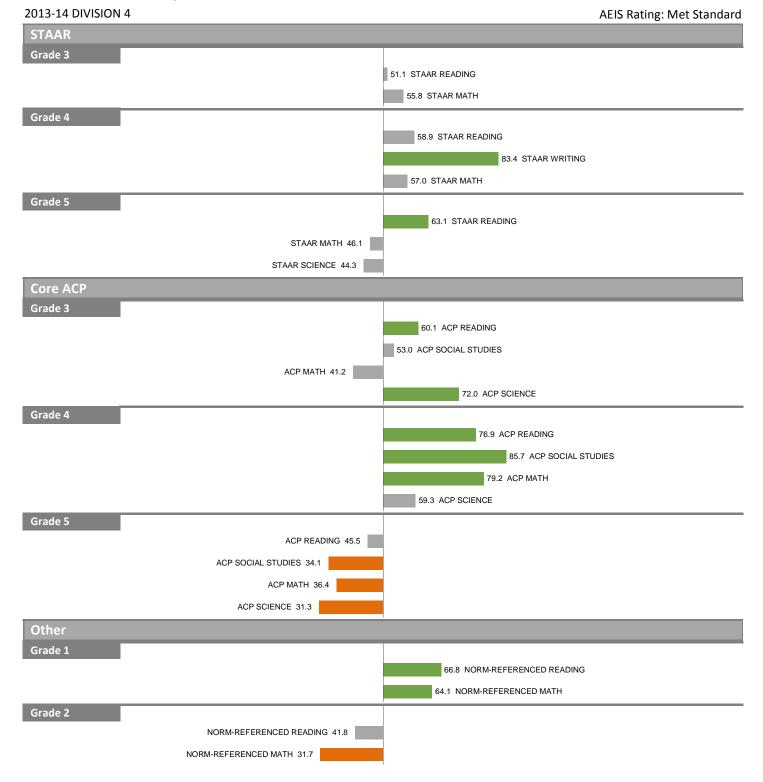


126-CENTRAL Overall SEI: 47.9



128-MARTIN LUTHER KING, JR.

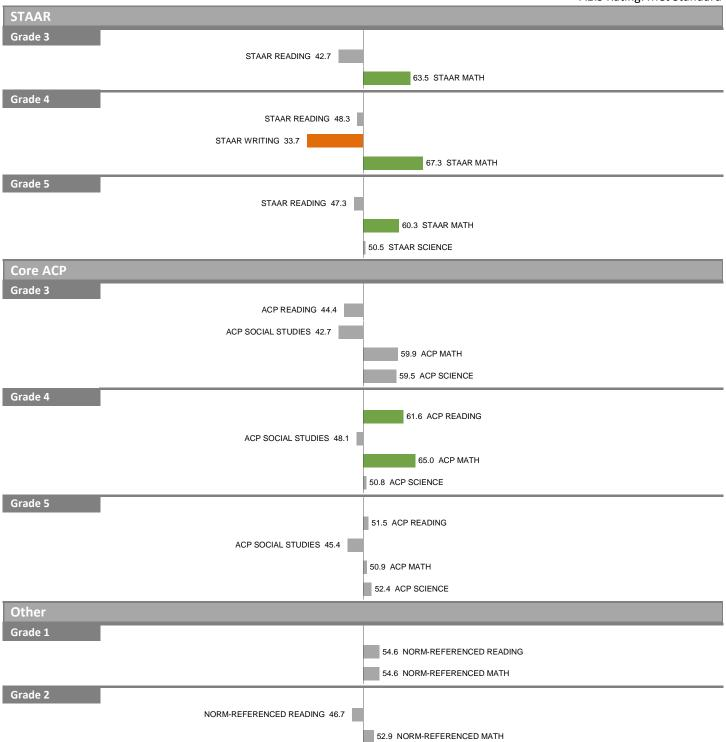
Overall SEI: 55.5



129-S.S. CONNER

Overall SEI: 51.9






130-LEILA P. COWART


Overall SEI: 48.5





131-IGNACIO ZARAGOZA

Overall SEI: 52.3




NOTES: "Overall SEI" has an average of 50 and standard deviation of 5; the range for an "average" overall SEI is 45 to 55. Component SEIs (e.g. "Grade 5 STAAR READING" or "PSAT WRITING") each have an average of 50 and standard deviation of 10; the range for an "average" component SEI is 40 to 60. Component SEIs are computed only if at least eight students are included.

NORM-REFERENCED MATH 44.4

133-BARBARA JORDAN

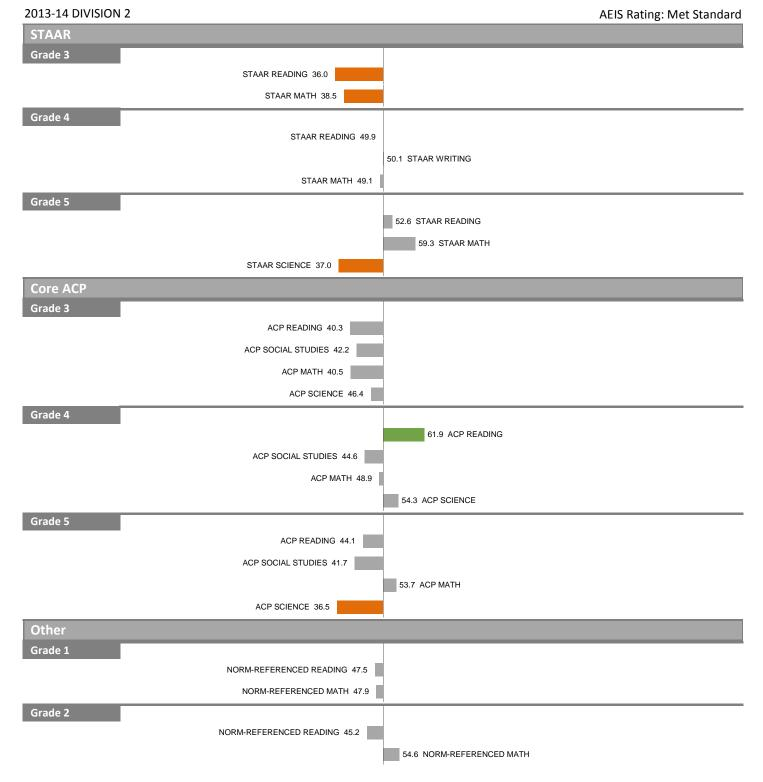
Overall SEI: 45.7





135-EVERETTE LEE DEGOLYER

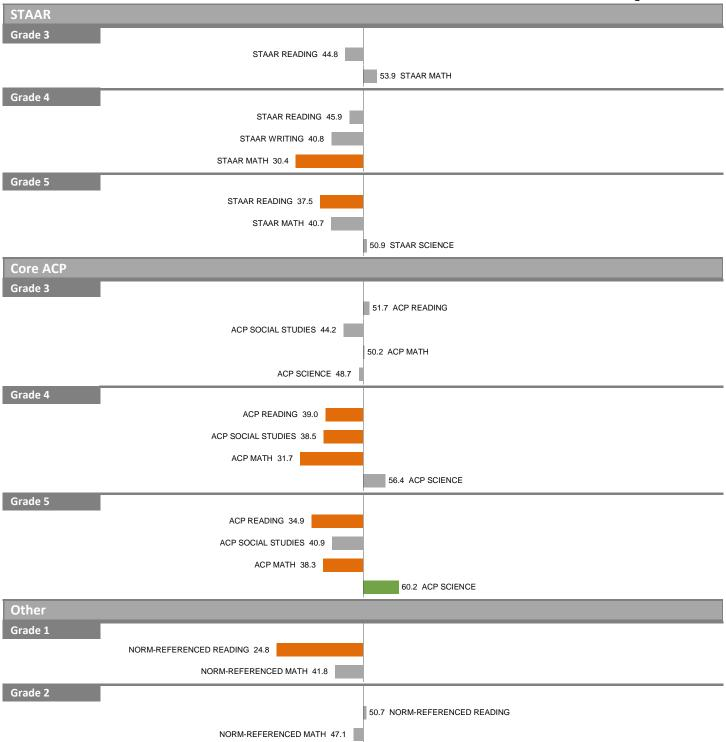
Overall SEI: 46.9



136-L.O. DONALD

Overall SEI: 42.5







137-JULIUS DORSEY

Overall SEI: 54.7






139–PAUL L. DUNBAR Overall SEI: 47.1




140-AMELIA EARHARTOverall SEI: 47.02013-14 DIVISION 3AEIS Rating: Improvement Required




### **141–JILL STONE AT VICKERY MEADOW**

Overall SEI: 56.9




142–J.N. ERVIN Overall SEI: 46.7



144-TOM W. FIELD

Overall SEI: 48.9






145-STEPHEN C. FOSTER

\_\_\_\_\_


Overall SEI: 52.0



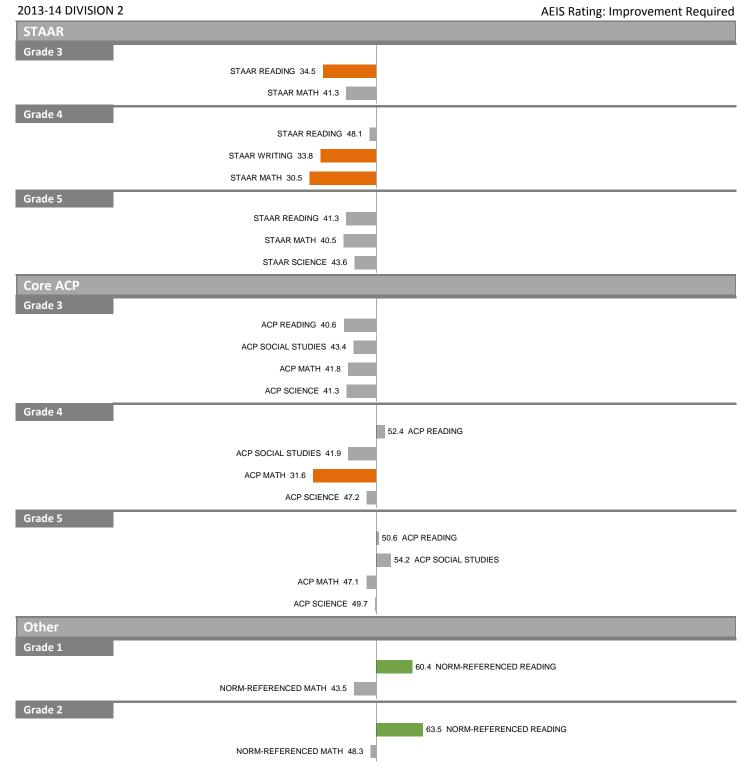
147-CHARLES A. GILL

Overall SEI: 49.3






148-TOM C. GOOCH Overall SEI: 44.0



149-LENORE KIRK HALL


Overall SEI: 49.1






152-MARGARET B. HENDERSON

Overall SEI: 52.6



153-VICTOR H. HEXTER


Overall SEI: 54.3



154-LARRY G. SMITH

Overall SEI: 50.1






155-C.A. TATUM, JR.


Overall SEI: 53.4






156-NATHANIEL HAWTHORNE

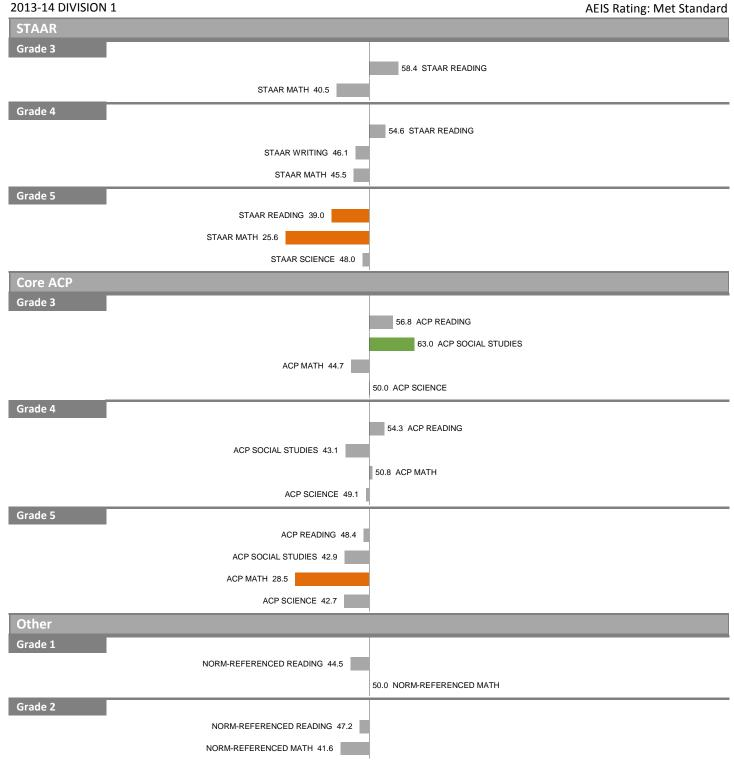
Overall SEI: 52.0



157–JAMES S. HOGG Overall SEI: 46.2




158-LIDA HOOE Overall SEI: 45.3



159-L.L. HOTCHKISS

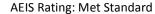
Overall SEI: 47.8






160-SAM HOUSTON

Overall SEI: 49.7






161-JOHN IRELAND


Overall SEI: 46.5






**162-STONEWALL JACKSON** 

Overall SEI: 51.7



**163-ALBERT S. JOHNSTON** 

Overall SEI: 58.5




NOTES: "Overall SEI" has an average of 50 and standard deviation of 5; the range for an "average" overall SEI is 45 to 55. Component SEIs (e.g. "Grade 5 STAAR READING" or "PSAT WRITING") each have an average of 50 and standard deviation of 10; the range for an "average" component SEI is 40 to 60. Component SEIs are computed only if at least eight students are included.


65.3 NORM-REFERENCED MATH

NORM-REFERENCED READING 42.3


164–ANSON JONES Overall SEI: 49.2



166–EDWIN J. KIEST Overall SEI: 50.2




167-KLEBERG Overall SEI: 51.5



168-OBADIAH KNIGHT


Overall SEI: 50.4





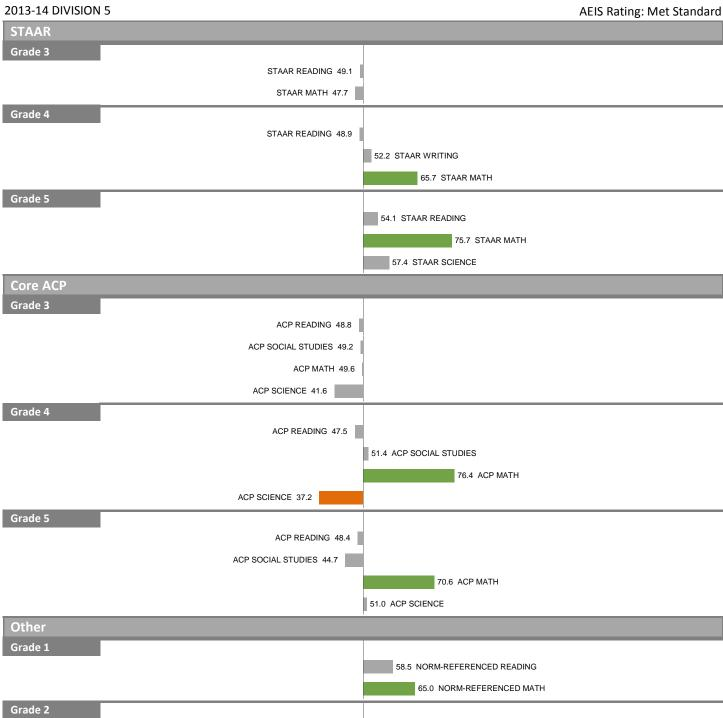
**169-ARTHUR KRAMER** 

Overall SEI: 55.7



170-RICHARD LAGOW

Overall SEI: 56.9

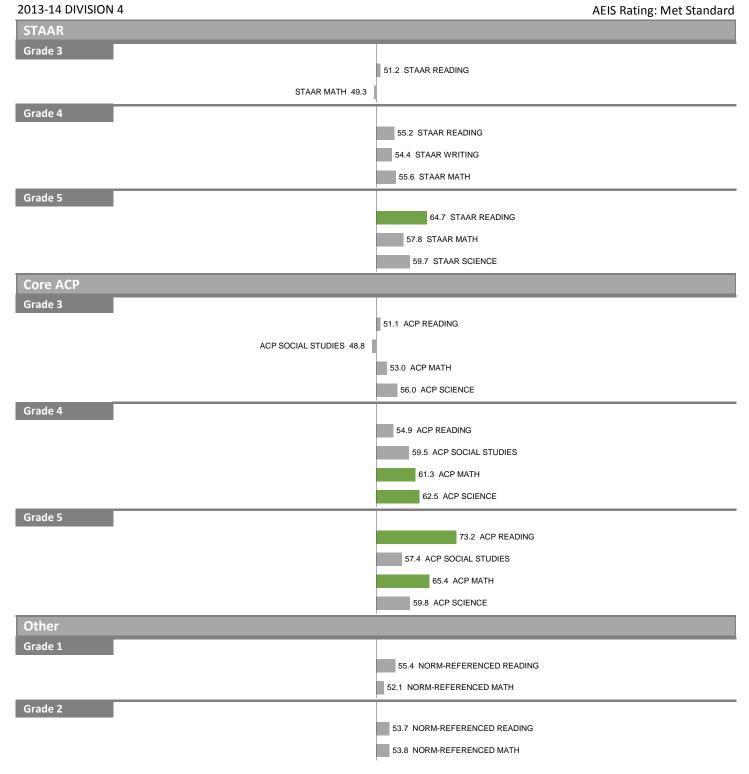


NOTES: "Overall SEI" has an average of 50 and standard deviation of 5; the range for an "average" overall SEI is 45 to 55. Component SEIs (e.g. "Grade 5 STAAR READING" or "PSAT WRITING") each have an average of 50 and standard deviation of 10; the range for an "average" component SEI is 40 to 60. Component SEIs are computed only if at least eight students are included.

70.3 NORM-REFERENCED READING


55.0 NORM-REFERENCED MATH

171-LAKEWOOD Overall SEI: 55.9



172-JIMMIE TYLER BRASHEAR


Overall SEI: 59.5



**173-SIDNEY LANIER** 

Overall SEI: 50.2






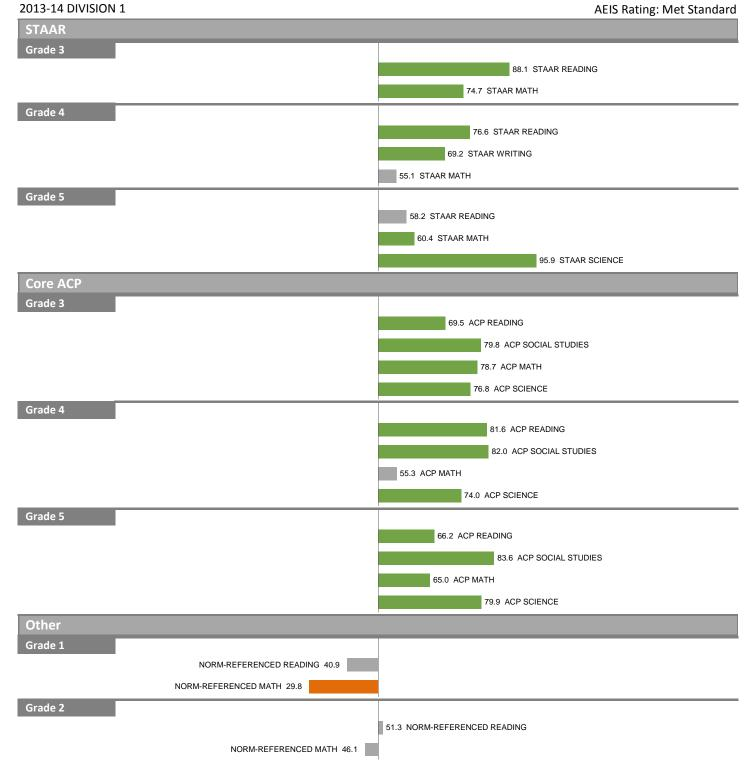
174-ROBERT E. LEE

Overall SEI: 47.8






175-UMPHREY LEE Overall SEI: 64.8



176-JACK LOWE, SR.

Overall SEI: 39.9

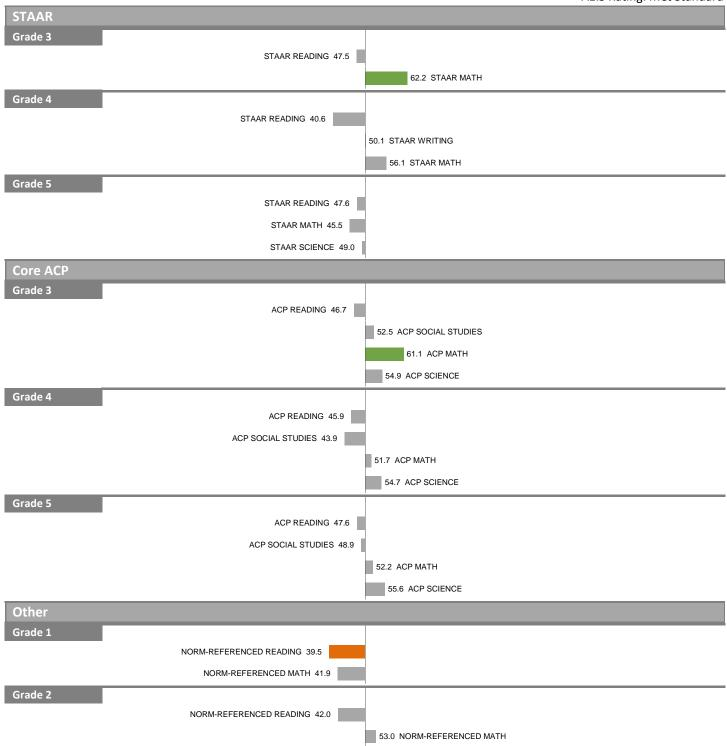




177-WILLIAM LIPSCOMB


Overall SEI: 48.4






178-H.I. HOLLAND at LISBON

Overall SEI: 45.3



180-B.H. MACON

Overall SEI: 53.1




NOTES: "Overall SEI" has an average of 50 and standard deviation of 5; the range for an "average" overall SEI is 45 to 55. Component SEIs (e.g. "Grade 5 STAAR READING" or "PSAT WRITING") each have an average of 50 and standard deviation of 10; the range for an "average" component SEI is 40 to 60. Component SEIs are computed only if at least eight students are included.

73.2 NORM-REFERENCED MATH

181-MAPLE LAWN

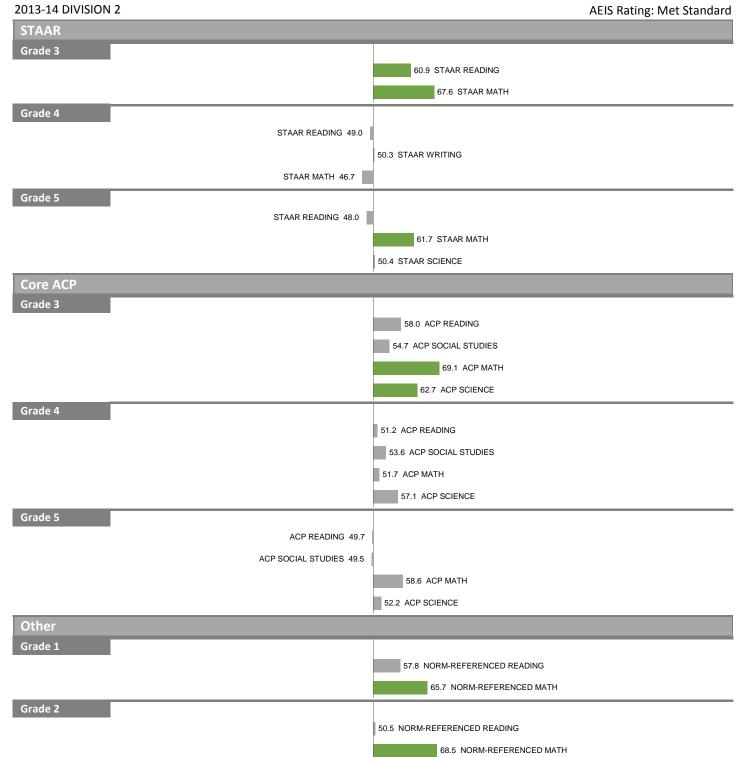
Overall SEI: 50.0





**182-HERBERT MARCUS** 

Overall SEI: 56.2



183-THOMAS L. MARSALIS

Overall SEI: 49.3



NOTES: "Overall SEI" has an average of 50 and standard deviation of 5; the range for an "average" overall SEI is 45 to 55. Component SEIs (e.g. "Grade 5 STAAR READING" or "PSAT WRITING") each have an average of 50 and standard deviation of 10; the range for an "average" component SEI is 40 to 60. Component SEIs are computed only if at least eight students are included.

63.2 NORM-REFERENCED READING
64.9 NORM-REFERENCED MATH

184-BEN MILAM

Overall SEI: 50.3






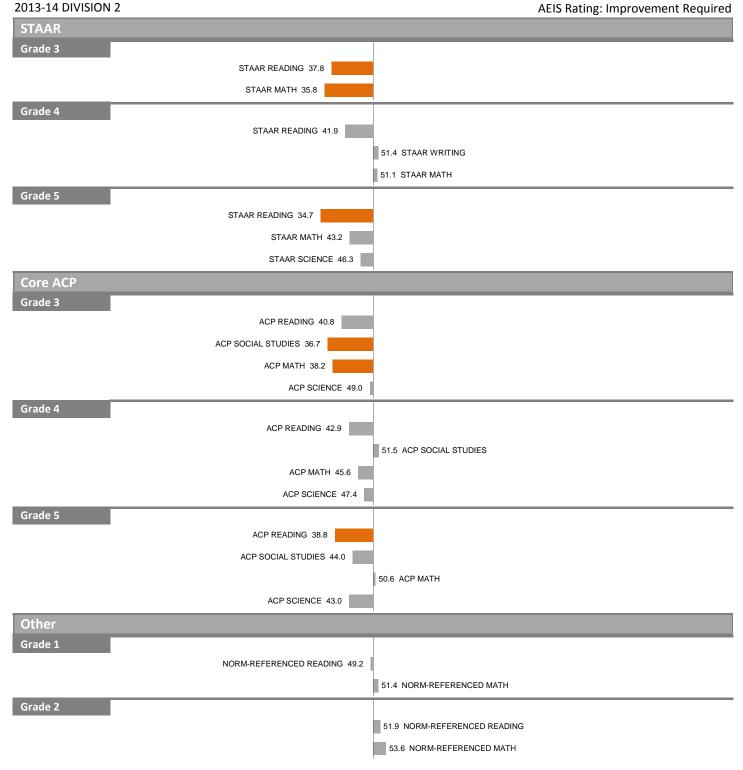
185-WILLIAM B. MILLER

Overall SEI: 46.6





186–ROGER Q. MILLS Overall SEI: 45.1



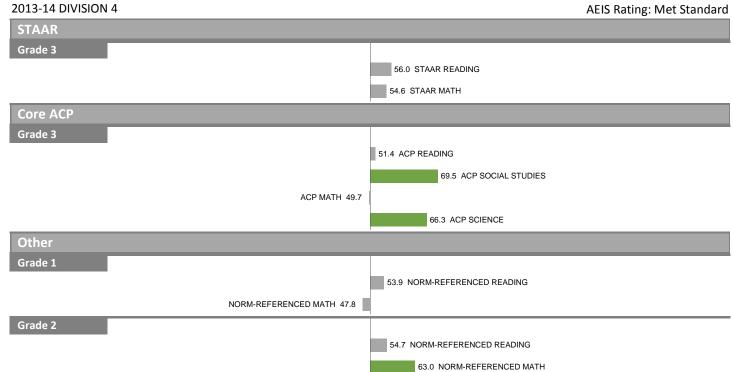
Overall SEI: 43.7

**187-NANCY MOSELEY** 


2013-14 DIVISION 5 **AEIS Rating: Improvement Required STAAR** Grade 3 STAAR READING 48.3 STAAR MATH 48.5 Grade 4 STAAR READING 39.2 STAAR WRITING 48.3 STAAR MATH 39.2 Grade 5 STAAR READING 43.4 STAAR MATH 45.5 50.3 STAAR SCIENCE **Core ACP** Grade 3 60.9 ACP READING 57.2 ACP SOCIAL STUDIES 53.9 ACP MATH ACP SCIENCE 43.1 Grade 4 ACP READING 46.9 ACP SOCIAL STUDIES 42.5 ACP MATH 33.9 ACP SCIENCE 32.4 Grade 5 ACP READING 41.8 ACP SOCIAL STUDIES 46.7 ACP MATH 46.2 50.4 ACP SCIENCE Other Grade 1 NORM-REFERENCED READING 33.6 NORM-REFERENCED MATH 39.7 Grade 2 NORM-REFERENCED READING 49.2 NORM-REFERENCED MATH 36.5

**188-MOUNT AUBURN** 

Overall SEI: 55.6




189-CLARA OLIVER Overall SEI: 48.6



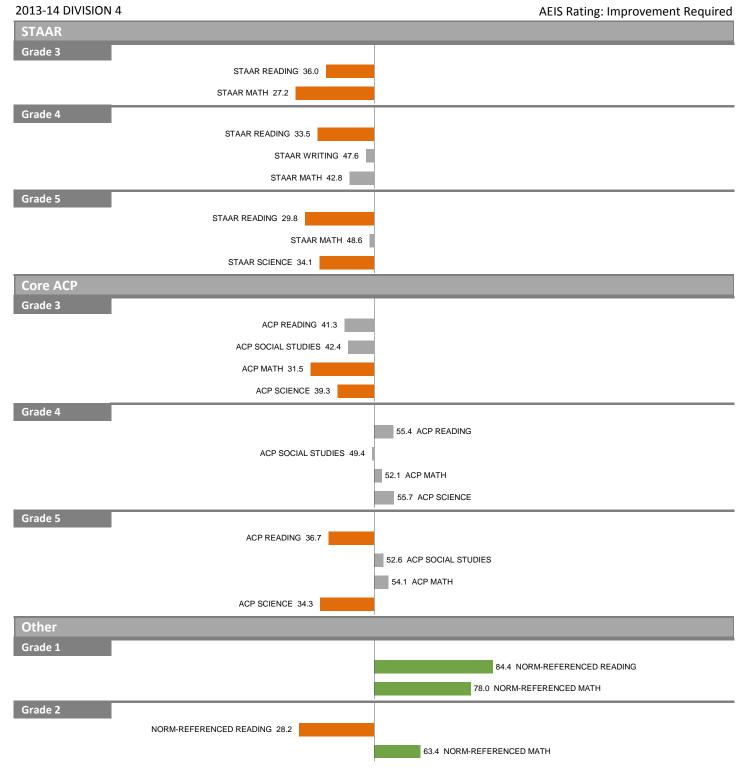
190-GEORGE PEABODY

Overall SEI: 53.6






191–ELISHA M. PEASE Overall SEI: 45.7



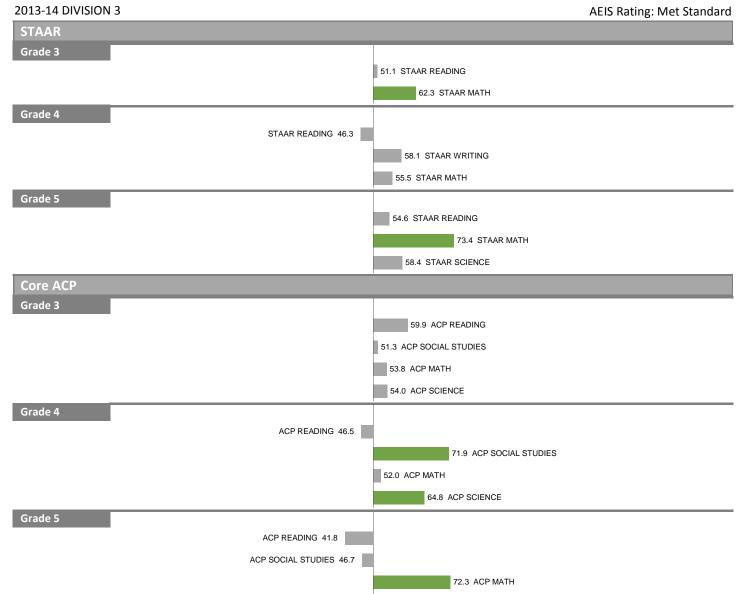
192-JOHN F. PEELER

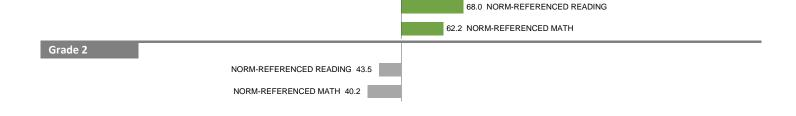
Overall SEI: 52.7



193-JOHN J. PERSHING

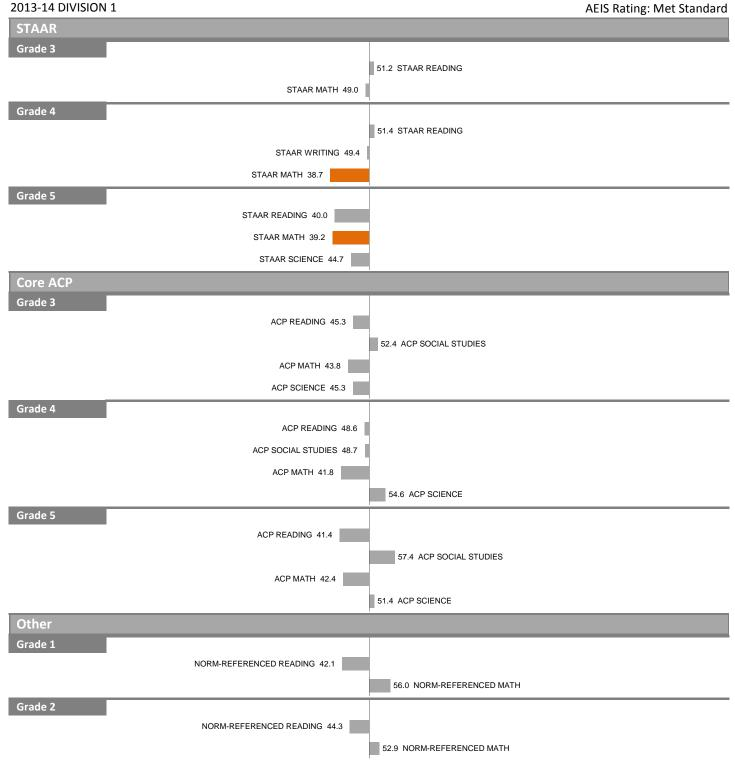
Other Grade 1 Overall SEI: 56.1





56.9 ACP SCIENCE


194–K.B. POLK
Overall SEI: 46.6



195-PRESTON HOLLOW

Overall SEI: 55.4

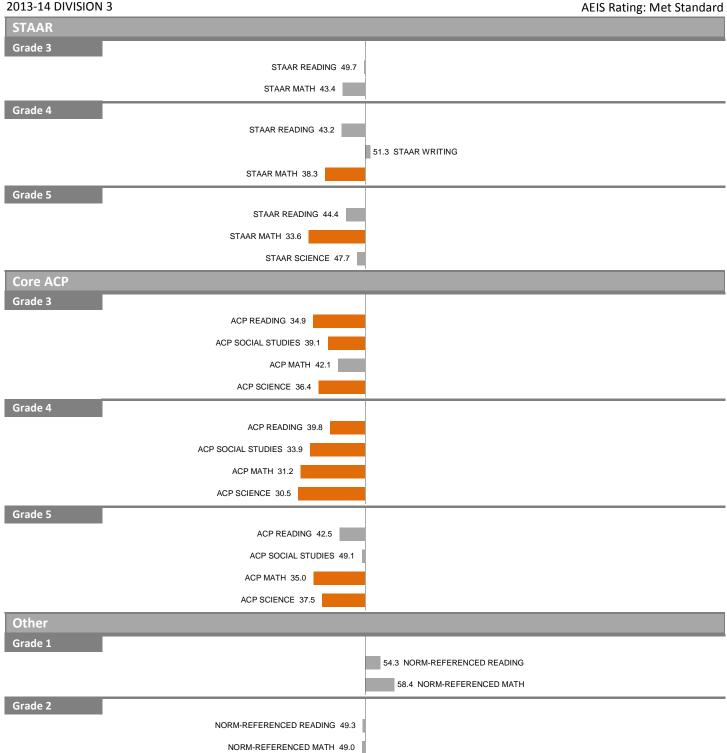




196–J.W. RAY


2013-14 DIVISION 3

AEIS Rating: Met Standard



197-JOHN H. REAGAN

Overall SEI: 50.0




NOTES: "Overall SEI" has an average of 50 and standard deviation of 5; the range for an "average" overall SEI is 45 to 55. Component SEIs (e.g. "Grade 5 STAAR READING" or "PSAT WRITING") each have an average of 50 and standard deviation of 10; the range for an "average" component SEI is 40 to 60. Component SEIs are computed only if at least eight students are included.


57.0 NORM-REFERENCED MATH

198-MARTHA TURNER REILLY

Overall SEI: 51.8



199–REINHARDT Overall SEI: 54.3



200-JOSEPH J. RHOADS

Overall SEI: 54.5

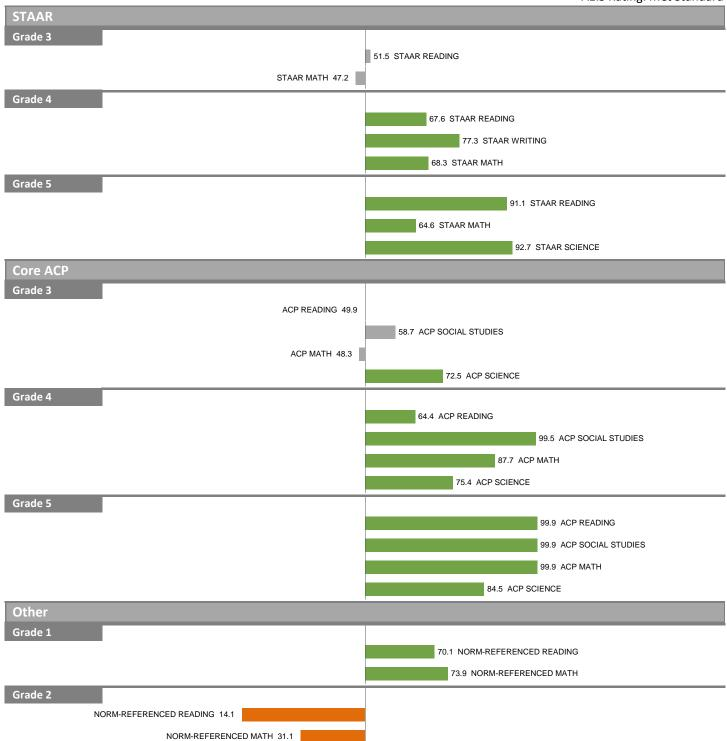




**201-CHARLES RICE** 

Overall SEI: 65.8



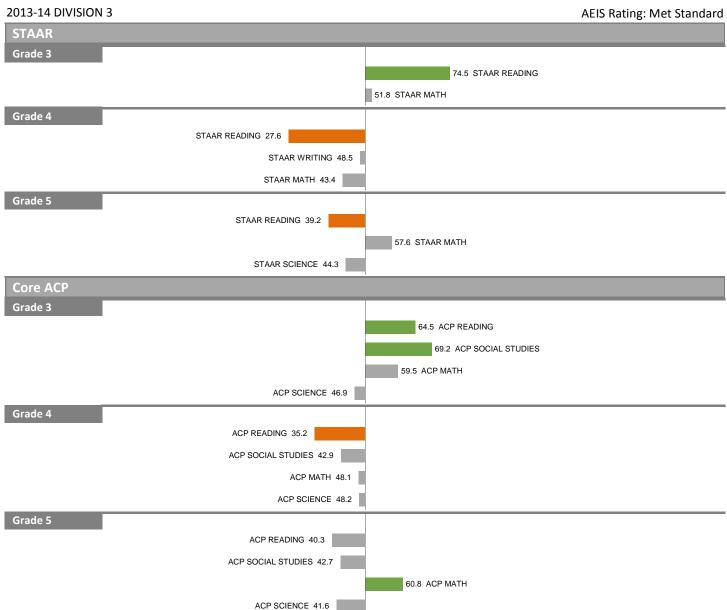


203-DAN D. ROGERS

Other Grade 1

Grade 2

Overall SEI: 49.6



NOTES: "Overall SEI" has an average of 50 and standard deviation of 5; the range for an "average" overall SEI is 45 to 55. Component SEIs (e.g. "Grade 5 STAAR READING" or "PSAT WRITING") each have an average of 50 and standard deviation of 10; the range for an "average" component SEI is 40 to 60. Component SEIs are computed only if at least eight students are included.

NORM-REFERENCED READING 46.5


58.1 NORM-REFERENCED READING

54.5 NORM-REFERENCED MATH

50.8 NORM-REFERENCED MATH

288, 204, AND 359-ROSEMONT

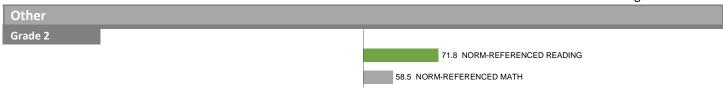
Overall SEI: 56.5



288, 204, AND 359-ROSEMONT

Overall SEI: 56.5


2013-14 DIVISION 1 AEIS Rating: Met Standard



205-CLINTON P. RUSSELL

Overall SEI: 45.7






206-ALEX SANGER

Overall SEI: 54.4






207-SAN JACINTO


Overall SEI: 44.3





#### **208-SEAGOVILLE ELEMENTARY**


Overall SEI: 47.5



**209-ASCHER SILBERSTEIN** 


Overall SEI: 48.2






210-LESLIE A. STEMMONS

Overall SEI: 50.2




211–STEVENS PARK Overall SEI: 50.7



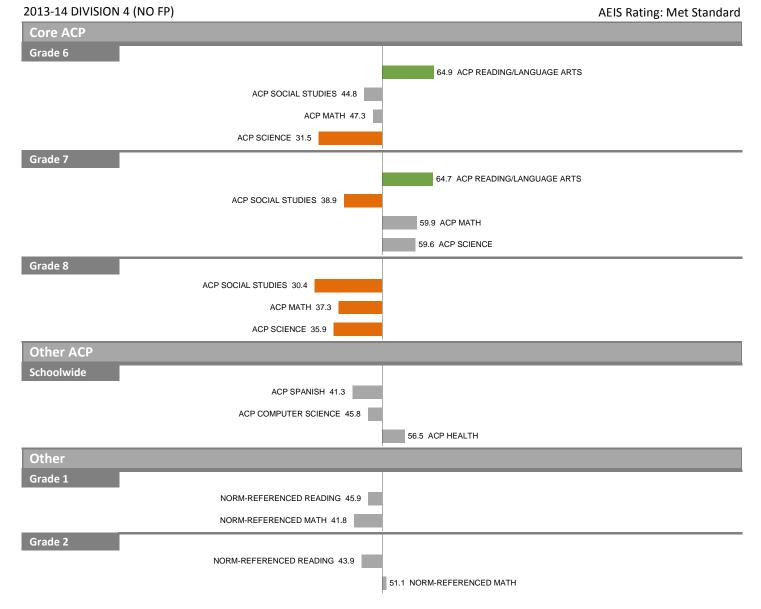
#### 66 AND 212-HARRY STONE MONTESSORI

Overall SEI: 50.3 (66), 47.1 (212)




#### 66 AND 212-HARRY STONE MONTESSORI

Overall SEI: 50.3 (66), 47.1 (212)



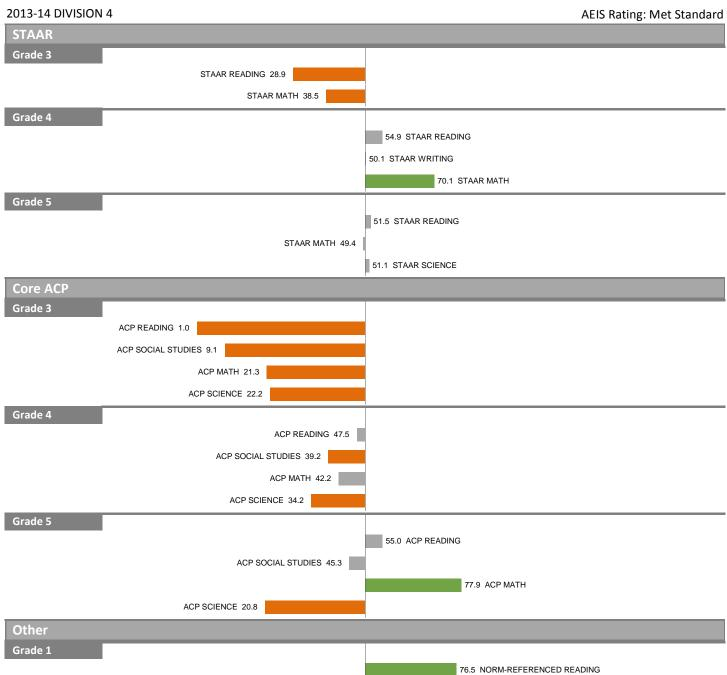
213–T.G. TERRY Overall SEI: 54.6



215-ROBERT L. THORNTON

Grade 2

Overall SEI: 47.5




NOTES: "Overall SEI" has an average of 50 and standard deviation of 5; the range for an "average" overall SEI is 45 to 55. Component SEIs (e.g. "Grade 5 STAAR READING" or "PSAT WRITING") each have an average of 50 and standard deviation of 10; the range for an "average" component SEI is 40 to 60. Component SEIs are computed only if at least eight students are included.

NORM-REFERENCED READING 39.7

NORM-REFERENCED MATH 42.5

58.6 NORM-REFERENCED MATH

216-EDWARD TITCHE Overall SEI: 44.8 2013-14 DIVISION 2 **AEIS Rating: Improvement Required STAAR** Grade 3 58.7 STAAR READING 55.5 STAAR MATH Grade 4 STAAR READING 44.9 STAAR WRITING 34.1 STAAR MATH 42.5 Grade 5 STAAR READING 44.2 STAAR MATH 40.5 STAAR SCIENCE 37.8 **Core ACP** Grade 3 61.1 ACP READING

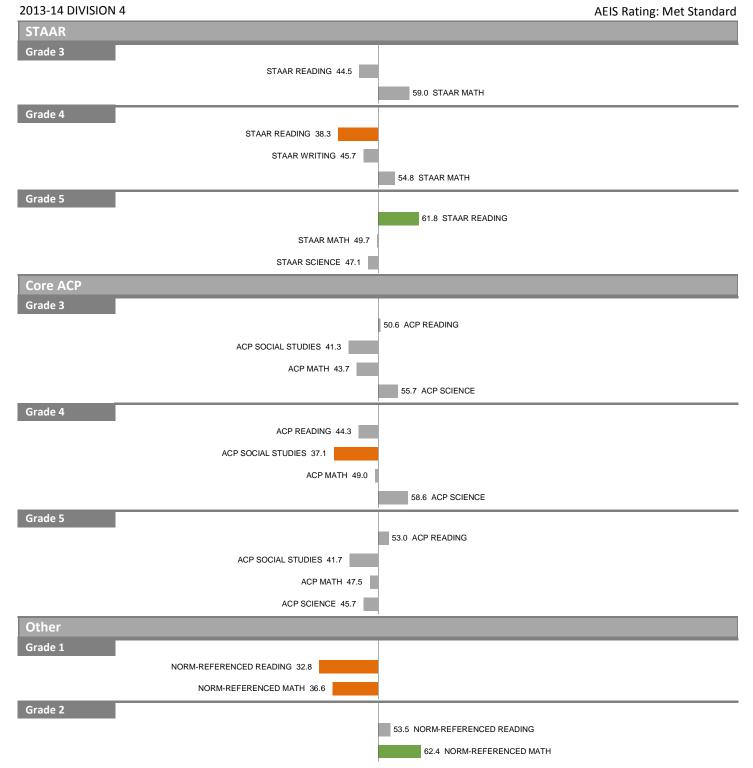


NOTES: "Overall SEI" has an average of 50 and standard deviation of 5; the range for an "average" overall SEI is 45 to 55. Component SEIs (e.g. "Grade 5 STAAR READING" or "PSAT WRITING") each have an average of 50 and standard deviation of 10; the range for an "average" component SEI is 40 to 60. Component SEIs are

computed only if at least eight students are included.


218-GEORGE W. TRUETT

Overall SEI: 48.3




219-ADELLE TURNER

Overall SEI: 52.3



220-MARK TWAIN

Overall SEI: 50.7

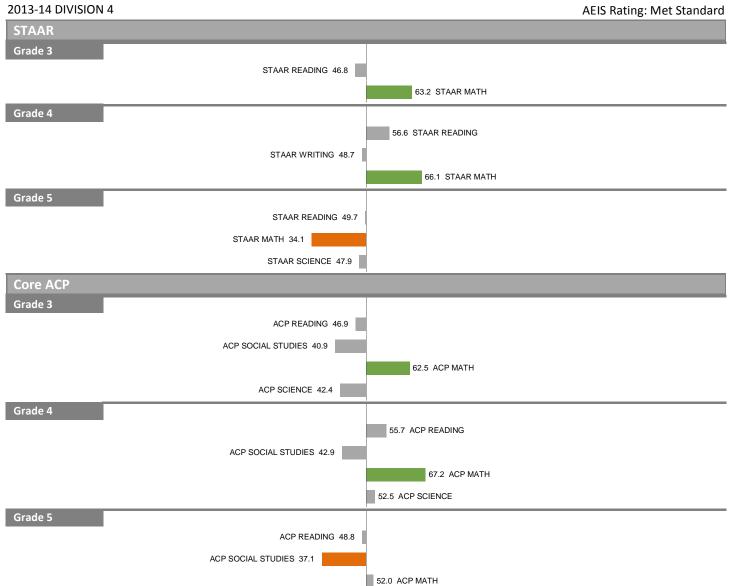



NOTES: "Overall SEI" has an average of 50 and standard deviation of 5; the range for an "average" overall SEI is 45 to 55. Component SEIs (e.g. "Grade 5 STAAR READING" or "PSAT WRITING") each have an average of 50 and standard deviation of 10; the range for an "average" component SEI is 40 to 60. Component SEIs are computed only if at least eight students are included.

54.7 NORM-REFERENCED MATH

222-URBAN PARK

Overall SEI: 50.8






ACP SCIENCE 41.4

224-WALNUT HILL

Overall SEI: 52.5







225-DANIEL WEBSTER

Overall SEI: 48.4






226-MARTIN WEISS Overall SEI: 55.1




228-SUDIE L. WILLIAMS

Overall SEI: 52.8




229-WINNETKA Overall SEI: 50.2




230-HARRY WITHERS

Overall SEI: 55.9



232-EDNA ROWE




NOTES: "Overall SEI" has an average of 50 and standard deviation of 5; the range for an "average" overall SEI is 45 to 55. Component SEIs (e.g. "Grade 5 STAAR READING" or "PSAT WRITING") each have an average of 50 and standard deviation of 10; the range for an "average" component SEI is 40 to 60. Component SEIs are computed only if at least eight students are included.

54.8 NORM-REFERENCED MATH

NORM-REFERENCED READING 48.5

233-NATHAN ADAMS


Overall SEI: 51.2



234-HENRY B. GONZALEZ

Overall SEI: 48.5







235-BIRDIE ALEXANDER

Overall SEI: 54.1






236-NANCY JANE COCHRAN Overall SEI: 47.8



237-JOHN W. RUNYON

Overall SEI: 53.1





239-ARTURO SALAZAR

Overall SEI: 47.1






240-FRANK GUZICK


Overall SEI: 50.5






#### 244-SEAGOVILLE NORTH ELEMENTARY

Overall SEI: 42.8




247-ADELFA BOTELLO CALLEJO

Overall SEI: 49.7




250-WHITNEY M. YOUNG Overall SEI: 43.1



260-LORENZO DEZAVALA

Overall SEI: 47.8




263-J.P. STARKS

\_\_\_\_\_

Overall SEI: 51.7






264-RONALD E. MCNAIR

Overall SEI: 50.4






**265-ELADIO MARTINEZ** 


Overall SEI: 53.4





**266-FREDERICK DOUGLASS** 

Overall SEI: 44.1



NOTES: "Overall SEI" has an average of 50 and standard deviation of 5; the range for an "average" overall SEI is 45 to 55. Component SEIs (e.g. "Grade 5 STAAR READING" or "PSAT WRITING") each have an average of 50 and standard deviation of 10; the range for an "average" component SEI is 40 to 60. Component SEIs are computed only if at least eight students are included.


NORM-REFERENCED READING 40.6

NORM-REFERENCED MATH 25.6

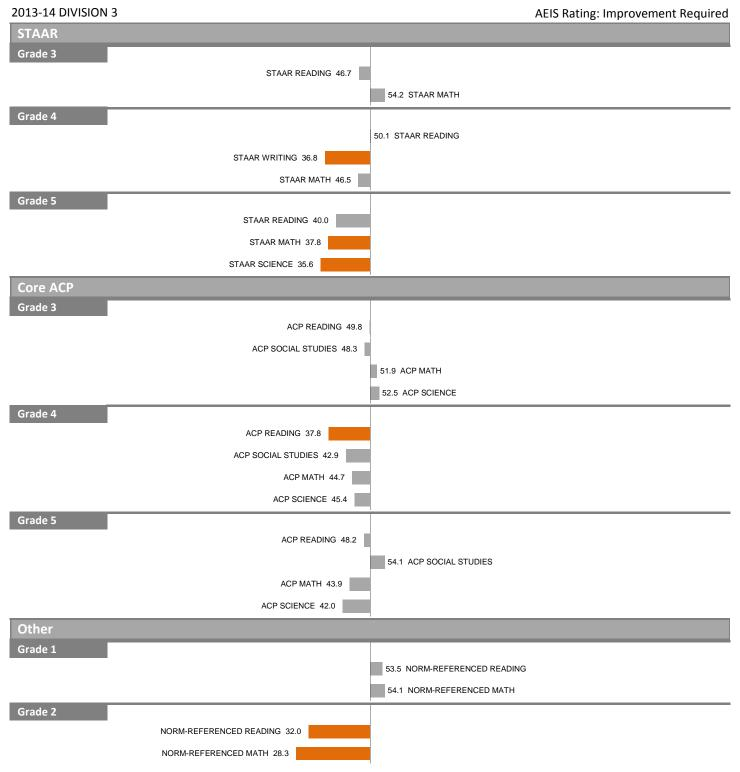
268-JOHN F. KENNEDY

Overall SEI: 44.6






269-ONESIMO HERNANDEZ Overall SEI: 43.4



270-EDUARDO MATA


Overall SEI: 48.9






271-JULIAN T. SALDIVAR


Overall SEI: 52.8



272–MARIA MORENO Overall SEI: 46.2




273–PLEASANT GROVE Overall SEI: 46.5

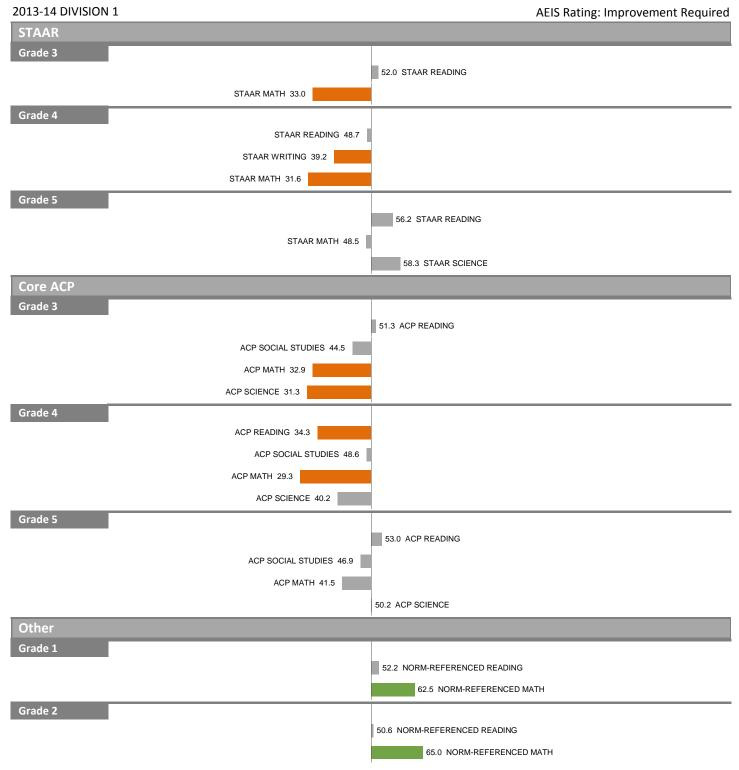


#### **274-MARY MCLEOD BETHUNE**

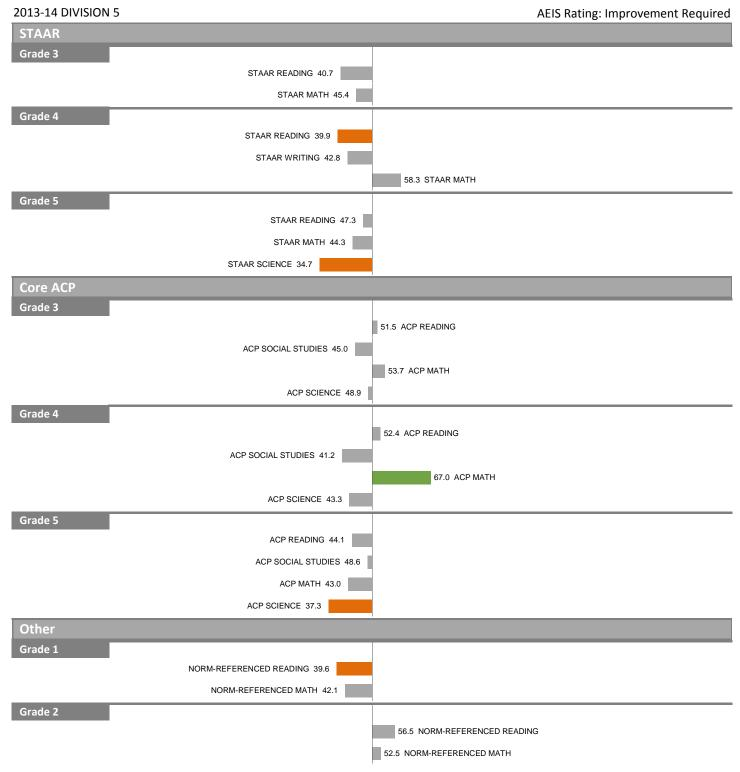
Overall SEI: 48.9



275-LOUISE WOLFF KAHN Overall SEI: 48.0




276–GILBERT CUELLAR, SR. Overall SEI: 45.6



**277-THOMAS TOLBERT** 

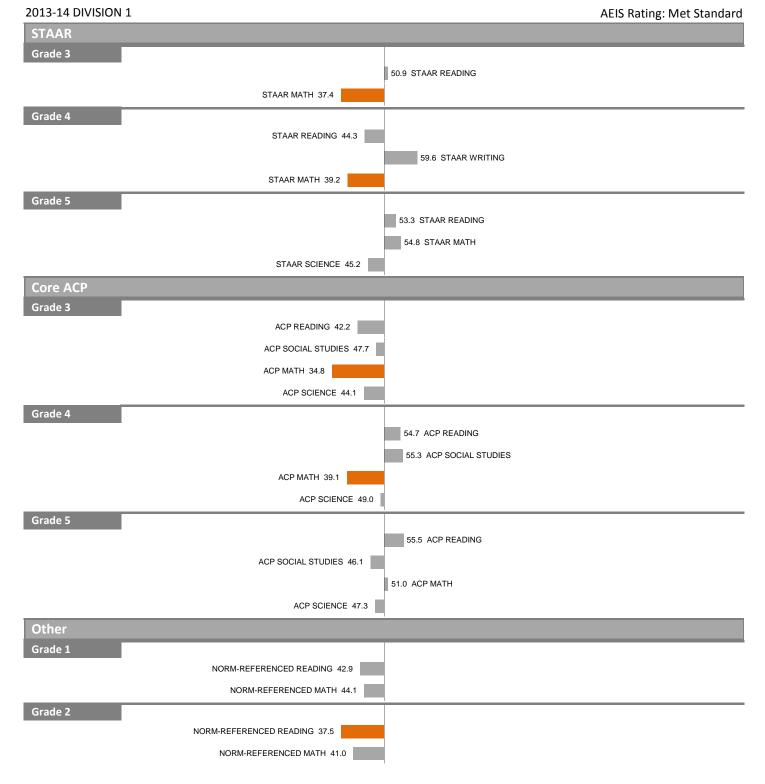
Overall SEI: 48.4





#### 278-LEONIDES GONZALEZ CIGARROA


Overall SEI: 45.9



279-JERRY R. JUNKINS

Overall SEI: 49.7





280-ANNE FRANK

Grade 2

Overall SEI: 56.2



NOTES: "Overall SEI" has an average of 50 and standard deviation of 5; the range for an "average" overall SEI is 45 to 55. Component SEIs (e.g. "Grade 5 STAAR READING" or "PSAT WRITING") each have an average of 50 and standard deviation of 10; the range for an "average" component SEI is 40 to 60. Component SEIs are computed only if at least eight students are included.

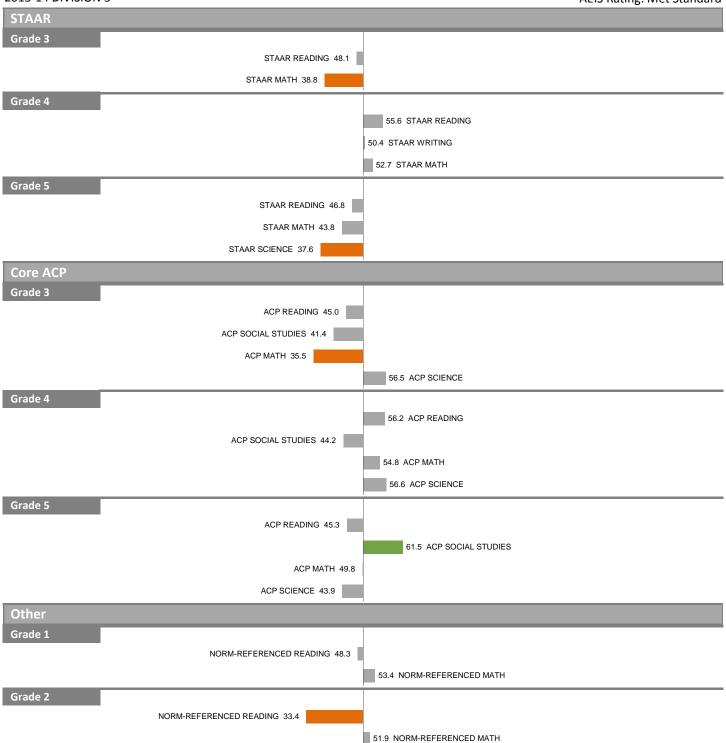
NORM-REFERENCED READING 41.3

NORM-REFERENCED MATH 44.6

281-CESAR CHAVEZ


Overall SEI: 47.0






#### 283-ESPERANZA "HOPE" MEDRANO

Overall SEI: 41.7




284-HIGHLAND MEADOWS Overall SEI: 44.8




286-LEE A. MCSHAN, JR.

Overall SEI: 53.9



#### 287-CELESTINO MAURICIO SOTO


Overall SEI: 53.0



289-FELIX G. BOTELLO


Overall SEI: 45.8






#### **301-WILMER-HUTCHINS ELEMENTARY**

Overall SEI: 51.2



304-GEORGE H.W. BUSH

Overall SEI: 56.2



NOTES: "Overall SEI" has an average of 50 and standard deviation of 5; the range for an "average" overall SEI is 45 to 55. Component SEIs (e.g. "Grade 5 STAAR READING" or "PSAT WRITING") each have an average of 50 and standard deviation of 10; the range for an "average" component SEI is 40 to 60. Component SEIs are computed only if at least eight students are included.

63.3 NORM-REFERENCED MATH

**305-EBBY HALLIDAY** 

Overall SEI: 47.5



